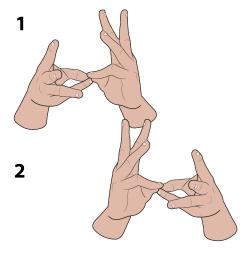
Weather we wanted the second s



More Lesson Worksheets <u>here</u>.





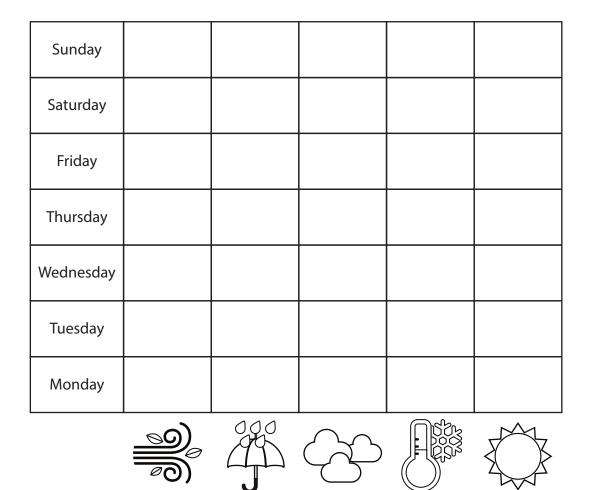
Get more ASL free with membership here.




© SignBabySign®LLC All rights reserved. ASLTeachingResources.com

Name

My Weekly Weather





There were ______ sunny days.There were ______ cloudy days.There were ______ snowy days.There were ______ rainy days.There were ______ windy days.

© SignBabySign®LLC All rights reserved. ASLTeachingResources.com

© SignBabySign®LLC All rights reserved. ASLTeachingResources.com

My	Monthly Weather

Name








1			
2			
3			
4			
5			
6			
7			
8			
9			
10			
11			
12			
13			
14			
15			
16			
17			
18			
19			
20			

Month



There were	sunny days.
There were	cloudy days.
There were	snowy days.
There were	rainy days.
There were	windy days.

Name	Date	
Copy and finish the	sentence below. (Teachers, add a word bank on the board for ideas.)	
	This week's weather was mostly, I enjoyed	
		How to sign Weather
		2
		G E
		W-hands twist alternately.
	Draw and color your Weather picture.	🕥 Check your grammar.
		\bigcirc Capitalize
		◯ lower⊄Ase
		Speling SP
		\bigcirc period \odot

Name	Date	
Copy and finish the	sentence below. (Teachers, add a word bank on the board for ideas.)	
	This month's weather was mostly, I enjoyed	
		How to sign Weather
		1 2 2
		W-hands twist alternately.
	Draw and color your Weather picture.	Check your grammar.
		⊂ Capitalize ≡
		(speling) 5P
		\bigcirc period \odot

Click on Images





Weather

Cards

6

Rain

2 Ver

SL 强

Sun



Check out these!



https://bit.ly/MoreASL



Get UNLIMITED ASL Resources Now!



Let us make your worksheets! Pick a plan and start accessing ASL Resources

About the Author

Cynthia Long is a Nationally Certified Interpreter and the founder of Sign Baby Sign LLC. She has extensive experience homeschooling and interpreting in the classroom for primary, secondary, and post-secondary levels and she is dedicated to providing ASL teaching resources to schools and families across the U.S. All of the ASL resources on <u>ASLTeachingResources.com</u> are developed from years of experience in educational systems as a Nationally Certified ASL Interpreter.



By downloading, you agree to the terms of use:

You may

- For personal use
- For your classroom and/or students (ONLY)
- Purchase multiple licenses to share with colleagues
- Become a member to get more ASL resources

You may not

- Post this item on a personal, classroom or district website
- Copy or modify any part to offer to others for free or paid
- Copy or give to other teachers or colleagues

Feedback

Remember to leave feedback on your purchases to help others know the quality of this product.

Membership saves you money.



bit.ly/SignClub bit.ly/ASLMemberships



Member Benefits:

For Individuals & Schools

- Core-Content Worksheets
- Lesson Plan Books
- Flash Cards & Label Cards
- Wall Charts
- Dice & Other Games
- ASL Word of the Day Podcast
- Sign Club Series

- Online Video Dictionary
- Online ASL Courses
- Professional Development
- DIY Projects
- ASL Gift Shop
- Sight Words
- And more...Everything is ASL!

Subscribe: Search for "ASL Teaching Resources"

Podcast Facebook YouTube

<u>Instagram</u>

Learn ASL Pinterest

TikTok **ASL Books**

Sign Club

CLICK - PRINT - Teach

See our Amazon books! https://amzn.to/3Gv2wgg

amazon

A note from the founder: Our ASL Resources promote a successful learning



experience that is both educational and fun. Whether you're using it for differentiation, extension activities or just for fun, become a member today and start saving hours of prep time. We have everything you need!

Happy Signing! Cynthia F. Long, Founder SignBabySign, LLC ASLTeachingResources.com

