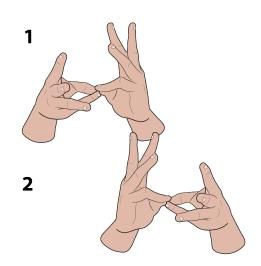
# Weather Lesson Plan



More Lesson Worksheets <u>here</u>.





Get more ASL free with membership here.



Level: PreK, K

Category: Weather Book

**Topics:** Weather, Science, Snow

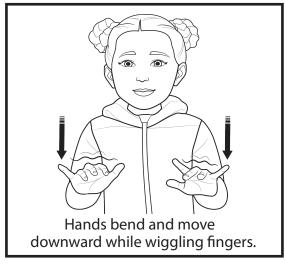
**Materials:** Cotton balls, glue, construction paper, photo, bowl, blindfold, popsicle sticks, glitter, string

Use a cotton ball to follow the path. Then color and finish making the snowman. Draw a hat, nose, and eyes.


**Craft:** Color and glue a body on paper. Add the child's photo for the head. Glue cotton balls for a snowy scenery and around the face for an Eskimo coat look.

**Game:** Put cotton balls around the outside of a bowl. While blindfolded, try to scoop the "snow" with a spoon into the bowl. (No touching with hands.)

Idea: Make paper snowflakes or use popsicle sticks and glitter.




## **Example**



#### ASLTeachingResources.com/Dictionary

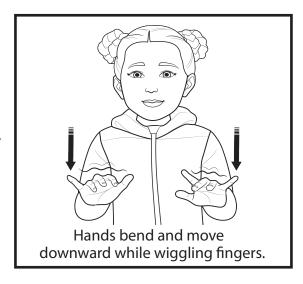




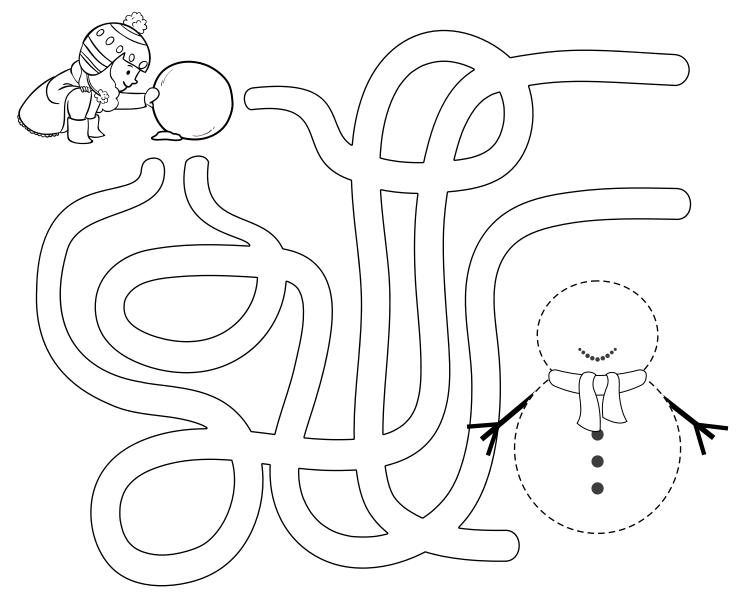
Use a cotton ball to follow the path. Then color and finish making the snowman. Draw a hat, nose, and eyes.

**Craft:** Color and glue a body on paper. Add the child's photo for the head. Glue cotton balls for a snowy scenery and around the face for an Eskimo coat look.

**Game:** Put cotton balls around the outside of a bowl. While blindfolded, try to scoop the "snow" with a spoon into the bowl. (No touching with hands.)



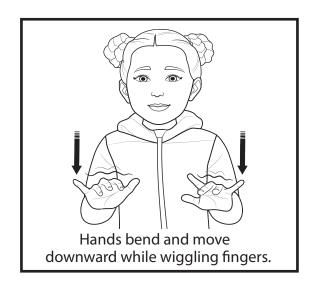
**Idea:** Make paper snowflakes or use popsicle sticks and glitter.

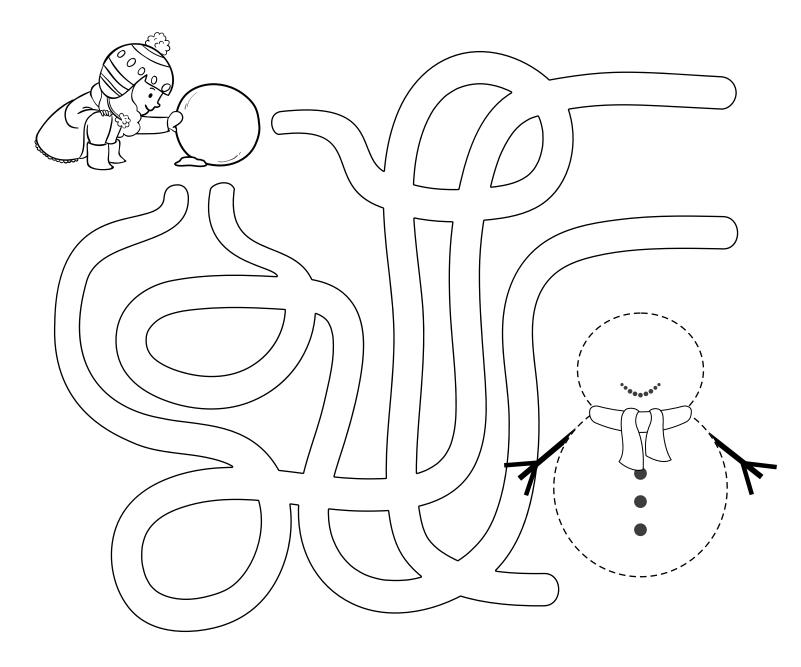


# Caregiver's guide.

Name Date

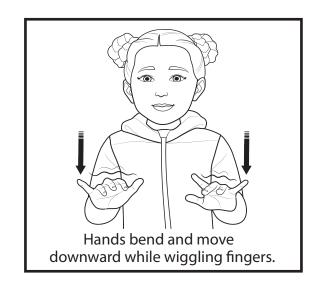
Use a cotton ball to follow the path. Then color and finish making the snowman. Add a hat, nose, and eyes.






Name Date

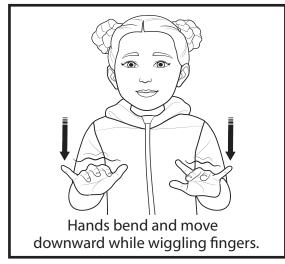
Trace the words and snowflakes.






Name Date

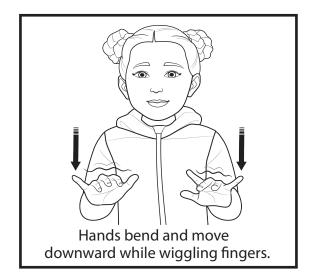
Use different colors to trace the lines.






Name Date

Trace and color.





 Name	Date
Copy and finish the se	entence below. (Teachers, add a word bank on the board for ideas.)
	like snow because
	Draw and color your <b>Snow</b> picture.

# Click on Images









Check out these!






# Get UNLIMITED ASL Resources Now!



# Let us make your worksheets! Pick a plan and start accessing ASL Resources

## **About the Author**

Cynthia Long is a Nationally Certified Interpreter and the founder of Sign Baby Sign LLC. She has extensive experience homeschooling and interpreting in the classroom for primary, secondary, and post-secondary levels and she is dedicated to providing ASL teaching resources to schools and families across the U.S. All of the ASL resources on <u>ASLTeachingResources.com</u> are developed from years of experience in educational systems as a Nationally Certified ASL Interpreter.



## By downloading, you agree to the terms of use:



### You may

- For personal use
- For your classroom and/or students (ONLY)
- Purchase multiple licenses to share with colleagues
- Become a member to get more ASL resources

### You may not

- Post this item on a personal, classroom or district website
- Copy or modify any part to offer to others for free or paid
- Copy or give to other teachers or colleagues

## **Feedback**

Remember to leave feedback on your purchases to help others know the quality of this product.

Membership saves you money.



bit.ly/SignClub bit.ly/ASLMemberships



#### Member Benefits:

## For Individuals & Schools

- Core-Content Worksheets
- Lesson Plan Books
- Flash Cards & Label Cards
- Wall Charts
- Dice & Other Games
- ASL Word of the Day Podcast
- Sign Club Series

- Online Video Dictionary
- Online ASL Courses
- Professional Development
- DIY Projects
- ASL Gift Shop
- Sight Words
- And more...Everything is ASL!

## Subscribe: Search for "ASL Teaching Resources"

**Podcast** YouTube TikTok

Facebook Learn ASL **ASL Books** 

Pinterest Sign Club <u>Instagram</u>

CLICK - PRINT - Teach

See our Amazon books!

amazon https://amzn.to/3Gv2wgg

A note from the founder: Our ASL Resources promote a successful learning

experience that is both educational and fun. Whether you're using it for differentiation, extension activities or just for fun, become a member today and start saving hours of prep time. We have everything you need!

Happy Signing! Cynthia F. Long, Founder SignBabySign, LLC ASLTeachingResources.com