# **Easter Fortune Teller**

This clever paper fortune teller provides a unique way to reinforce sign language.

#### This Set includes:


- Directions Page
- How to fold the paper video
- 3 full-colored pages
- 3 black/white pages
- Video link to view and practice the signs



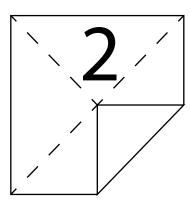


## ASL Fortune Teller

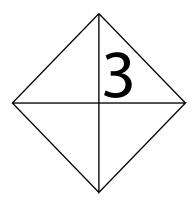




Fold the paper corner to corner.




Fold the corners so the points meet in the middle.



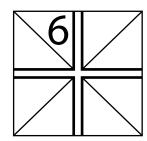
It should look like this.



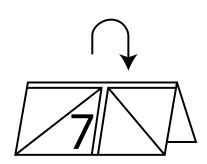
Flip it over.



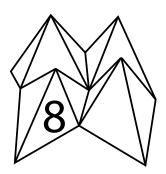
Fold the corners so the points meet in the middle.



It should now look like this.



Now fold the top back.



Work your fingers into the four corners from the bottom.

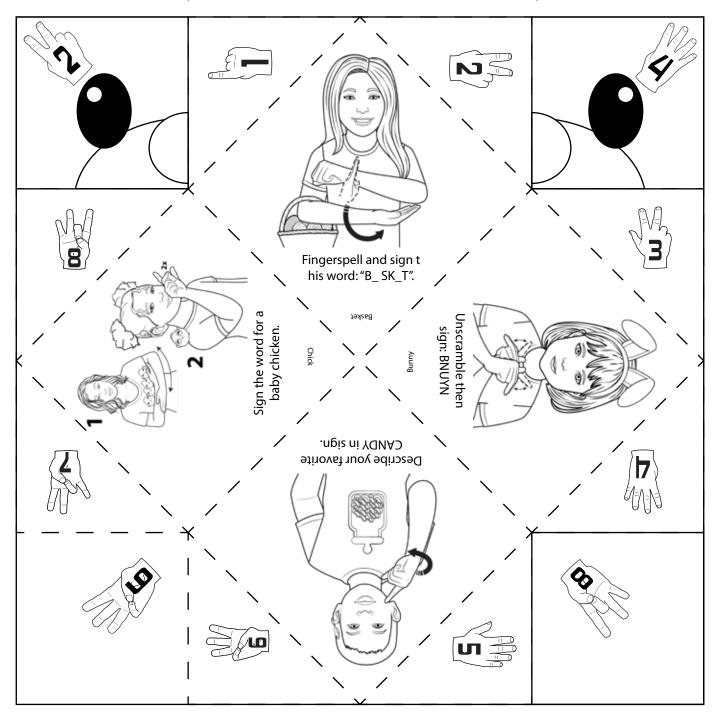


QR for the video.

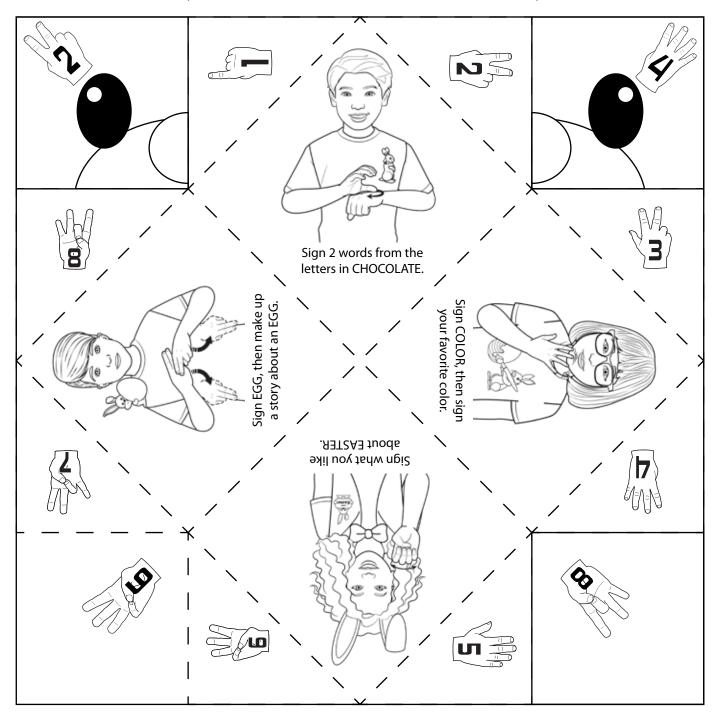


Video on how to fold.

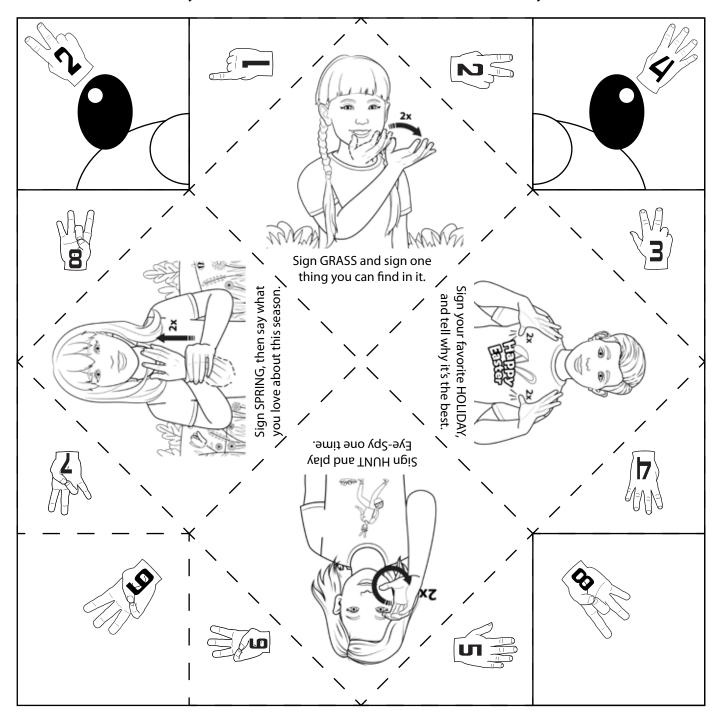
## **ASL Fortune Teller**



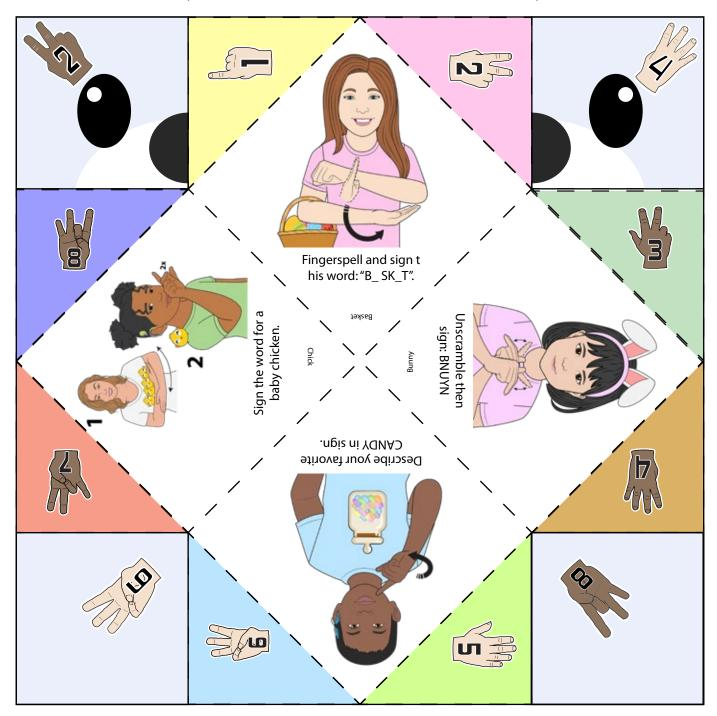
## ASL Fortune Teller



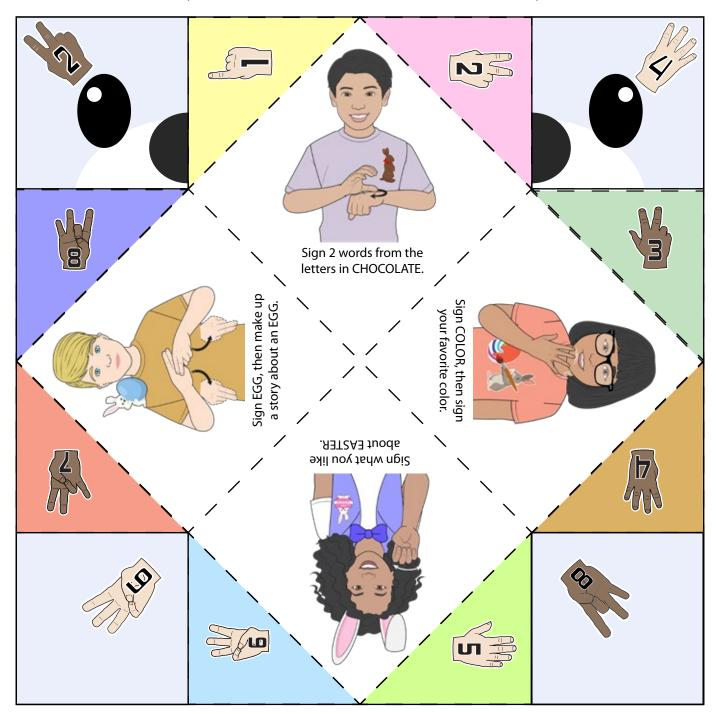
## ASL Fortune Teller




## ASL Fortune Teller




## ASL Fortune Teller



## ASL Fortune Teller









## Get UNLIMITED ASL Resources Now!



## Let us make your worksheets! Pick a plan and start accessing ASL Resources

### **About the Author**

Cynthia Long is a Nationally Certified Interpreter and the founder of Sign Baby Sign LLC. She has extensive experience homeschooling and interpreting in the classroom for primary, secondary, and post-secondary levels; she is dedicated to providing ASL teaching resources to schools and families across the U.S. All of the ASL resources on <u>ASLTeachingResources.com</u> are developed from years of experience in educational systems as a Nationally Certified ASL Interpreter.



### By purchasing, you agree to the terms of use:



### You may

- For personal use
- Make copies for your classroom, children, or personal use
- Purchase multiple licenses or additional products to share
- Become a member to get more ASL resources

### You may not

- Post this item on a personal or district website (contact us for permission)
- Modify any part to offer to others for free or paid
- Copy or give to other teachers or colleagues

### **Feedback**

Remember to leave feedback on your purchases to help others know the quality of this product.

Membership saves you money.



Memberships: https://bit.ly/ASLMemberships Sign Club: http://bit.ly/SignClub



### Member Benefits:

### For Individuals & Schools

- Core-Content Worksheets
- Lesson Plan Books
- Flash Cards & Label Cards
- Wall Charts
- Dice & Other Games
- ASL Word of the Day Podcast
- Sign Club Series

- Online Video Dictionary
- Online ASL Courses
- Professional Development
- DIY Projects
- ASL Gift Shop
- Sight Words
- And more...Everything is ASL!

### **Subscribe: Search for "ASL Teaching Resources"**

**Podcast** YouTube TikTok

Facebook **ASL Courses** Twitter

Pinterest Sign Club <u>Instagram</u>

CLICK - PRINT - Teach

See our Amazon books! amazon

https://amzn.to/3Gv2wqq



A note from the founder: Our ASL Resources promote a successful learning

experience that is both educational and fun. Whether you're using it for differentiation, extension activities or just for fun, become a member today and start saving hours of prep time. We have everything you need!

Happy Signing! Cynthia F. Long, Founder SignBabySign, LLC ASLTeachingResources.com

