# Scared


Level: Pre-K, K, 1, 2 Category: Emotions Activity Book Topics: Emotional Awareness, Social Development, Cognitive, Memory Skills Materials: Paper, scissors, glue, crayons

#### Students follow directions on each worksheets.

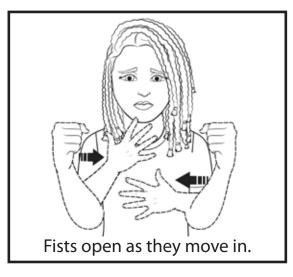
**Craft:** Make a toy monster with things collected outside. (leaves, sticks, etc.)

**Game:** Print Emotions flashcards twice. Play "Memory" game and find the matching sign to the word.

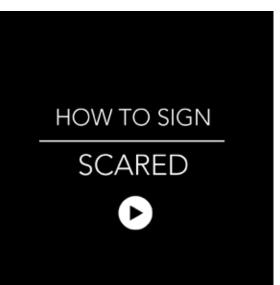
**Idea:** The Flashcard-Memory game can be stored with other class games and be used year-round.



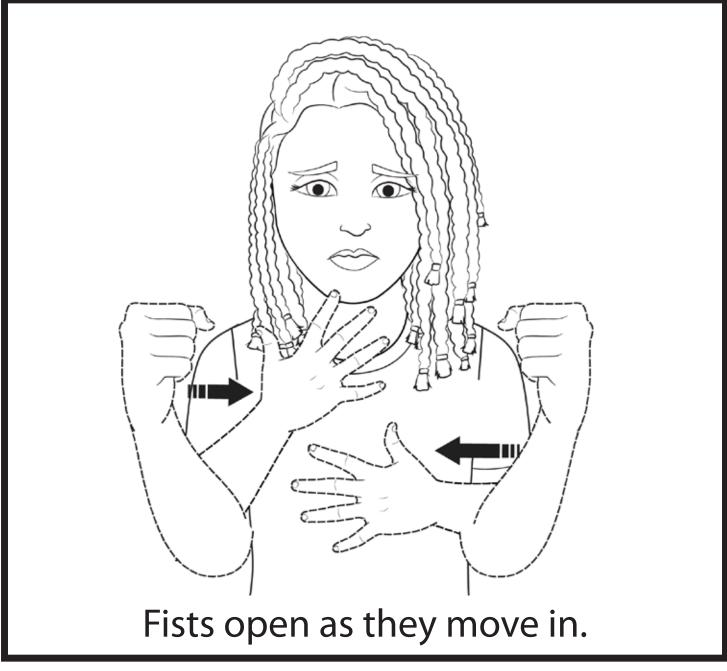
## Example



#### ASLTeachingResources.com/Dictionary



# Scared




# Scared


Are you scared when it storms? Color the picture and draw in each box what you are scared of and not scared of.

**Craft:** Make praying hands to remember to pray when you are scared, or create an item to help you feel safe.

**Game:** "Monsters" - One person is "it" and hides. When someone walks by, "it" jumps out and says "Boo!". Try this game with the lights off.




# Scared:



# Child's Name

Date word was signed

© SignBabySign®LLC All rights reserved. ASLTeachingResources.com



# Child's Name

Date word was signed

© SignBabySign®LLC All rights reserved. ASLTeachingResources.com

Need Sign Language?



# Get UNLIMITED ASL Resources Now!



Let us make your worksheets! Pick a plan and start accessing ASL Resources

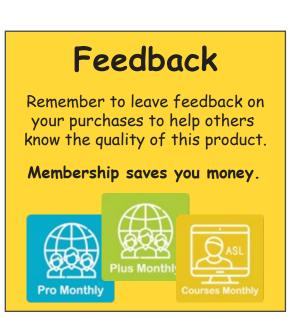
# About the Author

Cynthia Long is a Nationally Certified Interpreter and the founder of Sign Baby Sign LLC. She has extensive experience homeschooling and interpreting in the classroom for primary, secondary, and post-secondary levels; she is dedicated to providing ASL teaching resources to schools and families across the U.S. All of the ASL resources on <u>ASLTeachingResources.com</u> are developed from years of experience in educational systems as a Nationally Certified ASL Interpreter.



By downloading, you agree to the terms of use.

You may	You may not
<ul> <li>For personal use</li> <li>For your classroom and/or students (ONLY)</li> <li>Purchase multiple licenses to share with colleagues</li> <li>Become a member to get more ASL resources</li> </ul>	<ul> <li>Post this item on a personal, classroom or district website</li> <li>Copy or modify any part to offer to others for free or paid</li> <li>Copy or give to other teachers or colleagues</li> </ul>



Free Sign Club: http://bit.ly/SignClub

# **ASL Resources**

# Hundreds of resources for busy teachers! **Join Now!**

ASLTeachingResources.com/memberships

#### Member Benefits:

### For Individuals & Schools

- Core-Content Worksheets
- Lesson Plan Books
- Flash Cards & Label Cards
- Wall Charts
- Dice & Other Games
- ASL Word of the Day Podcast
- Sign Club Series

- Online Video Dictionary
- Online ASL Courses
- Professional Development
- DIY Projects
- ASL Gift Shop
- Sight Words
- And more...Everything is ASL!

## Subscribe: Search for "ASL Teaching Resources"

Podcast

YouTube

Twitter

TikTok

**ASL** Courses

**Instagram** 

Facebook

Pinterest

Sign Club

# Сыск - Ркіпт - Теасн

A note from the founder: Our ASL Resources promote a successful learning



experience that is both educational and fun. Whether you're using it for differentiation, extension activities or just for fun, become a member today and start saving hours of prep time. We have everything you need!

Happy Signing! Cynthia F. Long, Founder SignBabySign, LLC ASLTeachingResources.com

