## Mad

**Level:** Pre-K, K, 1, 2

**Category:** Emotions Activity Book

**Topics:** Emotional Recognition, Cognitive Processing,

Self-Recognition

Materials: Paper, markers, pencil/pen, Chutes and

Ladders game


Students follow directions on each worksheet.

**Craft:** Mood Meter - teacher draws thermometer and labels it 1-10 starting from the bottom going up. Students color the thermometer from the bottom blue, then yellow, then red.

**Game:** Chutes and Ladders - for each character on the board a student lands on, they sign the emotion that the character is displaying.

**Idea:** Make a written list of objects or daily activities. Ask students in the group how that object make them feel: Happy, Sad or Mad.

### **Example**

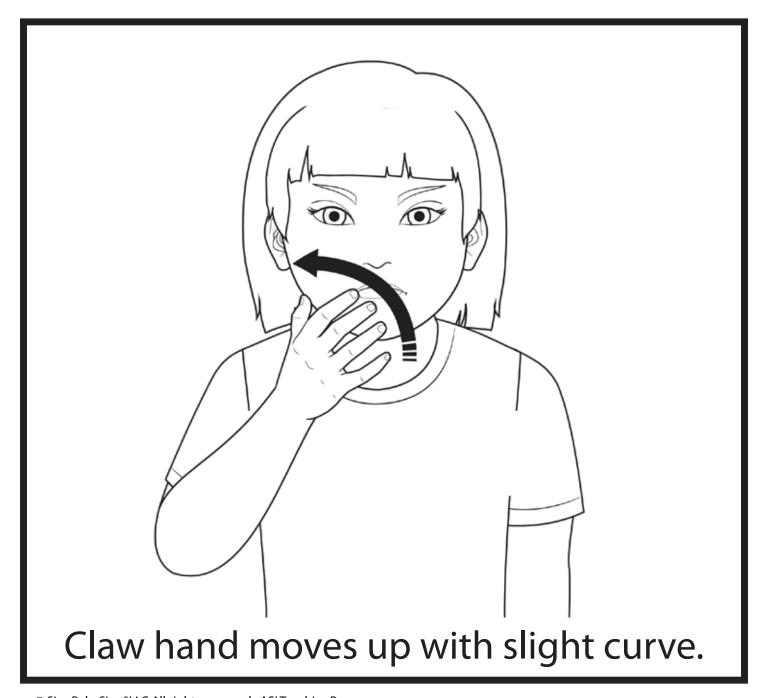


### ASL Teaching Resources. com/Dictionary





# Mad

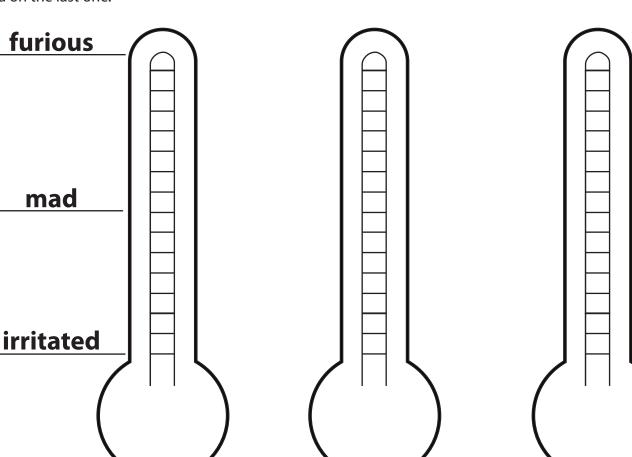


#### Name Date

### **My Emotions: Mad**

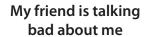
It's normal to feel mad at times, but learning how to deal with your emotions will help you have a better day.

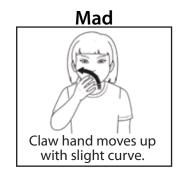
**Directions:** For each situation, color in the mood meter to show your level of being mad. Write your own idea on the last one.

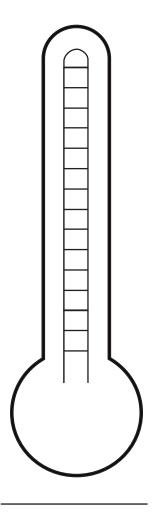


My drink spilled

on my food.







My favorite

pencil broke.

### Name


### Date


### **My Emotions: Mad**

**Directions:** Finish each prompt and color the pictures.



I get mad when	To feel better I







# Get UNLIMITED ASL Resources Now!



Let us make your worksheets!
Pick a plan and start accessing ASL Resources

### About the Author

Cynthia Long is a Nationally Certified Interpreter and the founder of Sign Baby Sign LLC. She has extensive experience homeschooling and interpreting in the classroom for primary, secondary, and post-secondary levels; she is dedicated to providing ASL teaching resources to schools and families across the U.S. All of the ASL resources on <u>ASL TeachingResources.com</u> are developed from years of experience in educational systems as a Nationally Certified ASL Interpreter.



By downloading, you agree to the terms of use.

#### You may You may not - For personal use - Post this item on a - For your classroom personal, classroom and/or students or district website (ONLY) - Copy or modify any - Purchase multiple part to offer to licenses to share others for free or with colleagues paid - Become a member - Copy or give to other teachers or to get more ASL resources colleagues

### Feedback

Remember to leave feedback on your purchases to help others know the quality of this product.

Membership saves you money.



Free Sign Club: http://bit.ly/SignClub

### **ASL Resources**

# Hundreds of resources for busy teachers! Join Now!

ASLTeachingResources.com/memberships

#### **Member Benefits:**

### For Individuals & Schools

- Core-Content Worksheets
- Lesson Plan Books
- Flash Cards & Label Cards
- Wall Charts
- Dice & Other Games
- ASL Word of the Day Podcast
- Sign Club Series

- Online Video Dictionary
- Online ASL Courses
- Professional Development
- DIY Projects
- ASL Gift Shop
- Sight Words
- And more...Everything is ASL!

### **Subscribe: Search for "ASL Teaching Resources"**

<u>Podcast</u> <u>YouTube</u> <u>TikTok</u>

<u>Facebook</u> <u>Twitter</u> <u>ASL Courses</u>

<u>Instagram</u> <u>Pinterest</u> <u>Sign Club</u>

CLICK - PRINT - Teach

A note from the founder: Our ASL Resources promote a successful learning

experience that is both educational and fun. Whether you're using it for differentiation, extension activities or just for fun, become a member today and start saving hours of prep time.

We have everything you need!

Happy Signing! Cynthia F. Long, Founder SignBabySign, LLC ASLTeachingResources.com

