Sign Language

Halloween

Holiday 2

Wall Charts Book 8c





Inside:
Bat
Black Cat
Candy
Costume
Monster
Ghost
Halloween
Scared
Skeleton
Spider
Trick or Treat
Witch



ASLTeachingResources.com

Tools for teachers & students!



ASL Teaching Resources brought to you by

this book belongs to

More resources at: ASLTeachingResources.com



After years of working in the education system, my question was where are the resources for teaching sign language? Sure, I could find the ABCs and 1-10, but I needed more than that. I decided to make it happen.

All of our ASL resources are not only from years of experience in the educational system but also as a Nationally Certified Interpreter (that just means I'm fluent in sign). We have hundreds of sign resources for you to use to teach hearing, deaf, and special needs children.

Our resources are created for:

- •**TEACHERS** to save you hours of research. Everything is ready to go.
- •CHILDREN to have a fun, interactive, hands-on learning experience.
- •PARENTS to reinforce the lesson at home. (Handouts are only available in Lesson Plan books.)

Send us your feedback and ideas as to how we can better serve you.

We would be honored if you'd share our site with others. Happy signing!

ASL Dictionary at: ASLTeachingResources.com/Dictionary



ASL Books- Collect the entire series!

Lesson Plans - Wall Charts - Coloring Books

- 1. My First Signs-Infant
- 2. My First Signs-Preschool
- 3. Directions
- 4. Answers
- 5. Food
- 6. Bathroom
- 7. Holiday Vol. 1
- 8. Holiday Vol. 2
- 9. School Days
- 10. Animals
- 11. Outdoors
- 12. Emotions
- 13. Weather
- 14. Manners
- 15. Clothes
- 16. Calendar
- 17. Numbers
- 18. Day Care
- 19. Colors
- 20. ABCs

ASL Gifts at: ASLTeachingResources.com/Shop

CONGRATULATIONS!

Here is your sign language book!
Our mission is to provide high quality lessons to time-pressed teachers and those working with hearing, deaf, hard-of-hearing, or special needs children.



Instructions for use

- •Our books are available in PDF and printed format.
- •Books with lesson plans will include the following:
 - 1. LP- Lesson Plan for teacher
 - 2. Sign 8 x 10- Print on cardstock to display in classroom
 - 3. WS- Worksheet for the child
 - 4. HO-Handout, optional for take home paper
- Videos for signs can be viewed at ASLTeachingResources.com/Dictionary
- •In the PDF version, use the "bookmark" tab for easy access to each section.
- •If left handed, substitute left for right hand instructions.

TERMS OF USE: All designs and coloring pages are the copyrighted, intellectual property of Sign Baby Sign® and can only be redistributed within your home, classrooms or group. They are not to be sold or shared with others to reproduce in any format, including web pages. When printing, items must retain and always include ASLTeachingResources.com as it appears on the original document. Thank you for helping to protect our work and guide others to this resource. Please contact us if you have any further questions.



ASLTeachingResources.com





















More designs at ASLTeachingResources.com/Shop

Benefits of using sign language in the classroom, homeschool, or childcare:

- $\sqrt{\ }$ increases test scores $\sqrt{\ }$ enhances literacy development $\sqrt{\ }$ helps students focus $\sqrt{\ }$ boosts comprehension $\sqrt{\ }$ creates an engaging learning environment $\sqrt{\ }$ great for behavior management $\sqrt{\ }$ creates a more harmonious classroom
- $\sqrt{}$ engages students in learning $\sqrt{}$ introduces a new language
- $\sqrt{\text{redirects focus}}$ $\sqrt{\text{involves low verbal or shy children in communication}}$ $\sqrt{\text{successful quiet times}}$ $\sqrt{\text{enhances communication skills}}$

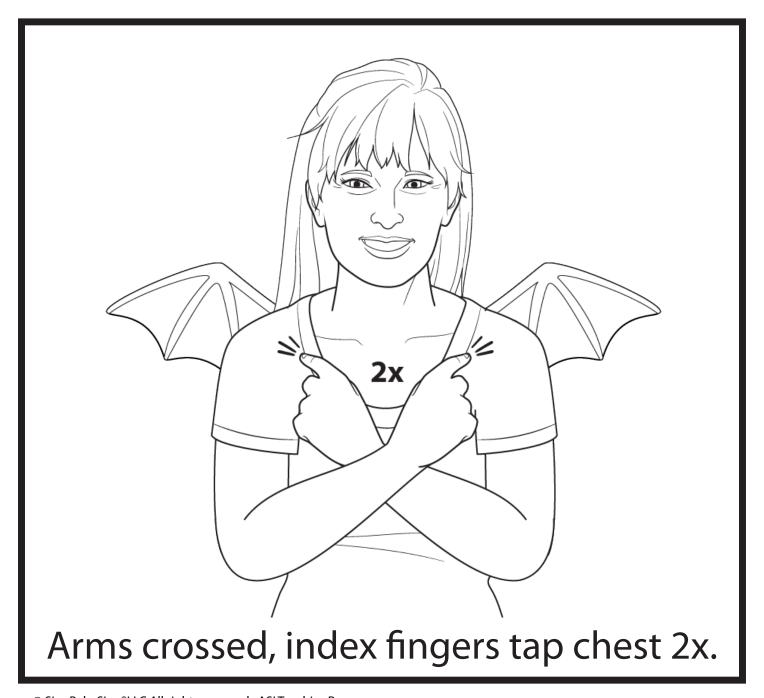
Hints for using this book:

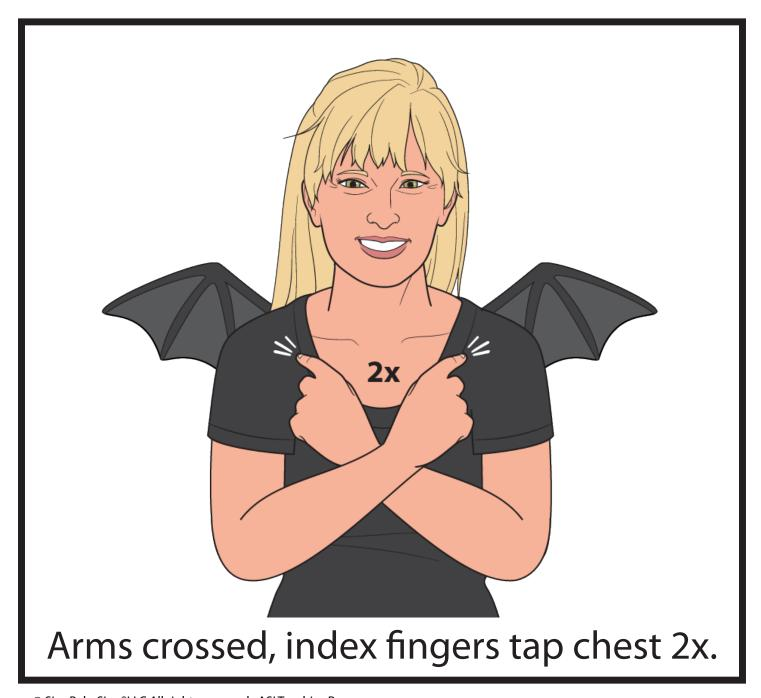
- 1. Start with a sign each day or each week, building sign vocabulary as you go.
- 2. When teaching new vocabulary, SHOW the written word in English, SIGN the word in ASL, and SAY the word. Incorporating all three learning styles (visual, auditory, kinesthetic) is a powerful tool to engage students.
- 3. Increase receptive and expressive vocabulary with our flashcards, dice, and videos.
- 4. Send home handouts for parents to learn and reinforce signs learned.

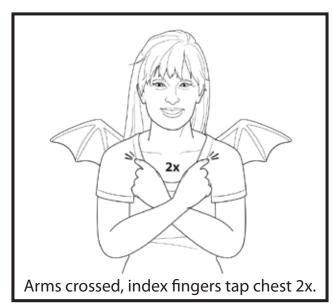
Ideas for incorporating sign language in your daily activities:

- 1. Use signs daily, especially during your routine transitions (lunch, bathroom).
- 2. When signing, make eye contact and keep your hands empty when possible.
- 3. Use objects and fingerspelling to introduce signs (e.g. teach the sign "apple" and the letter "a" while showing an apple). This iconic approach increases comprehension.
- 4. During activities, reading, or singing: sign key words, have students sign them, or ask questions where children sign the answer.
- 5. Have a theme day to emphasize new signs. Each time the word is said it must be signed.
- 6. When teaching reading skills or during story time, use signs for key words. Tape the flash cards throughout your books at the appropriate places. Children can read and be reminded of the signs. The added dimension of signing will help to reinforce vocabulary.
- 7. Use sign as a tool in classroom management by directing students as to what to do next or to address a student across the room.
- 8. Incorporating fingerspelling can provide an additional method to learning new spelling words, engaging children who are more visual or kinesthetic.
- 9. Dedicate a place in your room for the wall charts. Add more as you learn.
- 10. Introduce quiet times where children can only communicate in sign to each other.

Bonus: Smile and have fun while you create a fun learning environment!

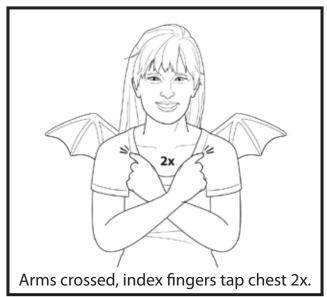






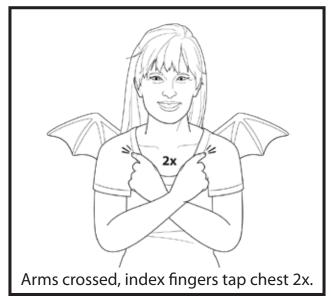
© SignBabySign®LLC All rights reserved. ASLTeachingResources.com

Bat



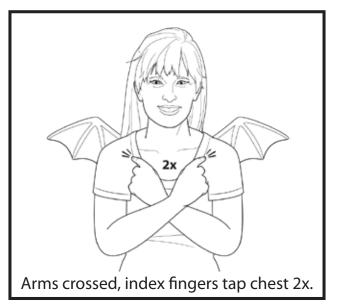
© SignBabySign®LLC All rights reserved. ASLTeachingResources.com

Bat




© SignBabySign®LLC All rights reserved. ASLTeachingResources.com

Bat

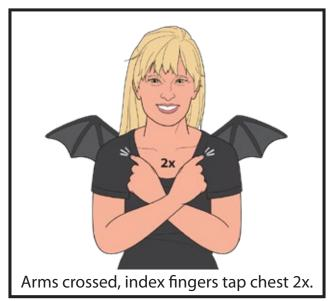


 $@SignBaby Sign ^{\bullet} LLC\ All\ rights\ reserved.\ ASL Teaching Resources. com$



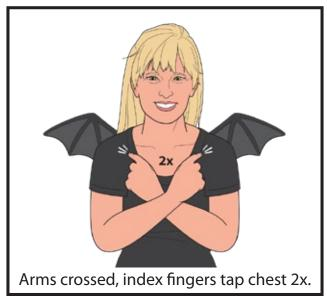
© SignBabySign®LLC All rights reserved. ASLTeachingResources.com

Bat




© SignBabySign®LLC All rights reserved. ASLTeachingResources.com

Bat



© SignBabySign®LLC All rights reserved. ASLTeachingResources.com

Bat



 $@SignBaby Sign ^{\bullet} LLC\ All\ rights\ reserved.\ ASL Teaching Resources. com$

Bat Bat Bat Arms crossed, index fingers tap chest 2x. Arms crossed, index fingers tap chest 2x. Arms crossed, index fingers tap chest 2x. Bat Bat Bat Arms crossed, index fingers tap chest 2x. Arms crossed, index fingers tap chest 2x. Arms crossed, index fingers tap chest 2x. Bat Bat Bat

Arms crossed, index fingers tap chest 2x.

Arms crossed, index fingers tap chest 2x.

Arms crossed, index fingers tap chest 2x.



Bat



Bat



Bat



Bat



Bat



Bat




Bat

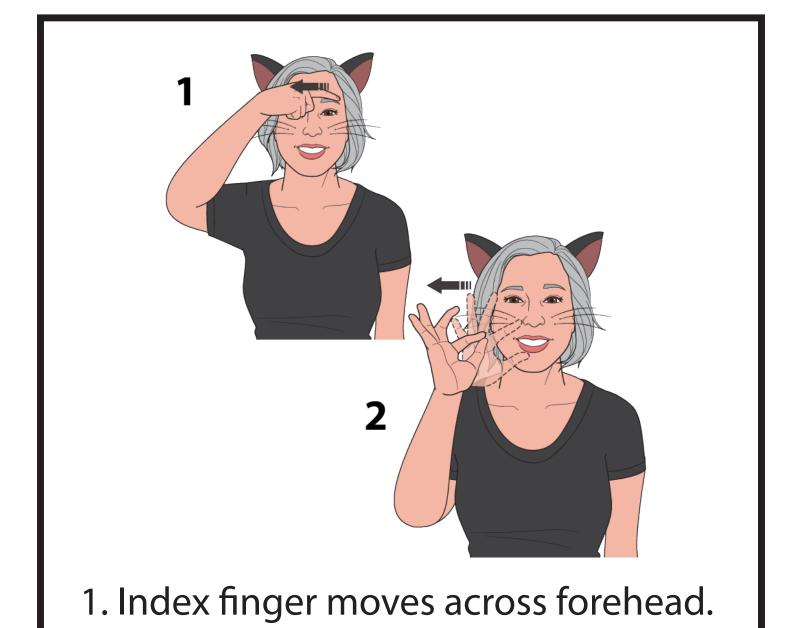


Bat






2. Hand closes into an F-hand.



2. Hand closes into an F-hand.



© SignBabySign®LLC All rights reserved. ASLTeachingResources.com


© SignBabySign®LLC All rights reserved. ASLTeachingResources.com

Black Cat

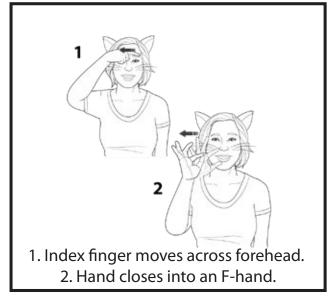


© SignBabySign®LLC All rights reserved. ASLTeachingResources.com


Black Cat



Black Cat




 $@ SignBaby Sign*LLC \ All \ rights \ reserved. \ A SL Teaching Resources.com$



© SignBabySign®LLC All rights reserved. ASLTeachingResources.com

© SignBabySign®LLC All rights reserved. ASLTeachingResources.com

Black Cat

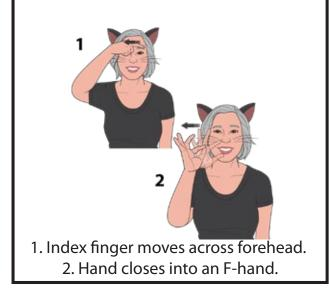


© SignBabySign®LLC All rights reserved. ASLTeachingResources.com

Black Cat



Black Cat



 $@ SignBaby Sign*LLC \ All \ rights \ reserved. \ ASL Teaching Resources.com$



Black Cat



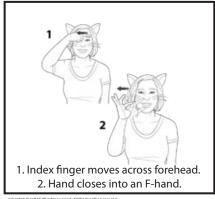
Black Cat



Black Cat



Black Cat



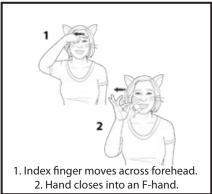
Black Cat



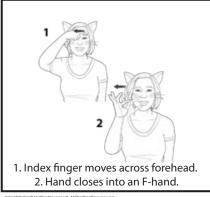
Black Cat



Black Cat



Black Cat





Black Cat

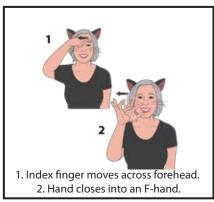


Black Cat




2. Hand closes into an F-hand.

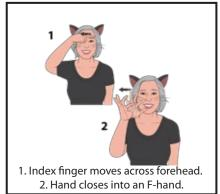
Black Cat



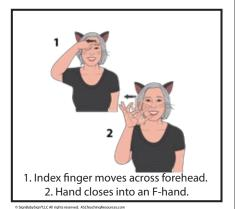
Black Cat




Black Cat



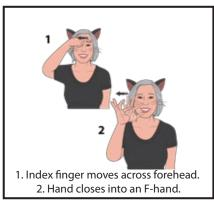
Black Cat

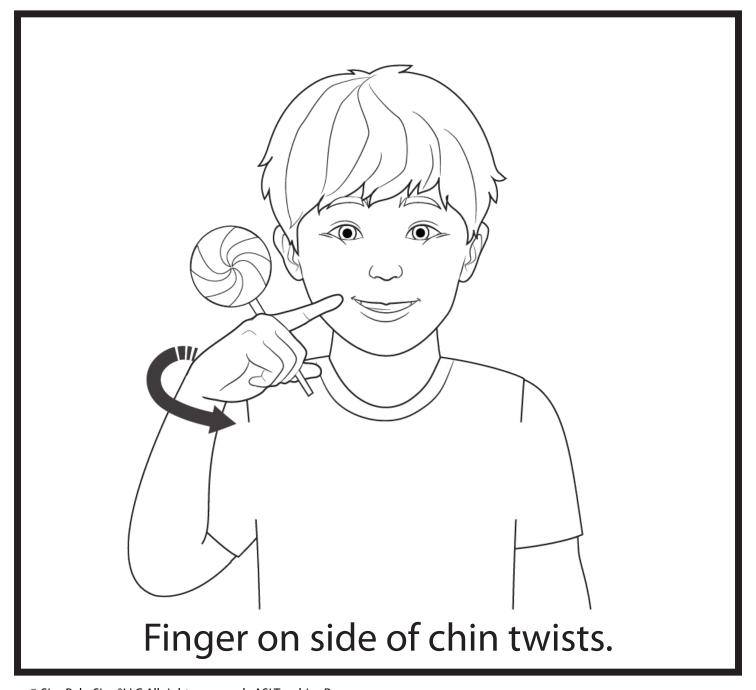



Black Cat



Black Cat









© SignBabySign®LLC All rights reserved. ASLTeachingResources.com

Candy



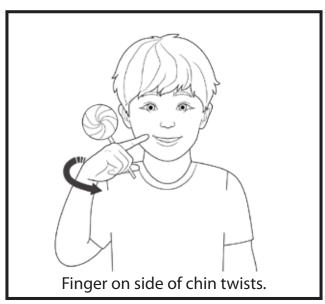
© SignBabySign®LLC All rights reserved. ASLTeachingResources.com

Candy



 $@\ SignBaby Sign^o LLC\ All\ rights\ reserved.\ ASL Teaching Resources. com$

Candy

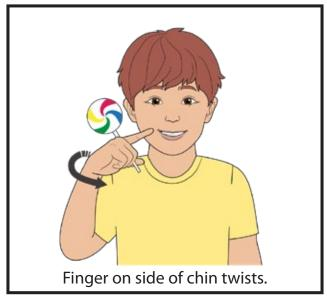


 $@ SignBaby Sign {\tt "LLC All rights reserved. ASLT} eaching Resources.com$



© SignBabySign®LLC All rights reserved. ASLTeachingResources.com

Candy




© SignBabySign*LLC All rights reserved. ASLTeachingResources.com

Candy



© SignBabySign®LLC All rights reserved. ASLTeachingResources.com

Candy



 $@ SignBaby Sign {\tt "LLC All rights reserved. ASLT} eaching Resources.com$



Candy



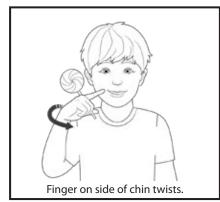
Candy



Candy



Candy



Candy



Candy



Candy



Candy





Candy



Candy



Candy



Candy



Candy



Candy

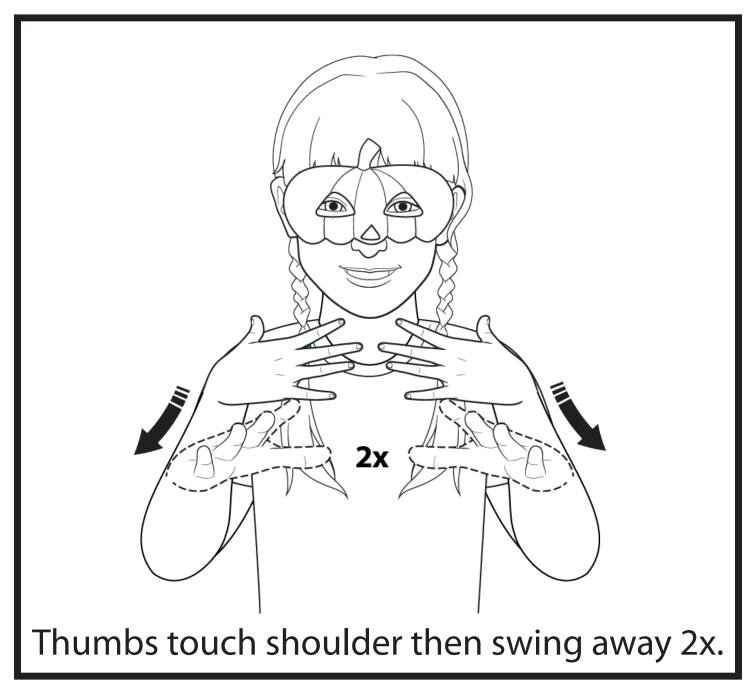


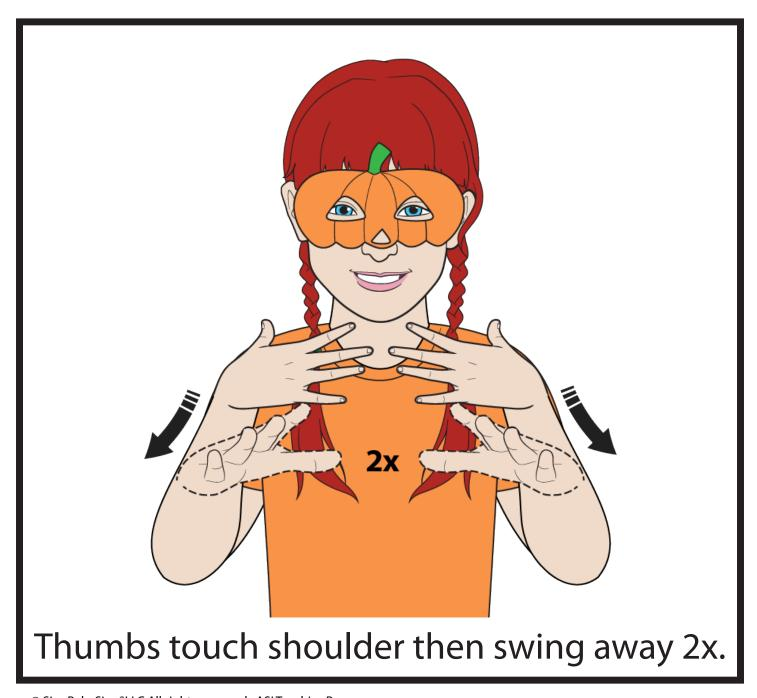
Candy

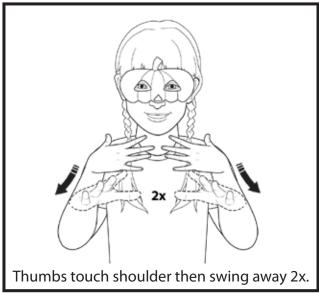


Candy



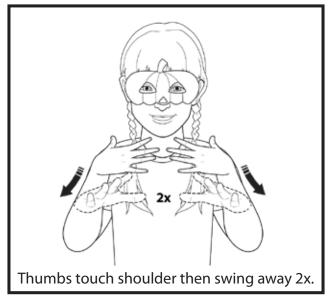






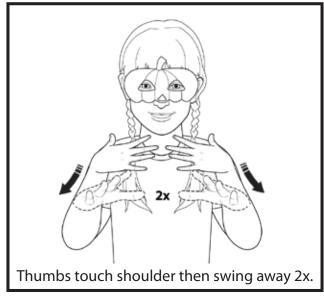
© SignBabySign®LLC All rights reserved. ASLTeachingResources.com

Costume



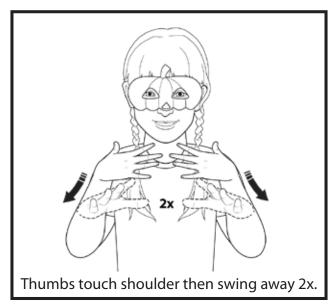
© SignBabySign*LLC All rights reserved. ASLTeachingResources.com

Costume

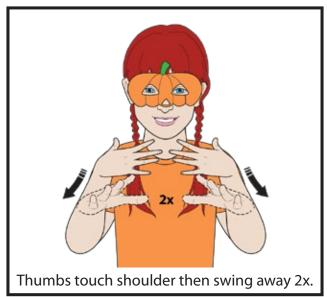


© SignBabySign®LLC All rights reserved. ASLTeachingResources.com

Costume

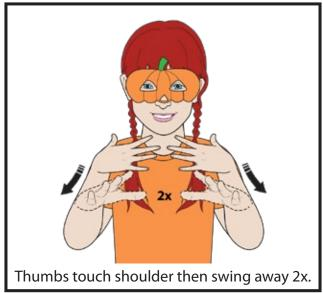


© SignBabySign®LLC All rights reserved. ASLTeachingResources.com



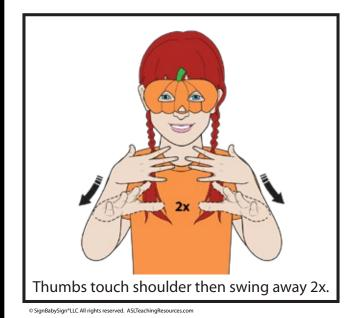
© SignBabySign®LLC All rights reserved. ASLTeachingResources.com

Costume

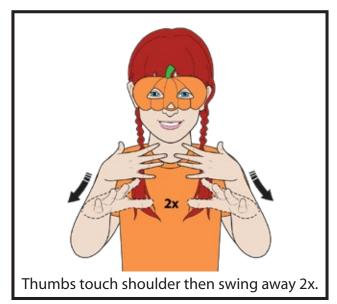


© SignBabySign®LLC All rights reserved. ASLTeachingResources.com

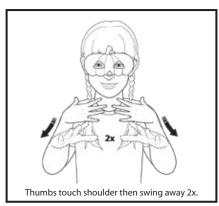
Costume



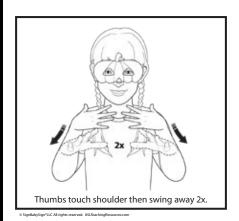
Costume



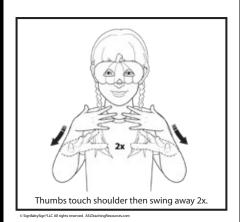
 $@ SignBabySign {}^{\bullet}LLC \ All \ rights \ reserved. \ ASLTeachingResources.com \\$



Costume



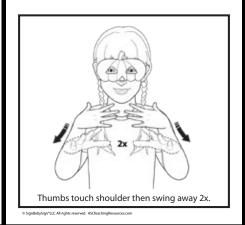
Costume



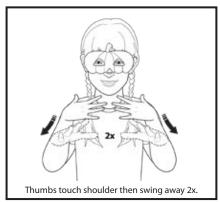
Costume



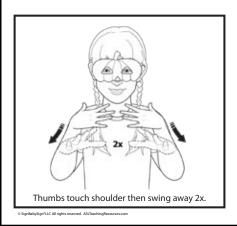
Costume



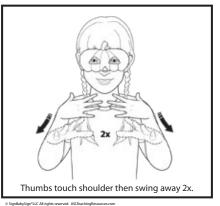
Costume



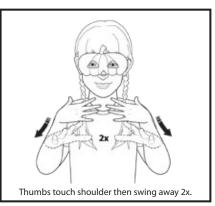
Costume

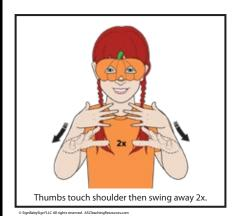


Costume

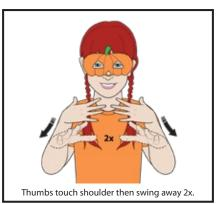


Costume





Costume



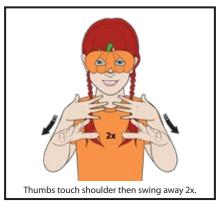
Costume



Costume



Costume



Costume



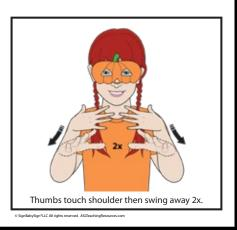
Costume

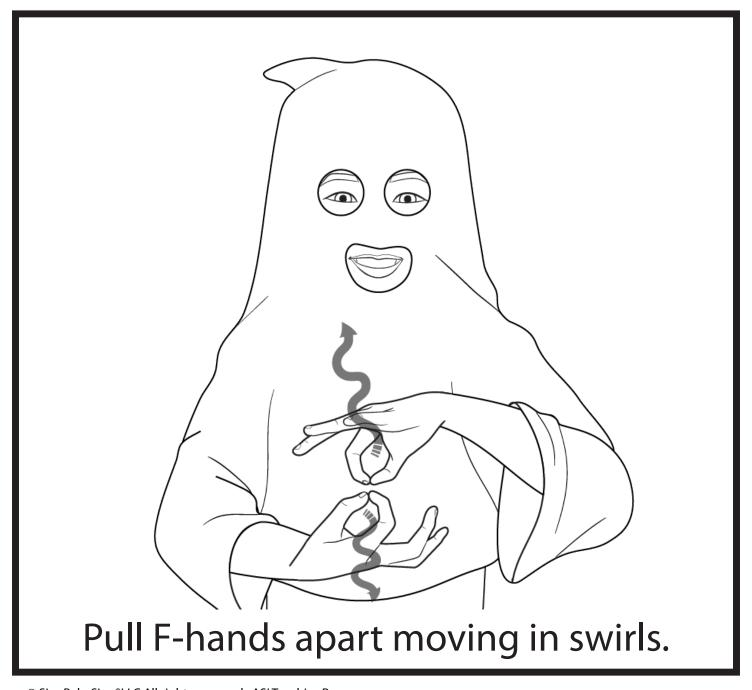



Costume

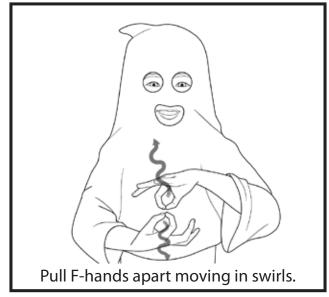


Costume










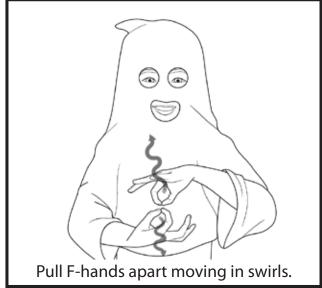
© SignBabySign®LLC All rights reserved. ASLTeachingResources.com

Ghost




© SignBabySign®LLC All rights reserved. ASLTeachingResources.com


Ghost



© SignBabySign®LLC All rights reserved. ASLTeachingResources.com




 $@ SignBaby Sign {\tt "LLC All rights reserved. ASLT} eaching Resources.com$



© SignBabySign*LLC All rights reserved. ASLieachingResources.com

Ghost




© SignBabySign®LLC All rights reserved. ASLTeachingResources.com


Ghost




© SignBabySign®LLC All rights reserved. ASLTeachingResources.com




 $@ SignBaby Sign {\tt "LLC All rights reserved. ASLT} eaching Resources.com$



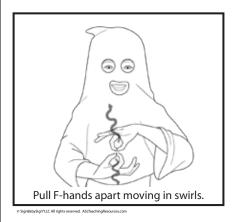
Ghost




Ghost




Ghost



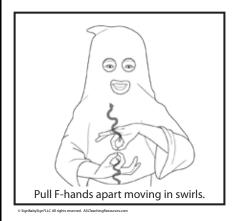
Ghost



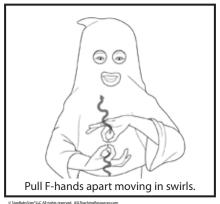
Ghost

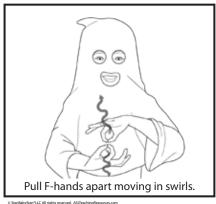


Ghost




Ghost

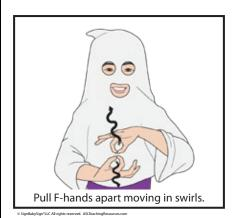





Ghost



Ghost




Ghost




Ghost



Ghost



Ghost

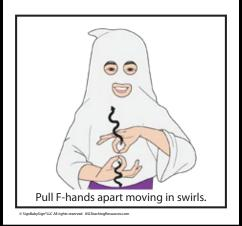


© SignBabySign*LLC All rights reserved. ASLTeachingResources.com

Ghost




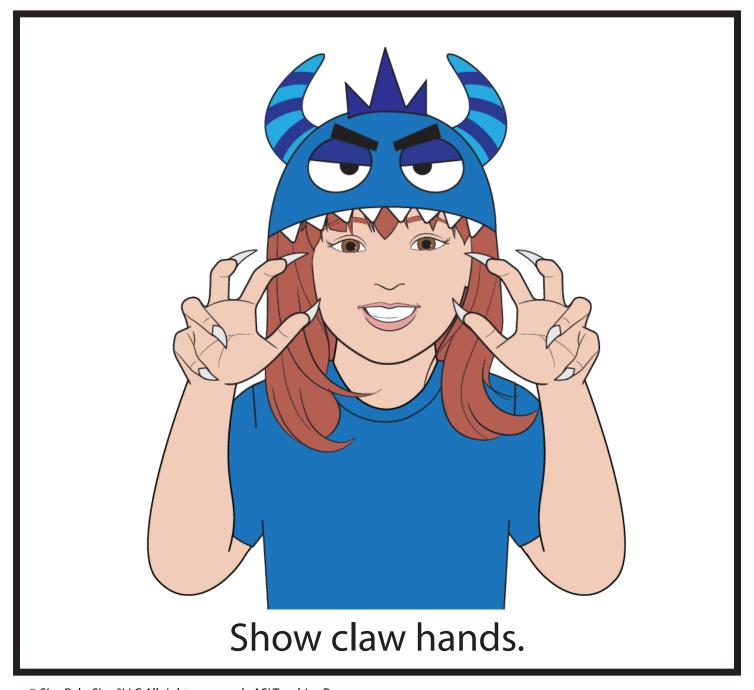
Ghost



Ghost










© SignBabySign®LLC All rights reserved. ASLTeachingResources.com

Monster




© SignBabySign*LLC All rights reserved. ASLTeachingResources.com

Monster



© SignBabySign®LLC All rights reserved. ASLTeachingResources.com

Monster



 $@ SignBabySign {}^{\bullet}LLC \ All \ rights \ reserved. \ ASLTeachingResources.com \\$



© SignBabySign*LLC All rights reserved. ASLTeachingResources.com

Monster



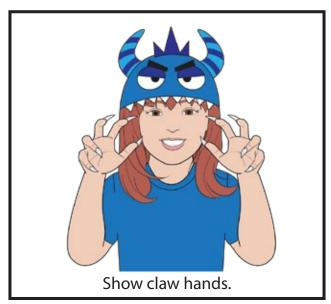
© SignBabySign*LLC All rights reserved. ASLTeachingResources.com

Monster



© SignBabySign®LLC All rights reserved. ASLTeachingResources.com

Monster



 $@ SignBabySign {}^{\bullet}LLC \ All \ rights \ reserved. \ ASLTeachingResources.com \\$



Monster



Monster



Monster



Monster



Monster



Monster



Monster



Monster





Monster



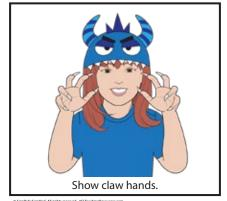
Monster



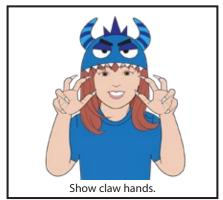
Monster



Monster



Monster



Monster





Monster



Monster









© SignBabySign®LLC All rights reserved. ASLTeachingResources.com

Halloween




© SignBabySign*LLC All rights reserved. ASLTeachingResources.com

Halloween




© SignBabySign®LLC All rights reserved. ASLTeachingResources.com

Halloween




 $@ SignBabySign {}^{\bullet}LLC \ All \ rights \ reserved. \ ASLTeachingResources.com \\$




© SignBabySign*LLC All rights reserved. ASLTeachingResources.com

Halloween




© SignBabySign®LLC All rights reserved. ASLTeachingResources.com

Halloween




Halloween




 $@ SignBabySign {}^{\bullet}LLC \ All \ rights \ reserved. \ ASLTeachingResources.com \\$



Halloween Halloween






Halloween



Halloween



Halloween



Halloween



Halloween




Halloween





Halloween | Halloween






Halloween



Halloween



Halloween



Halloween





Halloween

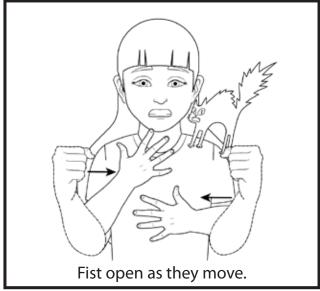


Halloween



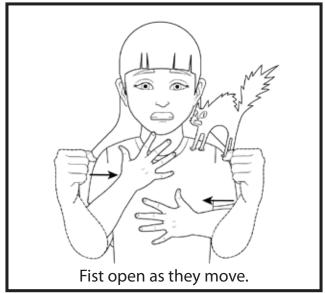






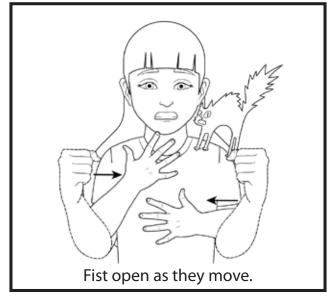
© SignBabySign®LLC All rights reserved. ASLTeachingResources.com

Scared



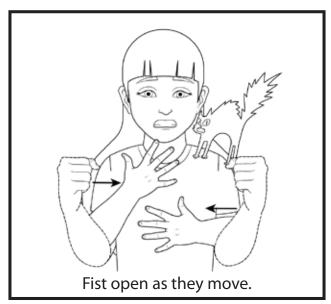
© SignBabySign®LLC All rights reserved. ASLTeachingResources.com

Scared



 $@ SignBaby Sign {\tt *eLLC All rights reserved.} A {\tt SLTeachingResources.com} \\$

Scared



 $@ SignBaby Sign {\tt *eLLC All rights reserved.} A {\tt SLTeachingResources.com} \\$



© SignBabySign®LLC All rights reserved. ASLTeachingResources.com

Scared




© SignBabySign®LLC All rights reserved. ASLTeachingResources.com

Scared

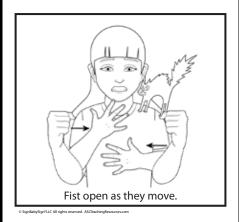


© SignBabySign®LLC All rights reserved. ASLTeachingResources.com

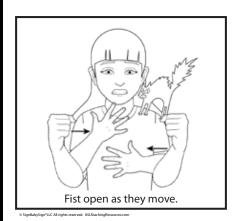
Scared



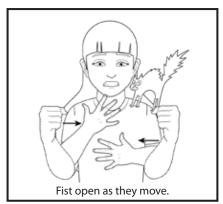
 $@ SignBabySign {}^{\bullet}LLC \ All \ rights \ reserved. \ ASLTeachingResources.com \\$



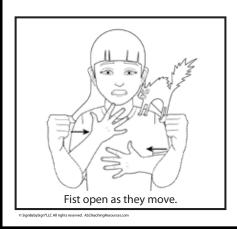
Scared



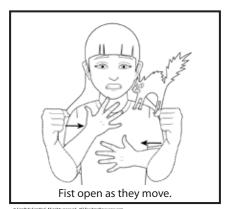
Scared



Scared

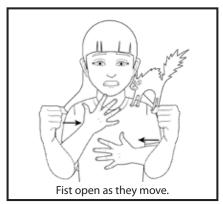


Scared



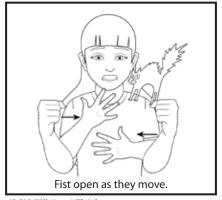
Scared

Scared

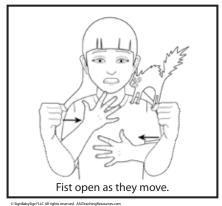


Scared





Scared





Scared



Scared

Scared



Scared





Scared



Scared

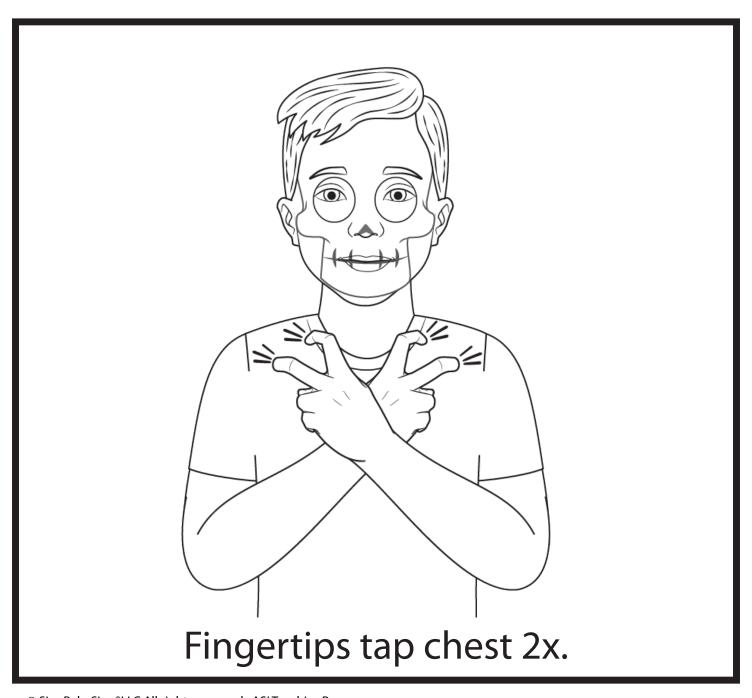


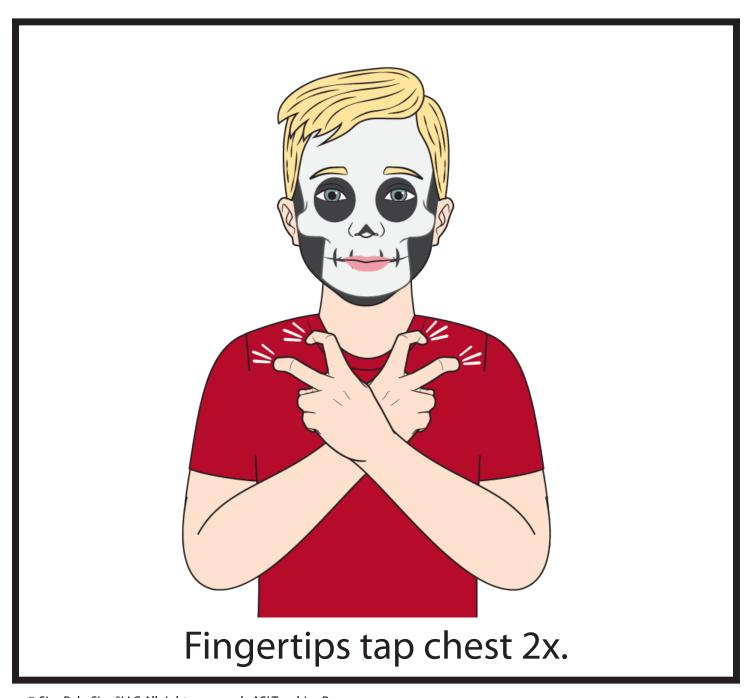
Scared

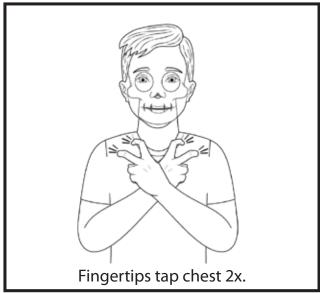


Scared



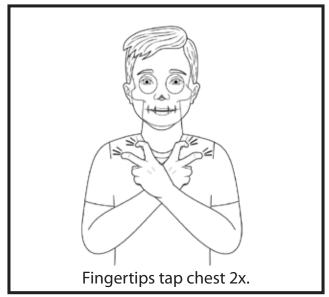






© SignBabySign®LLC All rights reserved. ASLTeachingResources.com

Skeleton



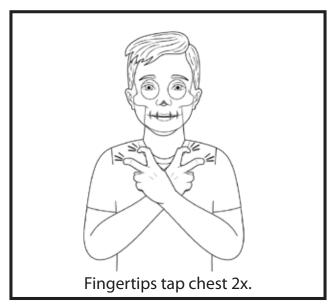
© SignBabySign*LLC All rights reserved. ASLTeachingResources.com

Skeleton



 $@ SignBaby Sign {\tt °LLC All rights reserved}. \ A {\tt SLTeachingResources.com} \\$

Skeleton



 $@ SignBabySign {}^{\bullet}LLC \ All \ rights \ reserved. \ ASLTeachingResources.com \\$



© SignBabySign®LLC All rights reserved. ASLTeachingResources.com

Skeleton



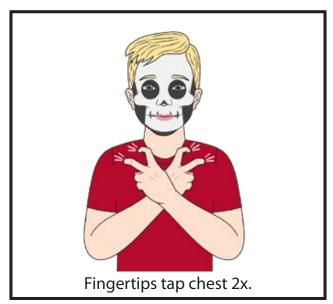
© SignBabySign*LLC All rights reserved. ASLTeachingResources.com

Skeleton

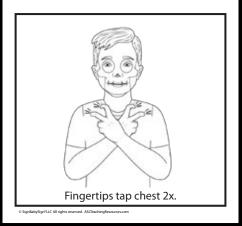


© SignBabySign®LLC All rights reserved. ASLTeachingResources.com

Skeleton



 $@ SignBaby Sign {\tt *eLLC All rights reserved.} A {\tt SLTeachingResources.com} \\$



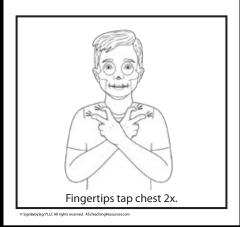
Skeleton



Skeleton



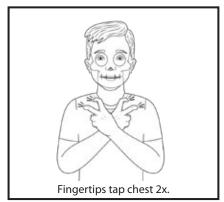
Skeleton



Skeleton



Skeleton

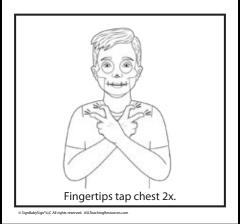


© SignBabySign*LLC All rights reserved. ASLTeachingResources.com

Skeleton



Skeleton



Skeleton





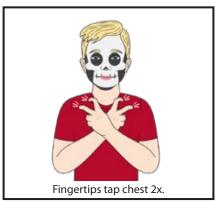
Skeleton



Skeleton



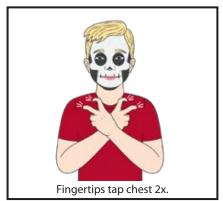
Skeleton



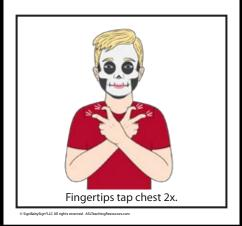
Skeleton



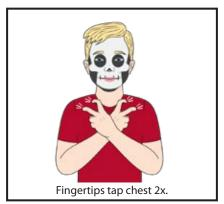
Skeleton



Skeleton

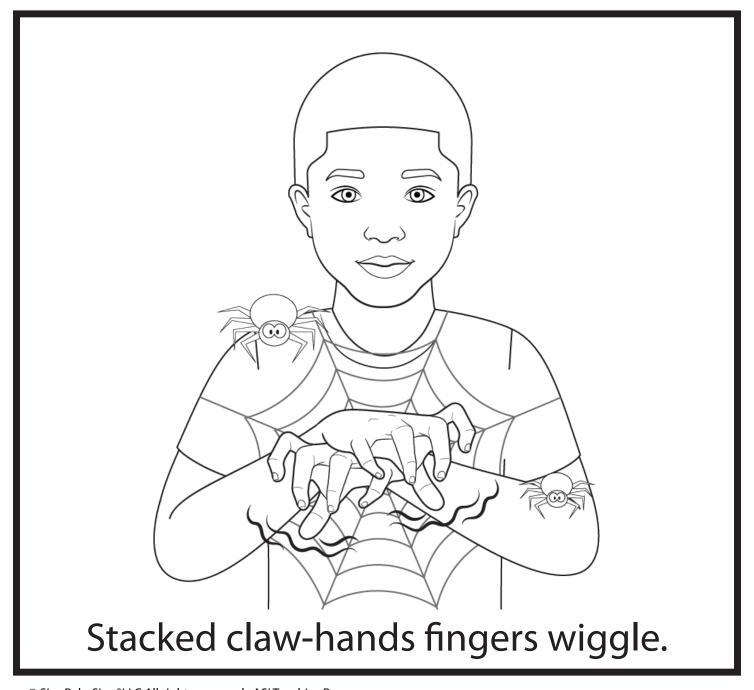


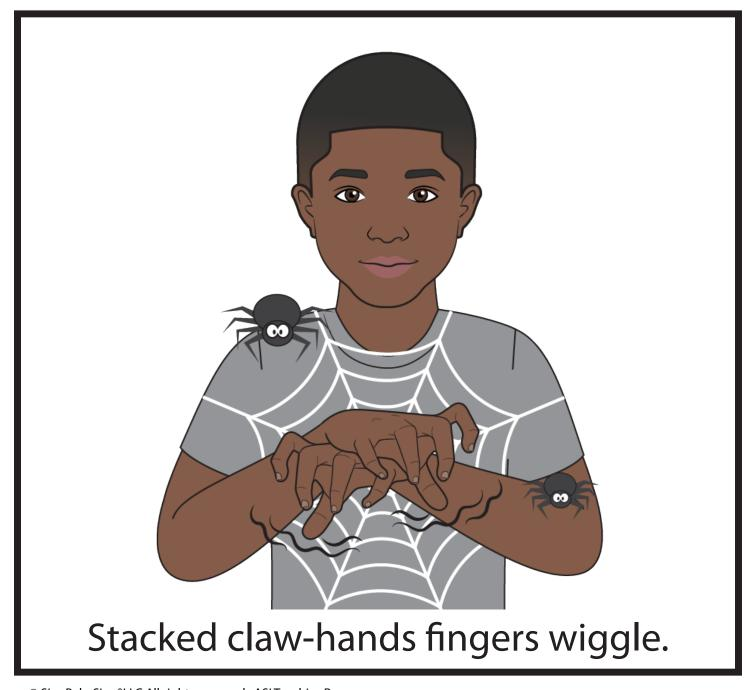
Skeleton

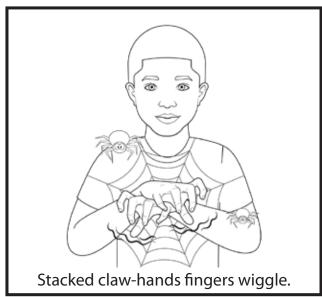


Skeleton



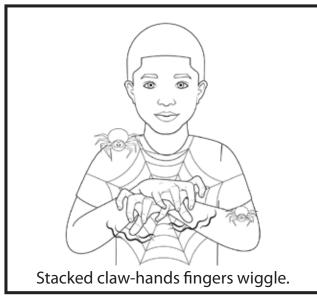






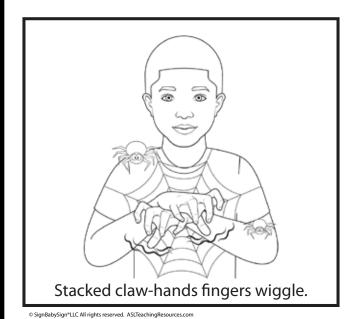
© SignBabySign®LLC All rights reserved. ASLTeachingResources.com

Spider

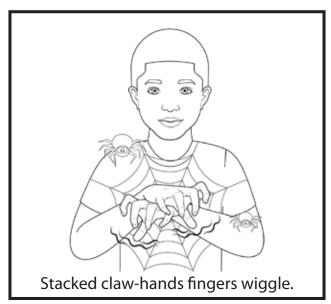


© SignBabySign®LLC All rights reserved. ASLTeachingResources.com

Spider



Spider

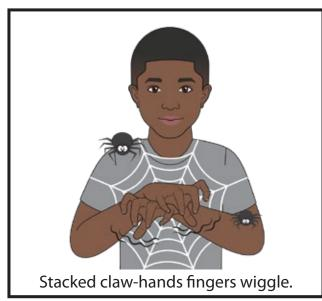


 $@ SignBaby Sign {\tt *eLLC All rights reserved.} A {\tt SLTeachingResources.com} \\$



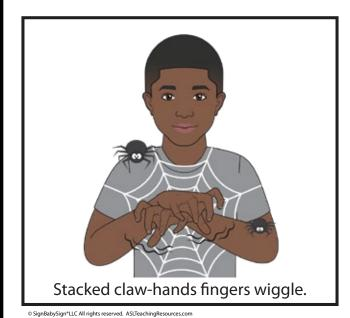
© SignBabySign*LLC All rights reserved. ASLTeachingResources.com

Spider

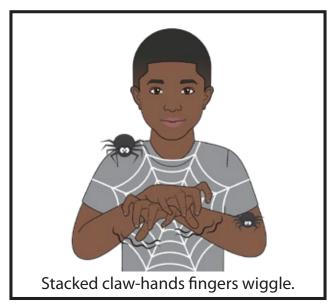


© SignBabySign®LLC All rights reserved. ASLTeachingResources.com

Spider



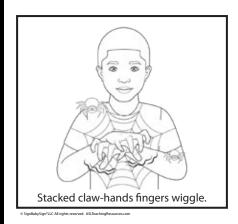
Spider



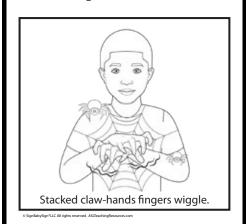
 $@ SignBabySign {}^{\bullet}LLC \ All \ rights \ reserved. \ ASLTeachingResources.com \\$



Spider



Spider



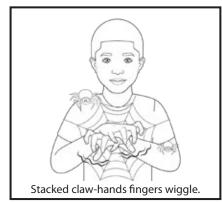
Spider



Spider



Spider



© SignBabySign*LLC All rights reserved. ASLTeachingResources.com

Spider



Spider



Spider





Spider



Spider



Spider



Spider



Spider



Spider




Spider



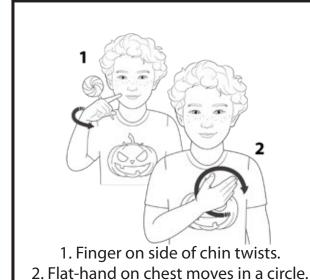
Spider





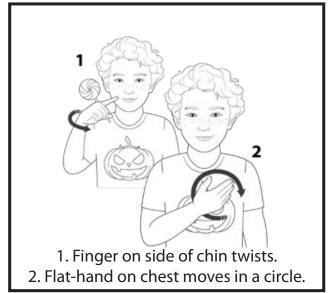
2. Flat-hand on chest moves in a circle.






© SignBabySign®LLC All rights reserved. ASLTeachingResources.com

Trick or Treat



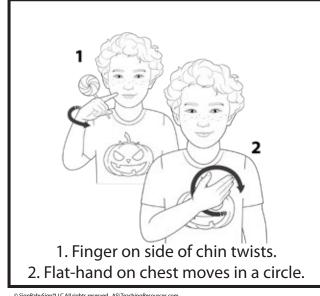
© SignBabySign*LLC All rights reserved. ASLTeachingResources.com

Trick or Treat



© SignBabySign®LLC All rights reserved. ASLTeachingResources.com

Trick or Treat

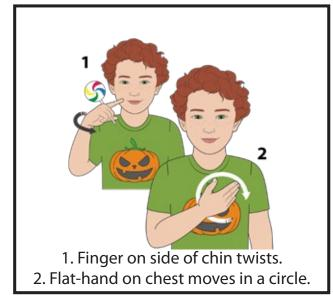


© SignBabySign®LLC All rights reserved. ASLTeachingResources.com



 $@ SignBaby Sign" LLC All rights reserved. \ A SLT each ing Resources. com$

Trick or Treat



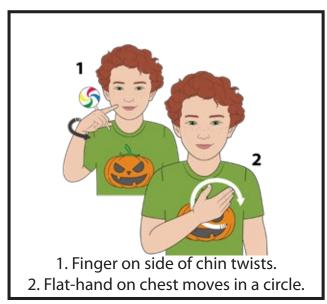
© SignBabySign*LLC All rights reserved. ASLTeachingResources.com

Trick or Treat



© SignBabySign®LLC All rights reserved. ASLTeachingResources.com

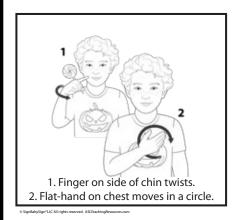
Trick or Treat



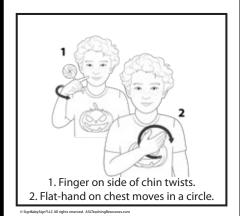
© SignBabySign®LLC All rights reserved. ASLTeachingResources.com

1. Finger on side of chin twists. 2. Flat-hand on chest moves in a circle.

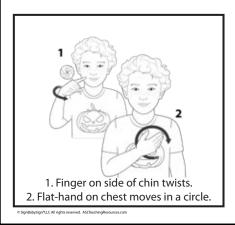
Trick or Treat | Trick or Treat



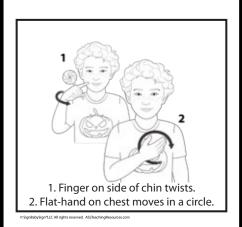
Trick or Treat



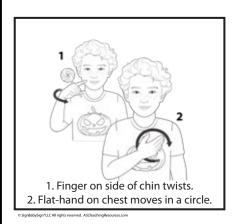
Trick or Treat



Trick or Treat



Trick or Treat



Trick or Treat

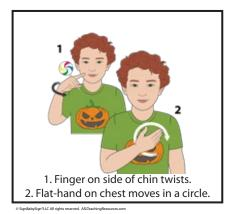


Trick or Treat

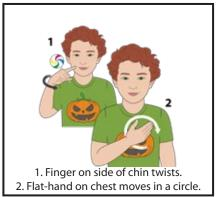


Trick or Treat





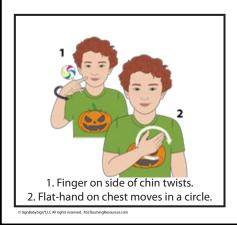
Trick or Treat | Trick or Treat



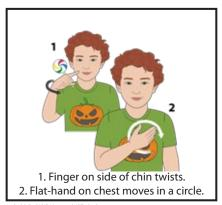
Trick or Treat



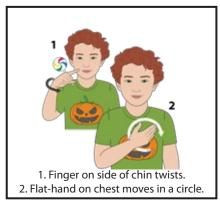
Trick or Treat




Trick or Treat



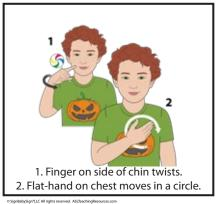
Trick or Treat



Trick or Treat



Trick or Treat



Trick or Treat





X-hand arcs from nose then taps other finger 2x.





© SignBabySign®LLC All rights reserved. ASLTeachingResources.com

Witch



© SignBabySign*LLC All rights reserved. ASLTeachingResources.com

Witch



Witch



© SignBabySign®LLC All rights reserved. ASLTeachingResources.com



© SignBabySign*LLC All rights reserved. ASLTeachingResources.com

Witch



© SignBabySign*LLC All rights reserved. ASLTeachingResources.com

Witch



Witch



© SignBabySign®LLC All rights reserved. ASLTeachingResources.com



© SignBabySign*LLC All rights reserved. ASLTeachingResources.com

Witch



© SignBabySign*LLC All rights reserved. ASLTeachingResources.com

Witch



© SignBabySign*LLC All rights reserved. ASLTeachingResources.com

Witch



© SignBabySign*LLC All rights reserved. ASLTeachingResources.com

Witch



© SignBabySign*LLC All rights reserved. ASLTeachingResources.com

Witch




© SignBabySign*LLC All rights reserved. ASLTeachingResources.com

Witch



Witch



© SignBabySign*LLC All rights reserved. ASLTeachingResources.co

Witch



SignBabySign*LLC All rights reserved. ASLTeachingResources.com



Witch



Witch



Witch



Witch



Witch



Witch



Witch



Witch









You'll love these too!





Get UNLIMITED ASL Resources Now!



Let us make your worksheets! Pick a plan and start accessing ASL Resources

About the Author

Cynthia Long is a Nationally Certified Interpreter and the founder of Sign Baby Sign LLC. She has extensive experience homeschooling and interpreting in the classroom for primary, secondary, and post-secondary levels; she is dedicated to providing ASL teaching resources to schools and families across the U.S. All of the ASL resources on <u>ASLTeachingResources.com</u> are developed from years of experience in educational systems as a Nationally Certified ASL Interpreter.



By downloading, you agree to the terms of use:



You may

- For personal use
- For your classroom and/or students (ONLY)
- Purchase multiple licenses to share with colleagues
- Become a member to get more ASL resources

You may not

- Post this item on a personal, classroom or district website
- Copy or modify any part to offer to others for free or paid
- Copy or give to other teachers or colleagues

Feedback

Remember to leave feedback on your purchases to help others know the quality of this product.

Membership saves you money.



https://aslteachingresources.com/member-info https://aslteachingresources.com/sign-club



Member Benefits:

For Individuals & Schools

- Core-Content Worksheets
- Lesson Plan Books
- Flash Cards & Label Cards
- Wall Charts
- Dice & Other Games
- ASL Word of the Day Podcast
- Sign Club Series

- Online Video Dictionary
- Online ASL Courses
- Professional Development
- DIY Projects
- ASL Gift Shop
- Sight Words
- And more...Everything is ASL!

Subscribe: Search for "ASL Teaching Resources"

Podcast YouTube TikTok

Facebook ASL Courses Twitter

Pinterest Sign Club <u>Instagram</u>

CLICK - PRINT - Teach

See our Amazon books! amazon https://amzn.to/3Gv2wqq


A note from the founder: Our ASL Resources promote a successful learning


experience that is both educational and fun. Whether you're using it for differentiation, extension activities or just for fun, become a member today and start saving hours of prep time. We have everything you need!


Happy Signing! Cynthia F. Long, Founder SignBabySign, LLC ASLTeachingResources.com



Sign Language Collect the Lesson Plans
































Sign Language

Answers














ASL Teaching Resources.com

Cynthia F. Long

Books (50+ pages) INCLUDE:

- Teacher's Guide
- Flash cards
- 8x10 of the signs
- Dice game
- Worksheets
- Crafts, Games
- Clickable video links ASL lessons
- Books 17, 19, 20 have different formats

