Halloween Bingo





Halloween Blog here.





Get more ASL free with membership here.





What You'll Need:

- Bingo Cards
- Pumpkin Token Sheets
- Scissors
- Storage for Bingo pieces

Assembly:

- Print bingo cards on cardstock
- Cut out the pumpkin tokens
- Optional: laminate to prolong card life

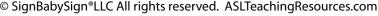
Directions: Provide each student with a bingo card and tokens. Call out a word, sign, or fingerspell from the calling card. Students that have the matching word can cover the square with a token. Once a student has four squares in a row covered (horizontally, vertically or diagonally) they may call out "BINGO". The first student to reach Bingo wins. Continue to play for second and third place or start over. NOTE: Each set in the series has 12 cards. Each card number matches across the series so you can mix up the series for a variety of fun.

Fun Tips: Play Bingo with different winning patterns pictured below. Play with real candy hearts that the students can eat after they BINGO. Mix and use cards from the four different sets (English, pictures, fingerspelling, signs).



ı	Hallov	veen		Bingo
	'हि'ल'हिडिक	RC RC	าสาลาสาสาส	See of the see
	*****	recen	188-1818	าราชาสาสาส
	THE RESERVE	181818	18181818	লামাল'ল'ল'ল
	Take Lake.	anteries	181616	1818181818

Hallov	veen		Bingo
candy	boo	treat	4 eleton
witch	costume	black	ghost
monster	bat	free	spider
Halloweer	scared	cat	trick





Directions:

Use your Bingo Caller's Card to call the bingo and keep track of which words you have already called. Print two copies of the caller's card. Cut one copy up, fold the squares in half, and put them in a hat.

When you have called a word/number, tick it off on the second copy of the caller's card To call the bingo, pull a square out of the hat, unfold it and read it out.

You can use the second copy of the caller's card to check if a player has a winning card during a game.



Bingo Caller's Card

ISOHĐ	TRICK	
COSTUME	SPIDER	
CANDY	SKELETON	
CAT	SCARED	B00
BLACK	HALLOWEEN	WITCH
BAT	MONSTER	TREAT



LV/	$\times \times $	/ A

Type your own.





Bingo

	B B ° P°		
W A P P P P			G H S S S T
MP°PP°P°P		F R R E E	
		` \\ \\ \\ \\ \\ \\ \\ \\ \\ \\ \\ \\ \\	



Page 1 (ASL)





Bingo

MP°P°P°P°	B P P		
W H P T P C P H			
		F R R R R R R R R R R R R R R R R R R R	
		c P^F	



Page 2 (ASL)





Bingo

(1)	XIV AIXY	11
		W H I P T P C P H
	F R R E E	MP°P°P°P°
		B P° P°



Page 3 (ASL)





Bingo

W H C P H		
		B P° P°
B A A TO		MP° P° P° P° P°



Page 4 (ASL)





Bingo

	N N N N N N N N N N N N N N N N N N N	1.)
C P A P		F A R B E E
	W H I P T P C P H	B B O P
B A C R K		



Page 5 (ASL)





Bingo

	G A H B O P S P T P	
		BRORE
FARRE		

Page 6 (ASL)





Bingo

candy	boo	treat	skeleton
witch	costume	black	ghost
monster	bat	free	spider
Halloween	scared	cat	trick

Page 1 (English)





Bingo

monster	boo	ghost	skeleton
witch	spider	black	treat
bat	scared	free	candy
Halloween	costume	cat	trick

Page 2 (English)





Bingo

costume	black	ghost	witch	
trick		skeleton	treat	
bat	Halloween	free	monster	
scared	scared candy		boo	

Page 3 (English)





Bingo

		$X \cup X \cup X \cup X$	1.1	
witch	Halloween	ghost	candy	
costume	spider	free	boo	
bat	black	skeleton	monster	
scared	trick	cat	treat	

Page 4 (English)





Bingo

	$X \cup X \cup X \cup X \cup X$	V 3		
cat	Halloween	ghost	free	
spider	costume	witch	boo	
black	bat	treat	monster	
scared	scared trick		skeleton	

Page 5 (English)





Bingo

	LV/	$X \setminus I \setminus X \setminus X \setminus X$	1.4	
skeleton	Halloween	ghost	bat	
spider	witch	costume	boo	
free	black	treat	monster	
scared	cat	trick	candy	


Page 6 (English)



Directions: Cut out the pumpkins to use as bingo tokens.



Tokens





Directions: Cut out the pumpkins to use as bingo tokens.



Tokens





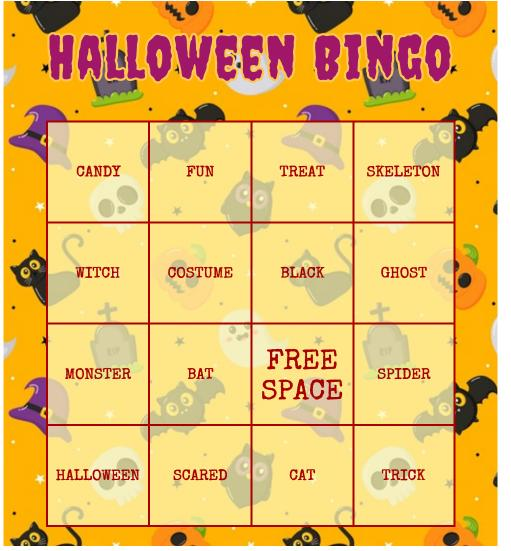
Bingo Caller's Card

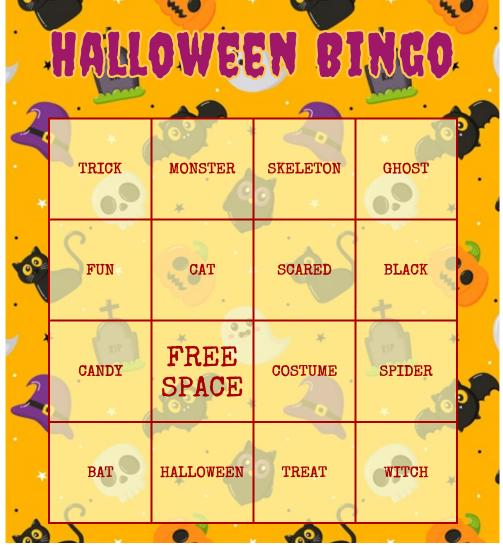
Use your Bingo Caller's Card to call the bingo and keep track of which words you have already called.

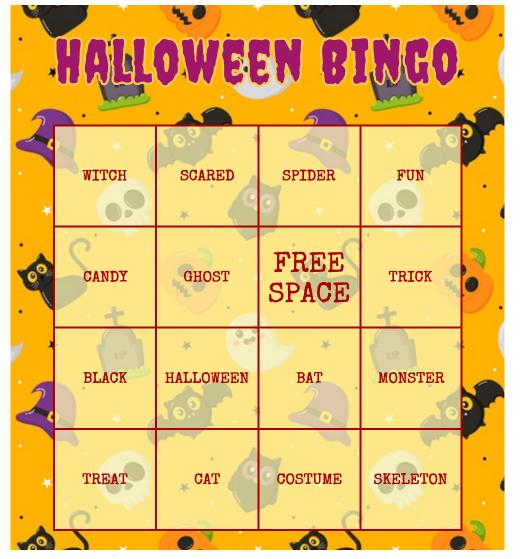
Print two copies of the caller's card. Cut one copy up, fold the squares in half, and put them in a hat. To call the bingo, pull a square out of the hat, unfold it and read it out.

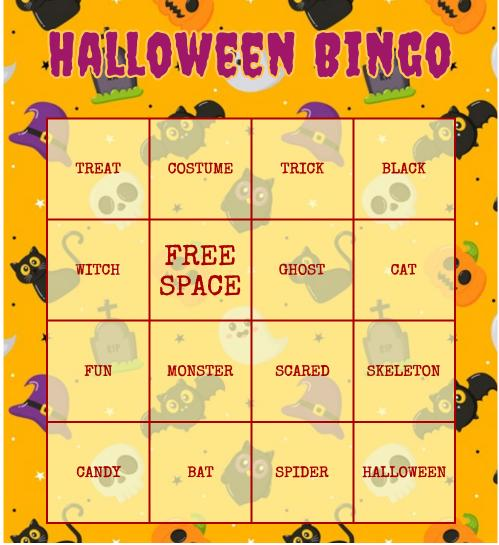
When you have called a word/number, tick it off on the second copy of the caller's card. You can use the second copy of the caller's card to check if a player has a winning card during a game.

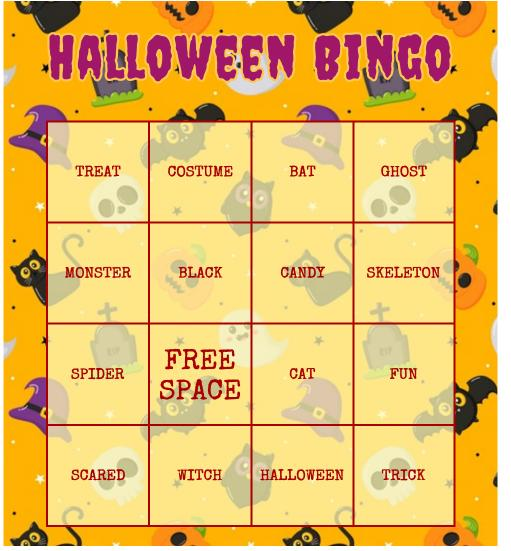
BAT	BLACK	CAT	CANDY	COSTUME	GHOST
MONSTER	MONSTER HALLOWEEN		SKELETON	SPIDER	TRICK
TREAT	WITCH	FUN			

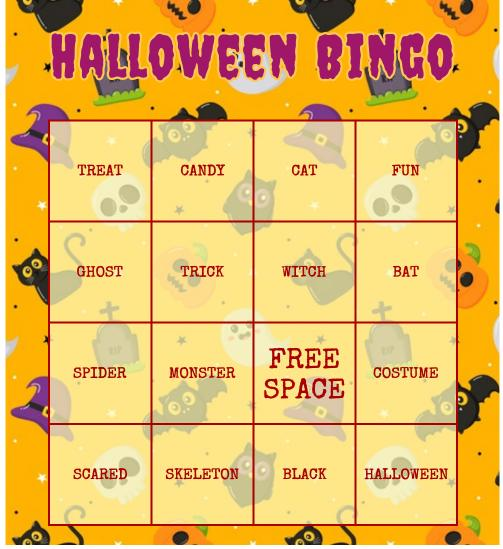


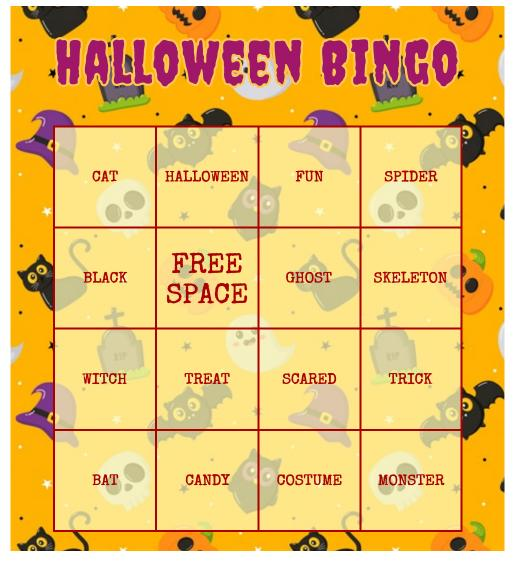




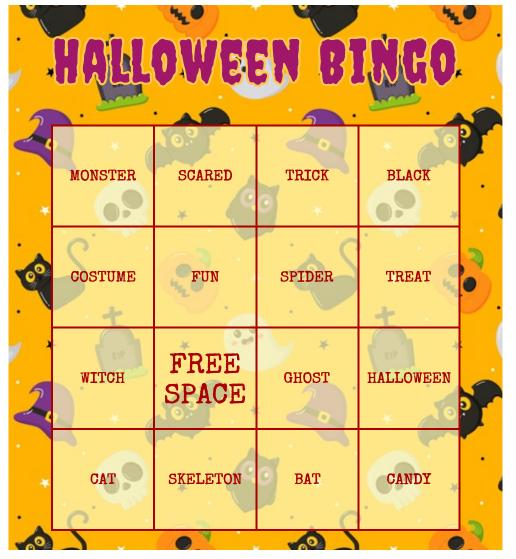


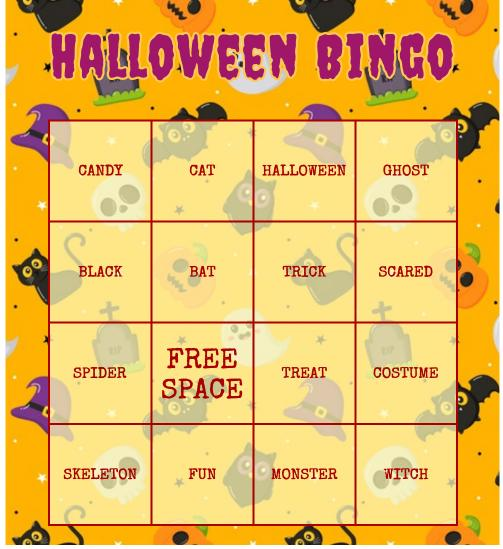




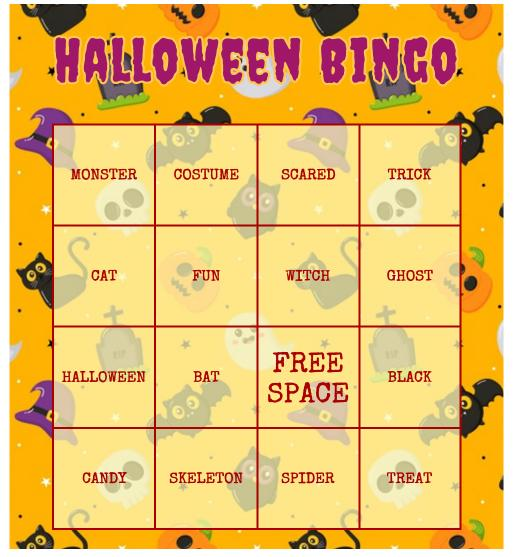


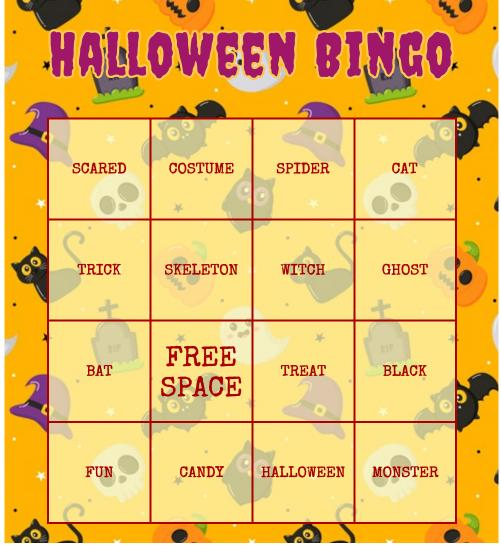


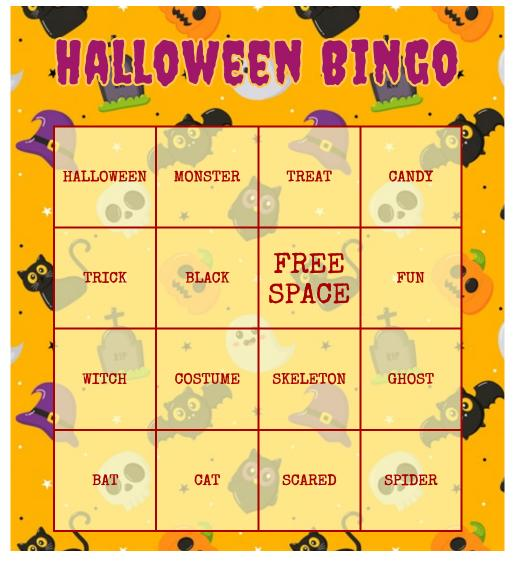


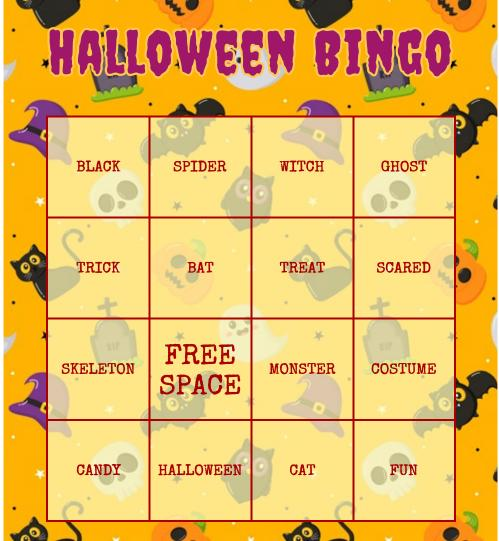


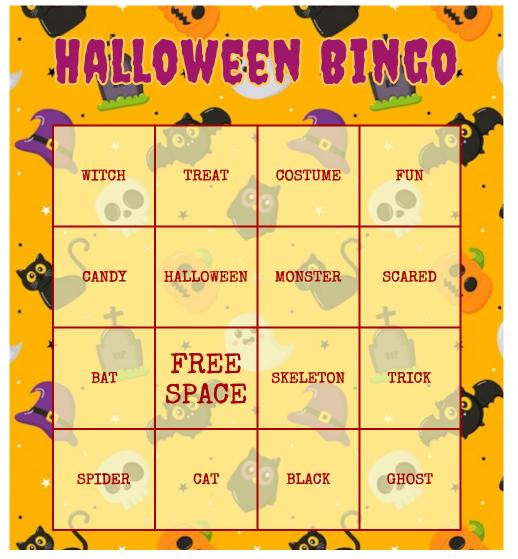
	HALL	OWE	IN BI	NGO.		HALL	OWE	IN BI	MGO.
0	CANDY	BLACK	FUN	WITCH	2	WITCH	HALLOWEEN	GHOST	CANDY
·	MONSTER	HALLOWEEN	TREAT	TRICK		SCARED	TRICK	SKELETON	fun .
	SPIDER	FREE SPACE	CAT	BAT	* 2	SPIDER	BLACK	FREE	TREAT
9	COSTUME	GHOST	SKELETON	SCARED		BAT	CAT	MONSTER	COSTUME

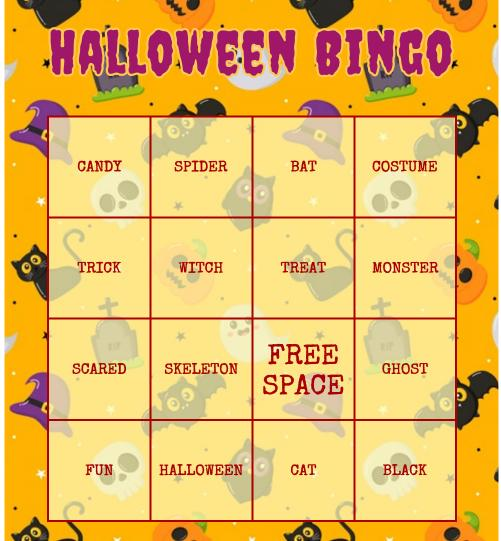


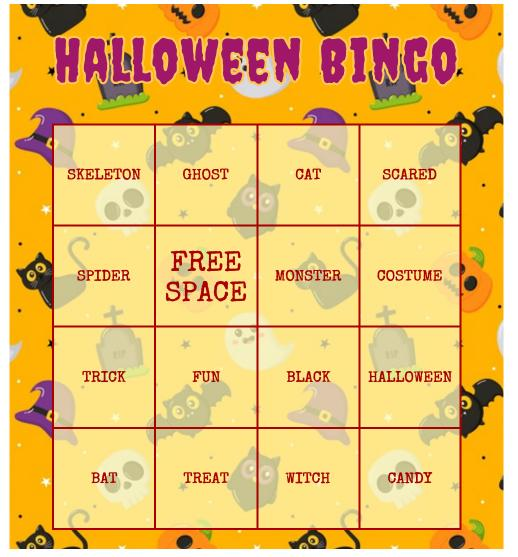




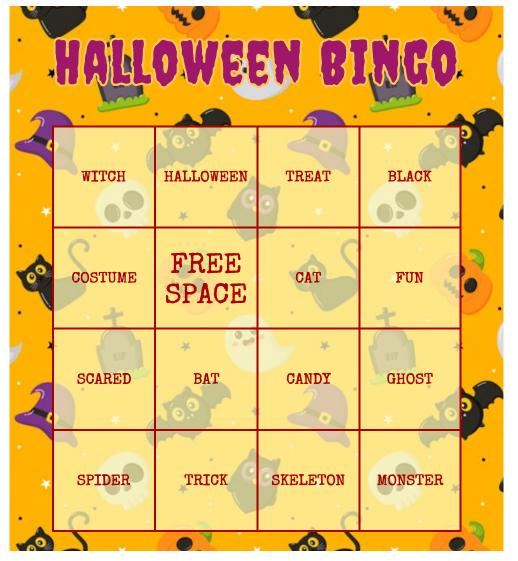


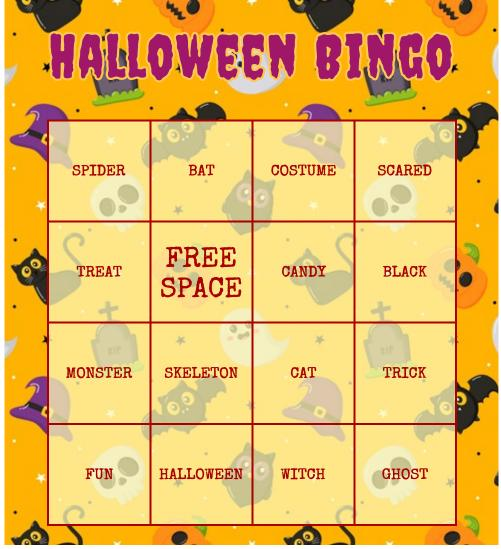


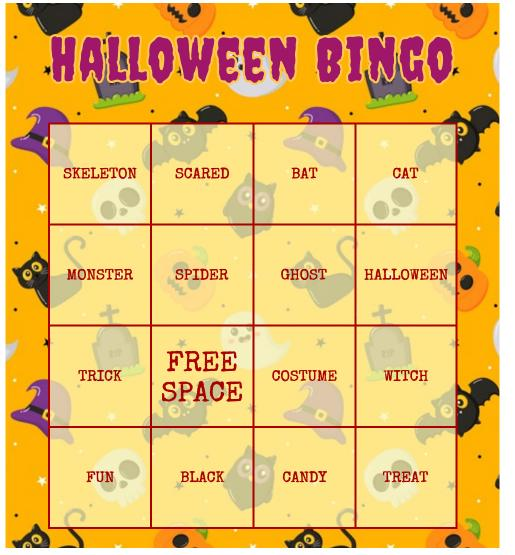


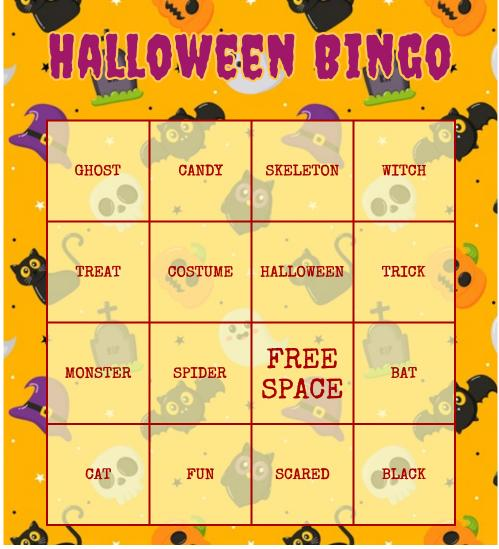


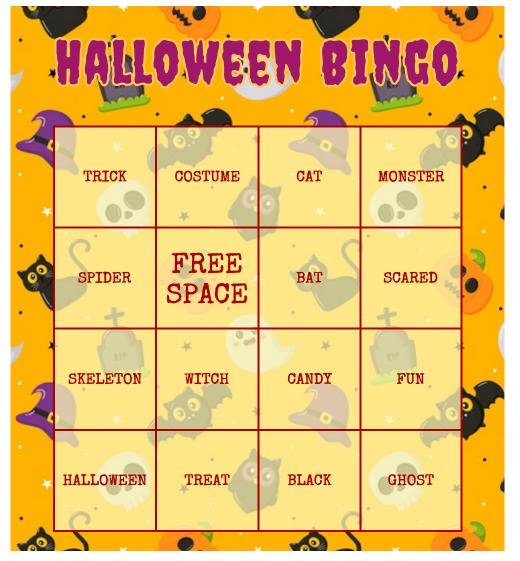


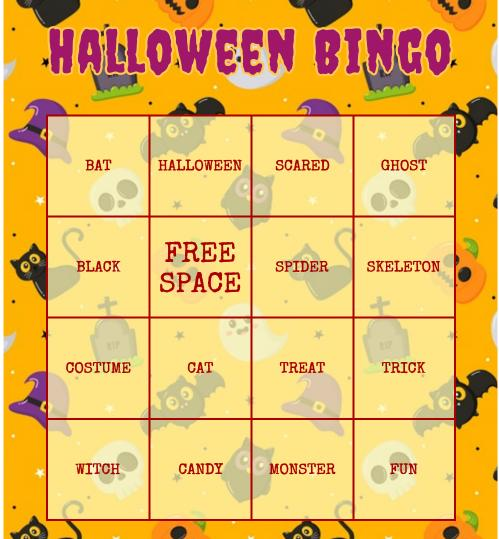


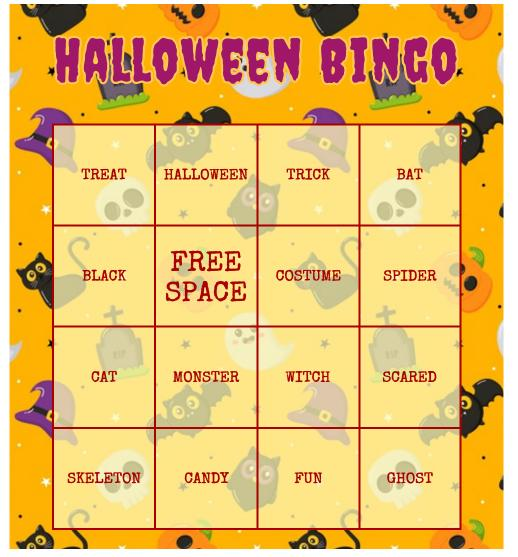


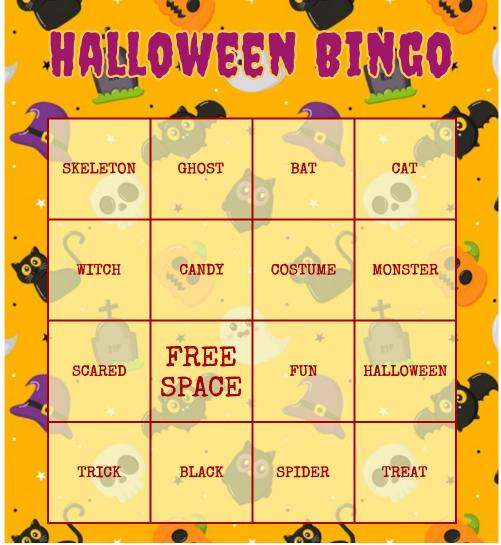


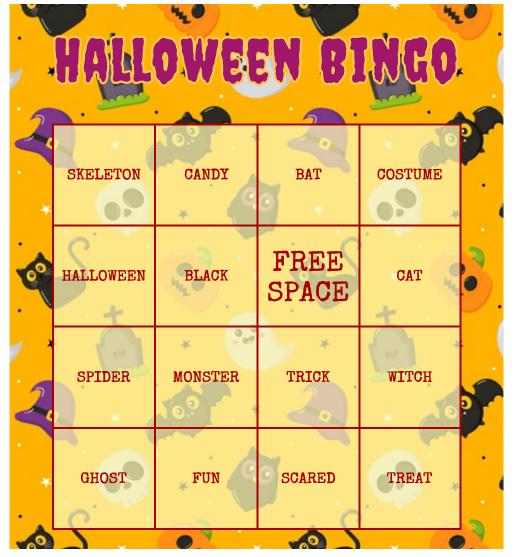




















You'll love these too!





Get UNLIMITED ASL Resources Now!



Let us make your worksheets! Pick a plan and start accessing ASL Resources

About the Author

Cynthia Long is a Nationally Certified Interpreter and the founder of Sign Baby Sign LLC. She has extensive experience homeschooling and interpreting in the classroom for primary, secondary, and post-secondary levels; she is dedicated to providing ASL teaching resources to schools and families across the U.S. All of the ASL resources on <u>ASLTeachingResources.com</u> are developed from years of experience in educational systems as a Nationally Certified ASL Interpreter.



By downloading, you agree to the terms of use:



You may

- For personal use
- For your classroom and/or students (ONLY)
- Purchase multiple licenses to share with colleagues
- Become a member to get more ASL resources

You may not

- Post this item on a personal, classroom or district website
- Copy or modify any part to offer to others for free or paid
- Copy or give to other teachers or colleagues

Feedback

Remember to leave feedback on your purchases to help others know the quality of this product.

Membership saves you money.



https://aslteachingresources.com/member-info https://aslteachingresources.com/sign-club



Member Benefits:

For Individuals & Schools

- Core-Content Worksheets
- Lesson Plan Books
- Flash Cards & Label Cards
- Wall Charts
- Dice & Other Games
- ASL Word of the Day Podcast
- Sign Club Series

- Online Video Dictionary
- Online ASL Courses
- Professional Development
- DIY Projects
- ASL Gift Shop
- Sight Words
- And more...Everything is ASL!

Subscribe: Search for "ASL Teaching Resources"

Podcast YouTube TikTok

Facebook ASL Courses Twitter

Pinterest Sign Club <u>Instagram</u>

CLICK - PRINT - Teach

See our Amazon books! amazon https://amzn.to/3Gv2wqq

A note from the founder: Our ASL Resources promote a successful learning

experience that is both educational and fun. Whether you're using it for differentiation, extension activities or just for fun, become a member today and start saving hours of prep time. We have everything you need!

Happy Signing! Cynthia F. Long, Founder SignBabySign, LLC ASLTeachingResources.com

