

Terms of Use: Your purchase includes personal and classroom use. If another person would like to have use this product, please direct them to our site to purchase their own copy. This product is not for commercial use.

3- Easy Steps

Save the link as a copy to share with your students.
 Follow the directions on the slides.

3. Have fun!







For directions, hover over the image for the play button to appear. Click play.



Color Spinner

Spinners are a FUN way to randomly pick signs, making reviewing time a blast while getting your students engaged.

These spinners are used in PowerPoint and can be presented online or in your classroom even without the internet.

Choose the level of learning to challenge your students from the 4 different spinners.

This resource includes:

- 8 Full color spinners
- 4 different levels of challenge
- 12 words in English
- 12 words in Sign Language





Directions:

- 1. Click "Slideshow"
- 2. Select your spinner
- 3. Click "Play from current slide"
 - 4. Click the wheel to start
 - 5. Click the wheel to stop





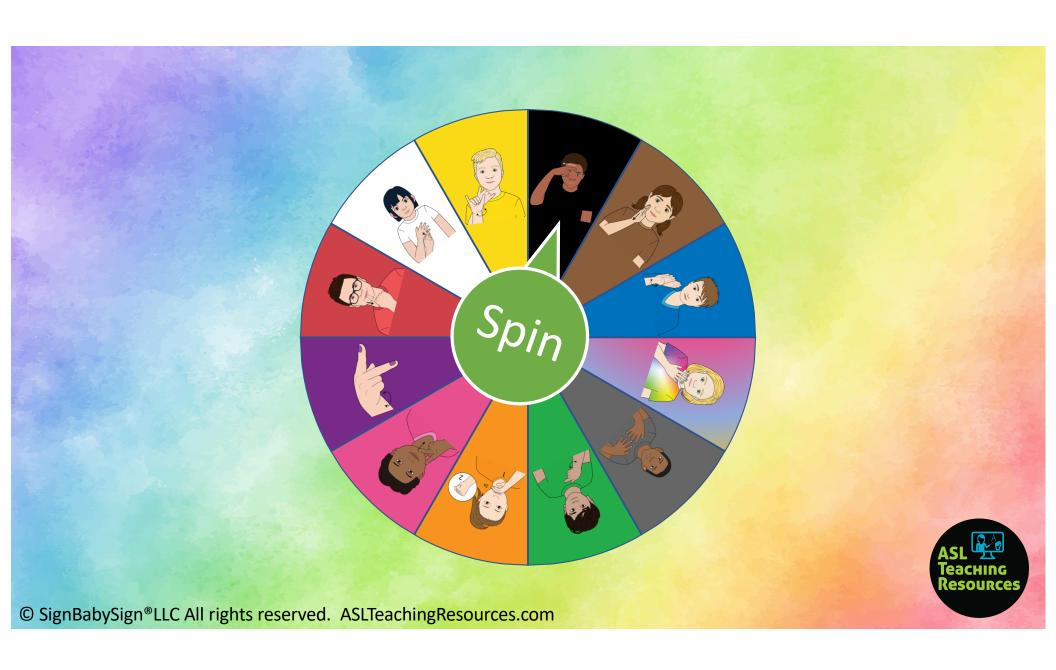
These 2 spinners are great for those just learning their colors and signs for them.


Answers are given for the child to choose the correct one.









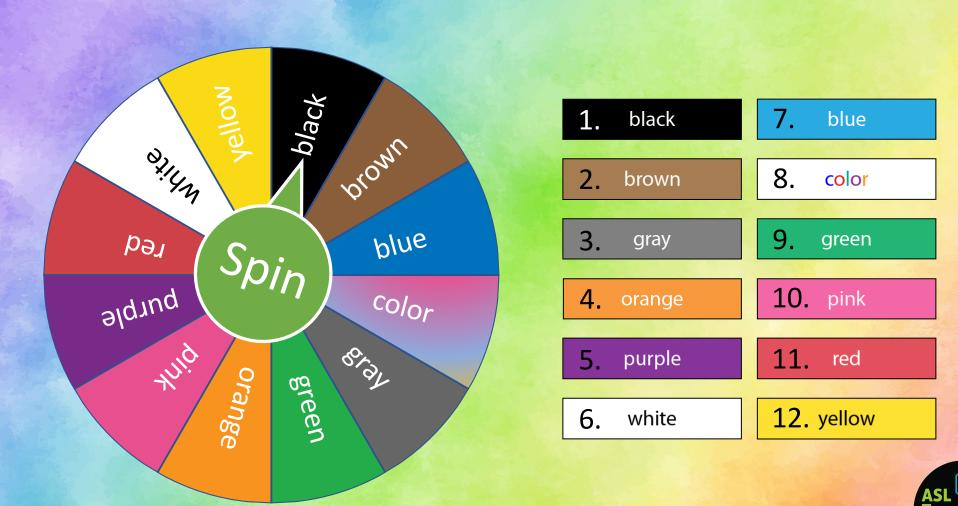


Level 1: Easy

These 2 spinners are great for those just learning their colors and signs for them.

Answers are given for the child to choose the correct one.









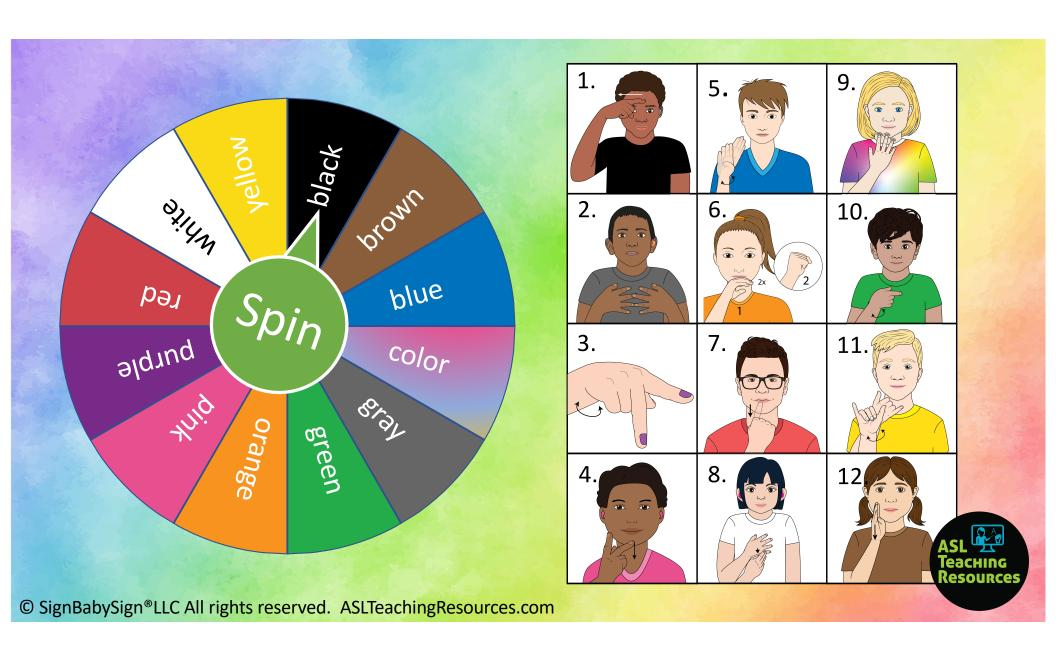





These 2 spinners are great for students who have awareness of their colors and signs for them.

Answers are hinted at for the child to choose the correct one.











Level 3: Hard

These 2 spinners are great for those can recognize the spelling of colors and its signs. The student will need to be able to read to be successful.

Answers and hints are not given at this level.







1. black

7. green

2. gray

8. purple

3. color

9. orange

4. yellow

10. pink

5. brown

11. red

6. blue

12. white

