# St. Patrick's Day Flashcards



More Lesson Worksheets here.





Get more ASL free with membership here.



# St. Patrick's



View videos with QR code.

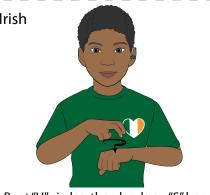
#### Name



Rotate "C"s down until they meet in the middle.







Bent "V" circles then lands on "S" hand.



"G" hand pulls up to a close to make pointy ears.



At chin twist middle finger outward.



1. Fingerspell March. 2. Twist at wrist(2x).



"C"s outline a bowl shape. Then sign GOLD.



Draw a rainbow in the air left to right.



Trace a shamrock shape.



2. Move "D" to land on other arm.



"C" facing inward, slides down chest.

# St. Patrick's



View videos with QR code.

#### Name



# St. Patrick's



View videos with QR code.

#### Name






View videos with QR code.

#### Name








I Irish







March 17th







Shamrock



St. Patricks Day





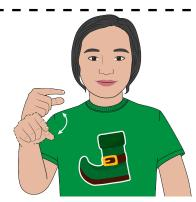


View videos with QR code.

#### Name



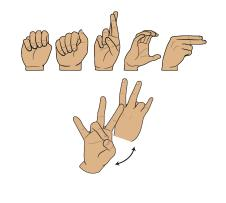

























View videos with QR code.

#### Name



























View videos with QR code.

#### Name





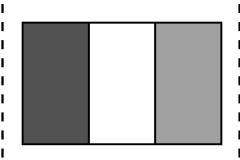
View videos with QR code.

#### Name




























#### Click on Images











You'll love these too!

https://bit.ly/MoreASL



### Get UNLIMITED ASL Resources Now!



Let us make your worksheets!
Pick a plan and start accessing ASL Resources

#### **About the Author**

Cynthia Long is a Nationally Certified Interpreter and the founder of Sign Baby Sign LLC. She has extensive experience homeschooling and interpreting in the classroom for primary, secondary, and post-secondary levels and she is dedicated to providing ASL teaching resources to schools and families across the U.S. All of the ASL resources on <u>ASLTeachingResources.com</u> are developed from years of experience in educational systems as a Nationally Certified ASL Interpreter.



#### By purchasing, you agree to the terms of use:



#### You may

- For personal use
- Make copies for your classroom, children, or personal use
- Purchase multiple licenses or additional products to share
- Become a member to get more ASL resources

#### You may not

- Post this item on a personal or district website (contact us for permission)
- Modify any part to offer to others for free or paid
- Copy or give to other teachers or colleagues

#### **Feedback**

Remember to leave feedback on your purchases to help others know the quality of this product.

Membership saves you money.



bit.ly/SignClub bit.ly/ASLMemberships



#### Member Benefits:

#### For Individuals & Schools

- Core-Content Worksheets
- Lesson Plan Books
- Flash Cards & Label Cards
- Wall Charts
- Dice & Other Games
- ASL Word of the Day Podcast
- Sign Club Series

- Online Video Dictionary
- Online ASL Courses
- Professional Development
- DIY Projects
- ASL Gift Shop
- Sight Words
- And more...Everything is ASL!

#### Subscribe: Search for "ASL Teaching Resources"

**Podcast** YouTube TikTok

Facebook Learn ASL **ASL Books** 

Pinterest Sign Club <u>Instagram</u>

CLICK - PRINT - Teach

See our Amazon books!

amazon https://amzn.to/3Gv2wgg

A note from the founder: Our ASL Resources promote a successful learning

experience that is both educational and fun. Whether you're using it for differentiation, extension activities or just for fun, become a member today and start saving hours of prep time. We have everything you need!

Happy Signing! Cynthia F. Long, Founder SignBabySign, LLC ASLTeachingResources.com