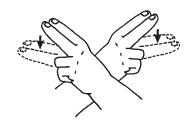
Easter ASL Mazes


14 pages Sign Language supported fun.

- Wall chart
- Coloring sheet
- Puzzles
- Exercise resource










More Easter ASL resources on our site.

ASTeachingResources.com/product-category/asl-online-courses/


ASLTeachingResources.com









Name Date How to sign rabbit. Fingers on both hands flap 2x. **START FINISH**







Name Date START How to sign rabbit. Fingers on both hands flap 2x. **FINISH** Find the path that gets to the carrot.

Help the rabbit get to his carrot by coloring the boxes 1 - 15.

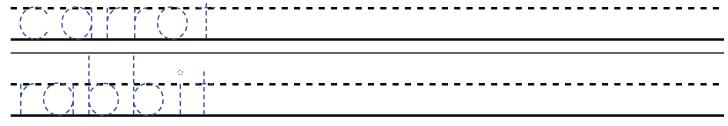
			38	24	78	28	80			
5		2"	1	2	3	4	6			
E		3	79	16	27	5	7			
1 -	3211	10">	9	8	7	6	13 M 2x			
57	42	11	33	45	46ppppp	14	9			
3	26	12 1 2x	8	65	3					
4	5	13 A 12x	14	151						
74	72	73	16 11	17	You did it! Now practice writing.					

Help the rabbit get to his carrot by coloring the boxes 1 - 21.

				2	78	28	80	48	98	
			79	3		5	6	58	90	
			1	4 1999	3	27	7	29	30	
31	32	33	34	5	6	7	8	39	40	
41	42	43	44	45,444	46	47,111	9	49	50	
88	26	53	1417	13	12 1 2×	11	10"	59	60	
61	62	63	15	14	66	67	68	69	70	
74	72	73	16 11	15	18	77	You did it! Now write a sentence about the rabbit.			
81	82		17	16	19	20				
91	64	93	18	19	20	21				


Help the rabbit get to his carrot by coloring the boxes 1 - 15.

Г		\	38	24	78	28	80		
5		24	1	2	3	4	6		
E		3	79	16	27	5	7		
1	32	10	9	8	7	6	13		
57	42	11	33	45	46 14 9				
3	26	12	8	65					
4	5	13	14	15					
74	72	73	16	17	You did it! Now practice writing.				



Help the rabbit get to his carrot by coloring the boxes 1 - 21.

			1	2	78	28	80	48	98	
			79	3	4	5	6	58	90	
		1	4	3	27	7	29	30		
31	32	33	34	5	6	7	8	39	40	
41	42	43	44	45	46	47	9	49	50	
88	26	53	14	13	12	11	10	59	60	
61	62	63	15	14	66	67	68	69	70	
74	72	73	16	15	18	77	You did it! Now write a			
81	82	83	17	16	19	20				
91	64	93	18	19	20	21				



This page is for the Easter Sign Club exericse video found in our online courses. E D


Copyright 2020 SignBabySign®LLC All rights reserved. ASLTeachingResources.com

START WITH CONFIDENCE!

GET THE GUIDE



- **WHAT TO DO**
- **WHERE TO START**
- **PLAN OF ACTION**



Yes! I want this!



bit.ly/pro-sltips



JOIN the ASLTR Community

- Stay up to date with ASL support
- Get FREE resources and coupons





https://bit.ly/asl-update

Let us make your worksheets! Pick a plan and start accessing ASL Resources

About the Author

Cynthia Long is a Nationally Certified Interpreter and the founder of Sign Baby Sign LLC. She has extensive experience homeschooling and interpreting in the classroom for primary, secondary, and post-secondary levels and she is dedicated to providing ASL teaching resources to schools and families across the U.S. All of the ASL resources on <u>ASLTeachingResources.com</u> are developed from years of experience in educational systems as a Nationally Certified ASL Interpreter.



By purchasing, you agree to the terms of use:



You may

- For personal use
- Make copies for your classroom, children, or personal use
- Purchase multiple licenses or additional products to share
- Become a member to get more ASL resources

You may not

- Post this item on a personal or district website (contact us for permission)
- Modify any part to offer to others for free or paid
- Copy or give to other teachers or colleagues

Feedback

Remember to leave feedback on your purchases to help others know the quality of this product.

Membership saves you money.



https://bit.ly/aslinfo



Member Benefits:

For Individuals & Schools

- Core-Content Worksheets
- Lesson Plan Books
- Flash Cards & Label Cards
- Wall Charts
- Dice & Other Games
- ASL Word of the Day Podcast
- Sign Club Series

- Online Video Dictionary
- Online ASL Courses
- Professional Development
- DIY Projects
- ASL Gift Shop
- Sight Words
- And more...Everything is ASL!



More Sign Language! bit.ly/MoreASL



CLICK - PRINT - Teach

See our Amazon books!



https://amzn.to/3Gv2wqq

A note from the founder: Our ASL Resources promote a successful learning

experience that is both educational and fun. Whether you're using it for differentiation, extension activities or just for fun, become a member today and start saving hours of prep time. We have everything you need!



Happy Signing!

Cynthia F. Long, Founder
SignBabySign, LLC
ASLTeachingResources.com