
Foll Counting 1-12 ASLTeaching Resources.com

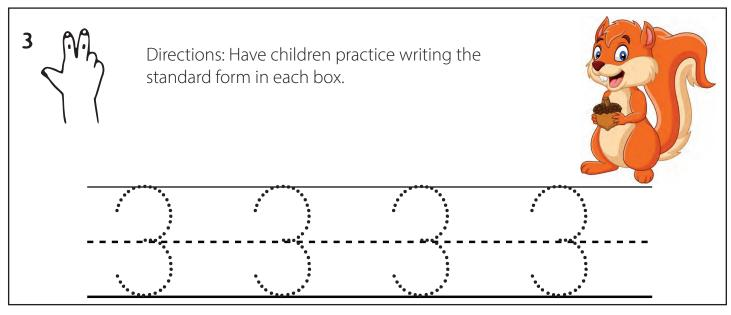
In this lesson, your students will be guided with sign language while practicing writing numbers in standard and word form. Print 2 to a page and put together as a book.


This book belongs to

Sample


Directions for the 3 sections of learning.










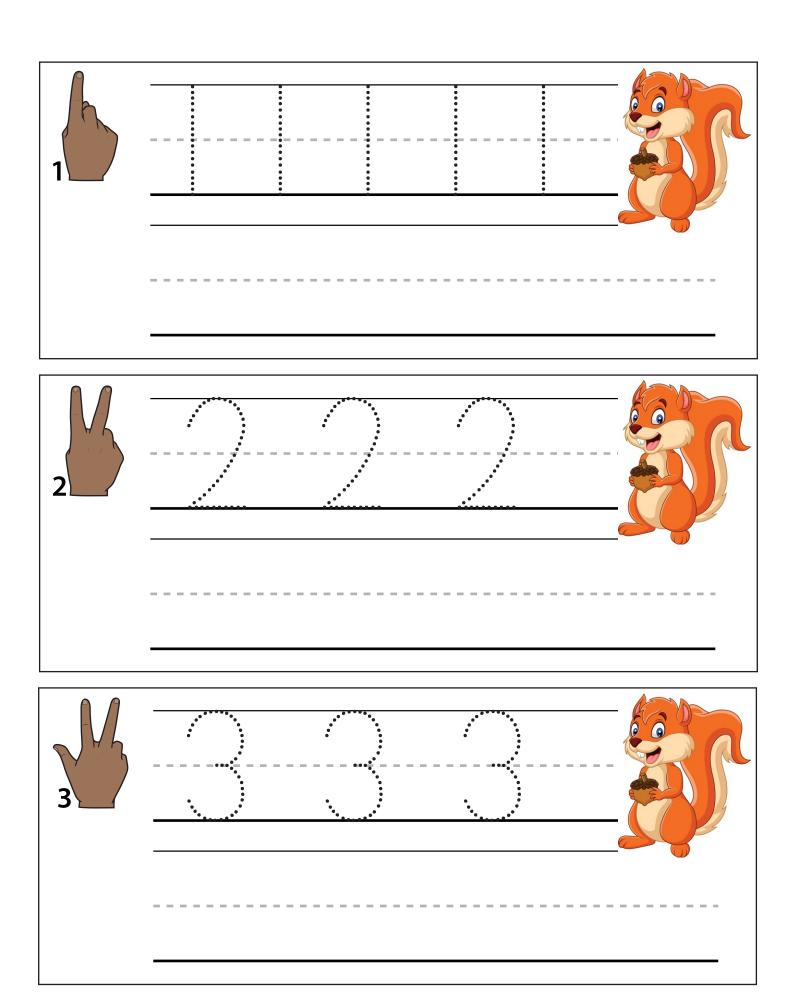
Directions: Cut acorns for children to use for counting.




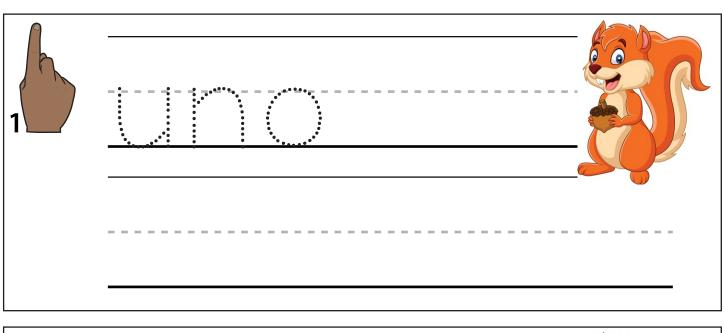


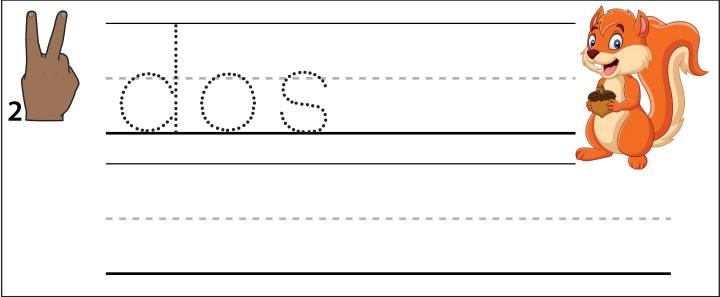















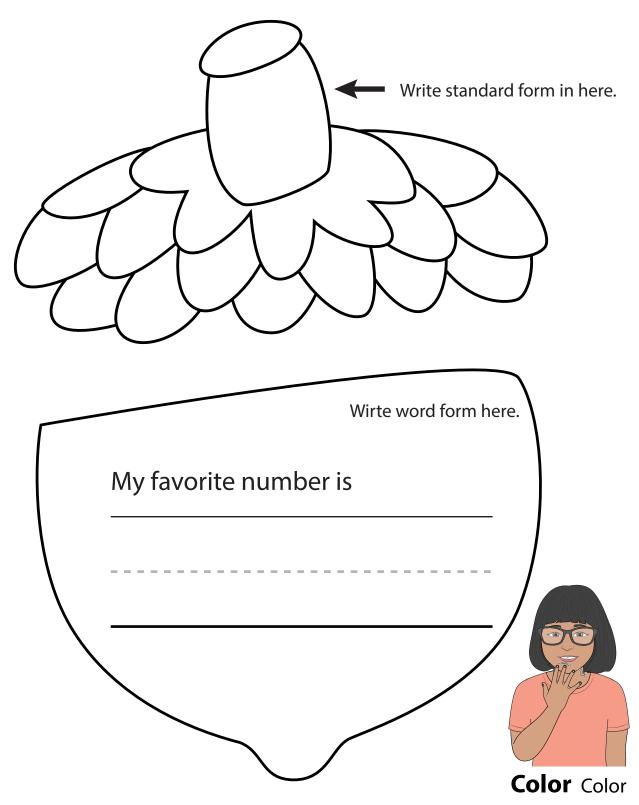
Name Date

Directions: Color the squirrel.



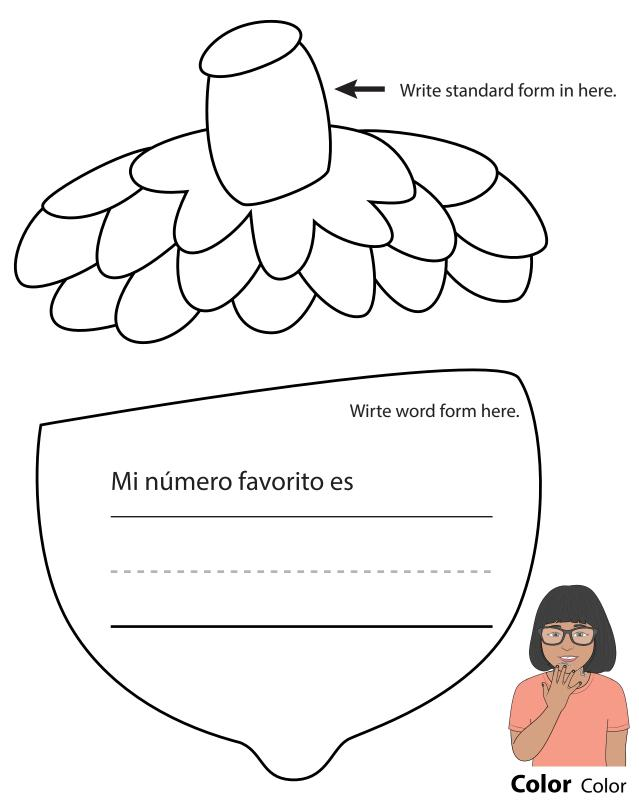
Name Date

Directions: Color and cut out. Put the acorn together by gluing to construction paper. Write your favorite number in the acorn.

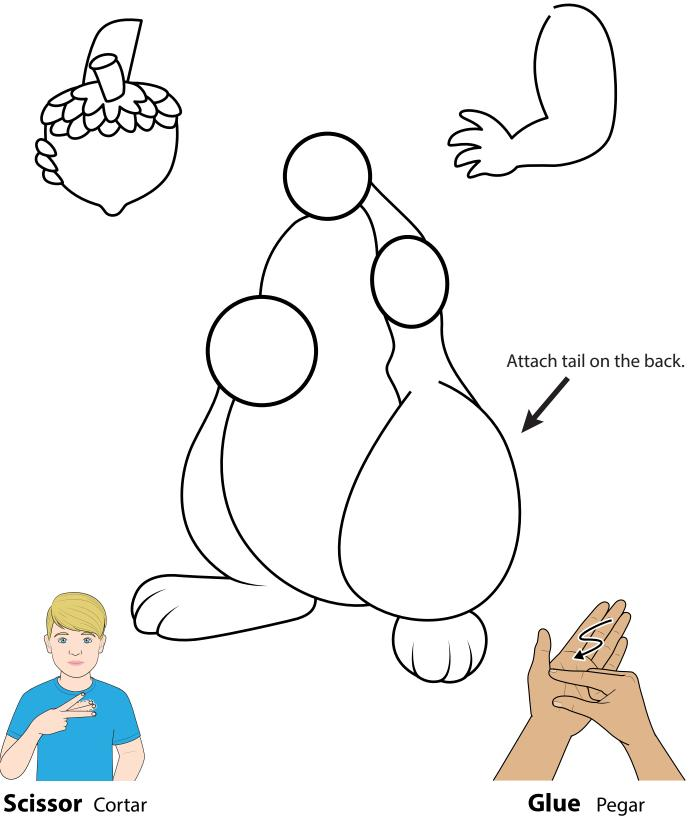


Name Date

Directions: Color and cut out. Put the acorn together by gluing to construction paper. Write your favorite number in the acorn.



Directions: Color, cut, and put glue in the circles and attach to make Mr. Squirrel.



Directions: Color, cut, and put glue in the circles and attach to make Mr. Squirrel.



Fall Counting 1-12



Get the **full lesson here**Numbers 1-12

OR

Get this and hundreds more Sign Language resources with membership.

Membership gives you access to hundreds of **ASL teaching tools**.



We give you all the tools necessary to succeed whether you know sign or not.

Pre-K Curriculum



Language Targets



English



Sign Language



Spanish

SCAN



What's Included

- Theme lessons
- Literacy
- Writing
- **Math**
- **Colors**
- **Videos library**
- **Book lists**
- Lessons include
 - Flashcards
 - Worksheets
 - Game Ideas
 - Play-based Ideas
 - & Much More

bit.ly/teaching-prek



Click on Images









Check these out!





Choose from hundreds of low-prep ASL resources.



Let us make your worksheets! Pick a plan and start accessing ASL Resources

About the Author

Cynthia Long is a Nationally Certified Interpreter and the founder of Sign Baby Sign LLC. She has extensive experience homeschooling and interpreting in the classroom for primary, secondary, and post-secondary levels and she is dedicated to providing ASL teaching resources to schools and families across the U.S. All of the ASL resources on <u>ASLTeachingResources.com</u> are developed from years of experience in educational systems as a Nationally Certified ASL Interpreter.



By purchasing, you agree to the terms of use:



You may

- For personal use
- Make copies for your classroom, children, or personal use
- Purchase multiple licenses or additional products to share
- Become a member to get more ASL resources

You may not

- Post this item on a personal or district website (contact us for permission)
- Modify any part to offer to others for free or paid
- Copy or give to other teachers or colleagues

Feedback

Remember to leave feedback on your purchases to help others know the quality of this product.

Membership saves you money.



https://bit.ly/aslinfo



Member Benefits:

For Individuals & Schools

- Core-Content Worksheets
- Lesson Plan Books
- Flash Cards & Label Cards
- Wall Charts
- Dice & Other Games
- ASL Word of the Day Podcast
- Sign Club Series

- Online Video Dictionary
- Online ASL Courses
- Professional Development
- DIY Projects
- ASL Gift Shop
- Sight Words
- And more...Everything is ASL!

More Sign Language!

bit.ly/MoreASL



CLICK - PRINT - Teach

See our Amazon books!

https://amzn.to/3Gv2wqq



A note from the founder: Our ASL Resources promote a successful learning

experience that is both educational and fun. Whether you're using it for differentiation, extension activities or just for fun, become a member today and start saving hours of prep time. We have everything you need!



Happy Signing! Cynthia F. Long, Founder SignBabySign, LLC ASLTeachingResources.com