Level: Pre-K, K, 1

Category: My First Signs 2 Activity Book

Topics: Directions, Communication

Materials: coloring utensils, glue, cups, popsicles sticks

Where are you?

Color and draw yourself in your two favorite rooms.

Craft: Make a pop-up puppet out of a cup.

Game: Play Hide-N-Seek with things.

Idea: Pick one object to hide. Each time someone finds

it, that person gets to hide the object again. Game can continue all day.

Example

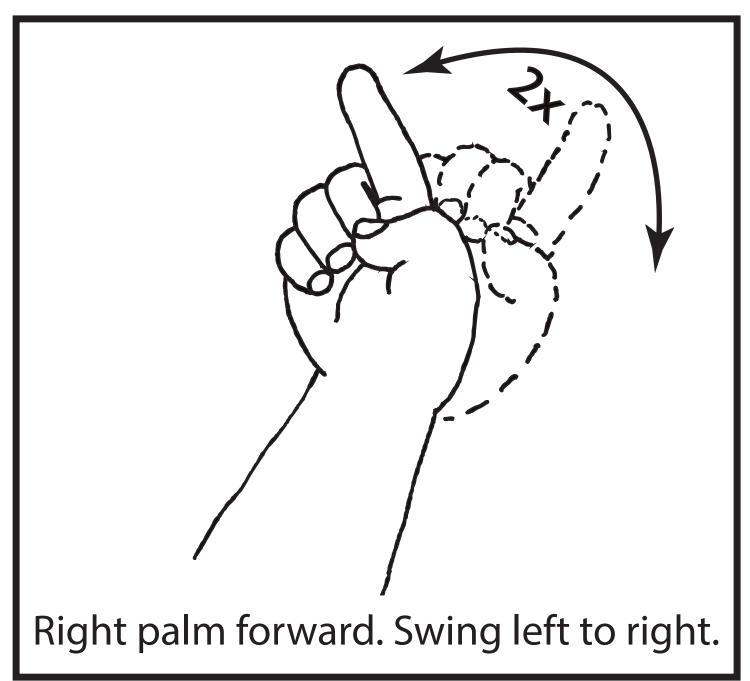


Click image for video.

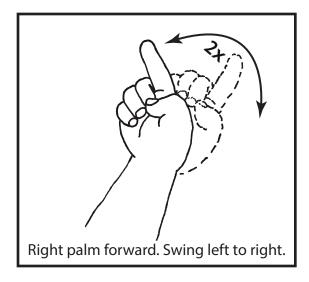
Right palm forward. Swing left to right.




www.SignBabySign.org®



Name Date



Where are you? Color and draw yourself in your two favorite rooms.

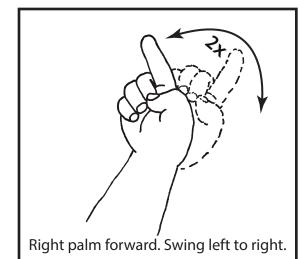



Where are you? Color and draw yourself in your two favorite rooms.

Craft: Make a pop-up puppet out of a cup.

Game: Play Hide-N-Seek with things.

Idea: Pick one object to hide. Each time someone finds it, that person gets to hide the object again. Game can continue all day.





Other ASL products: (American Sign Language)

- ✓ Free "Word of the Week"
- ✓ Free Activity sheets
- ✓ Teacher ASL Lesson Plans
- ✓ Free online Dictionary
- ✓ Free Hospital resources
- ✓ Flash Cards-printable
- ✓ Dice Games-printable
- ✓ ASL Book Series
- ✓ Memberships

- ✓ Bookmarks: ABC, 1-10
- ✓ Embroidered Hand Towels
- ✓ Family Car Decals
- ✓ "I Love You" Iron-on Patches
- ✓ Printable: T-shirts, Crafts, Cards
- ✓ Everything is ASL!

Subscribe @

- www.YouTube.com/SignBabySign
- www.Twitter.com/SignBabySign2me
- www.Pinterest.com/SignBabySign
- www.Vimeo.com/SignBabySign
- www.FaceBook/SignBabySign
- iTunes Podcast: ASL Word of the Day



A note from the author:

I love sign language! I believe in the many benefits it has to offer. You must too since you bought this book. Let's get started one word at a time. This book series is designed with the tools you need for a successful learning experience that is both educational and fun.



Cynthia F Long, Founder

I'd love to hear from you. We want to highlight your child any chance we can. Send us feedback (on our contact page), ideas, and upload a photo or video of your child/class learning new signs @

http://www.signbabysign.org/contact-us.php