Level: Pre-K, K

Category: Emotions Activity Book

Topics: Bedtime, Emotions

Materials: coloring utensils, felt, scissors, string

Fingers on chest. Slump downward

to end with side of palm on chest.


Color then circle what you do before bed.

Craft: Make a sleep mask out of felt.

Game: Yawn. Sit in circle. One person yawns. Count the children that yawn. Make up your own rules from here.

Idea: Discuss favorite bedtime routines.

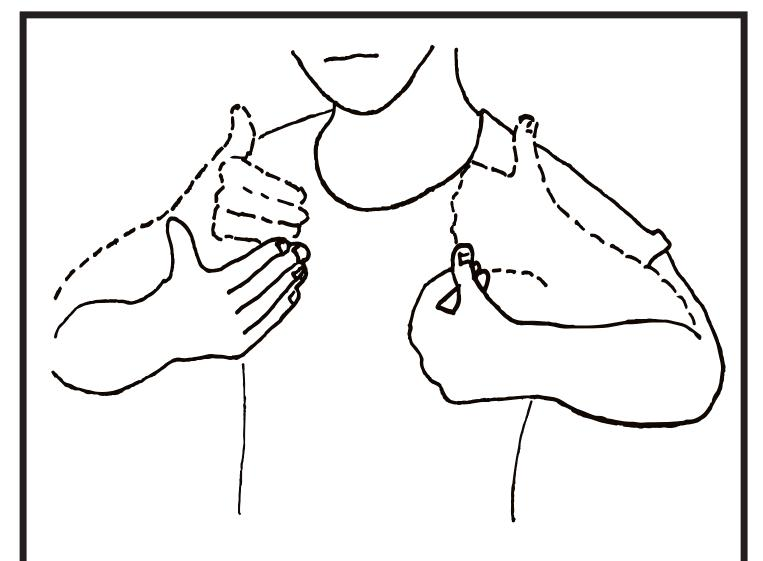
Example



Click image for video.



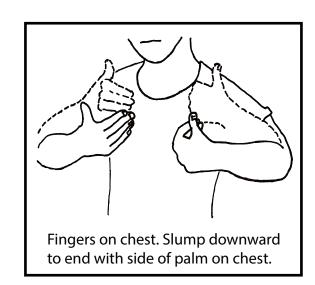
www.SignBabySign.org®




Fingers on chest. Slump downward to end with side of palm on chest.

Name Date

Color then circle what you do before bed.



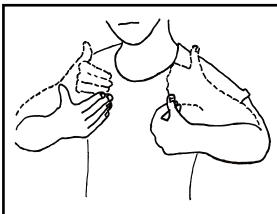


Color then circle what you do before bed.


Craft: Make a sleep mask out of felt.

Game: Yawn. Sit in circle. One person yawns. Count the children that yawn. Make up your own rules from here.

Idea: Discuss favorite bedtime routines.



Fingers on chest. Slump downward to end with side of palm on chest.



Other ASL products: (American Sign Language)

- ✓ Free "Word of the Week"
- ✓ Free Activity sheets
- ✓ Teacher ASL Lesson Plans
- ✓ Free online Dictionary
- ✓ Free Hospital resources
- ✓ Flash Cards-printable
- ✓ Dice Games-printable
- ✓ ASL Book Series
- ✓ Memberships

- ✓ Bookmarks: ABC, 1-10
- ✓ Embroidered Hand Towels
- ✓ Family Car Decals
- ✓ "I Love You" Iron-on Patches
- ✓ Printable: T-shirts, Crafts, Cards
- ✓ Everything is ASL!

Subscribe @

- www.YouTube.com/SignBabySign
- www.Twitter.com/SignBabySign2me
- www.Pinterest.com/SignBabySign
- www.Vimeo.com/SignBabySign
- www.FaceBook/SignBabySign
- iTunes Podcast: ASL Word of the Day



A note from the author:

I love sign language! I believe in the many benefits it has to offer. You must too since you bought this book. Let's get started one word at a time. This book series is designed with the tools you need for a successful learning experience that is both educational and fun.



Cynthia F Long, Founder

I'd love to hear from you. We want to highlight your child any chance we can. Send us feedback (on our contact page), ideas, and upload a photo or video of your child/class learning new signs @

http://www.signbabysign.org/contact-us.php