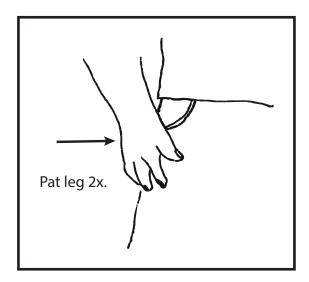
Level: Pre-K, K

Category: Animals Activity Book

Topics: Size, Animals, Pets

Materials: coloring utensils, string, craft beads




Lets learn sizes! Color the picture. Match the dog to the bowl of its size.

Craft: Make a bracelet with small, medium, and large beads.

Game: Play "Mother May I" with dog commands. Idea: Set up stations with items of different sizes to reinforce learning small, medium, and large.

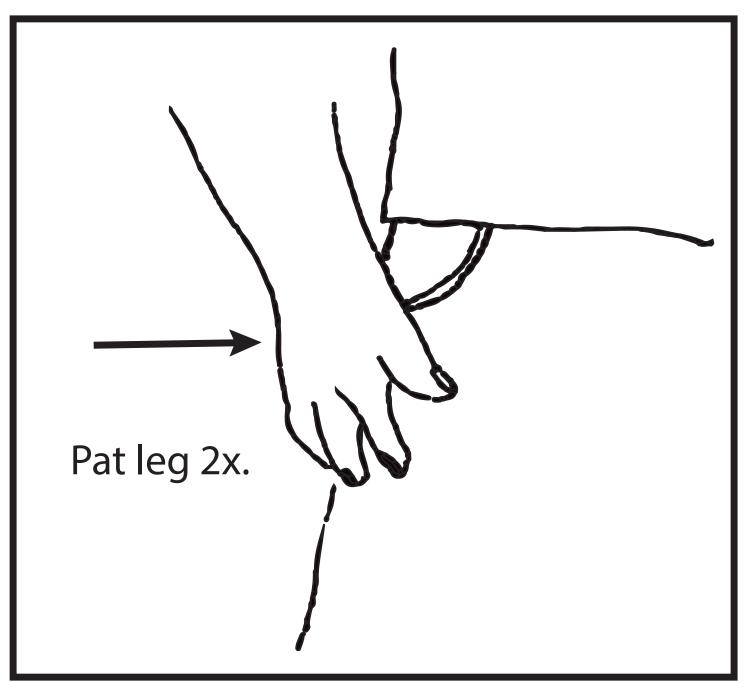
Example



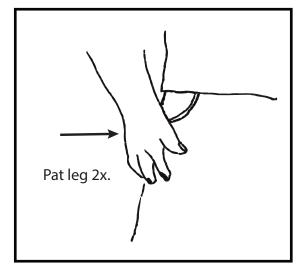
Click image for video.




www.SignBabySign.org®



Name Date



Lets learn sizes! Color the picture. Match the dog to the bowl of its size.

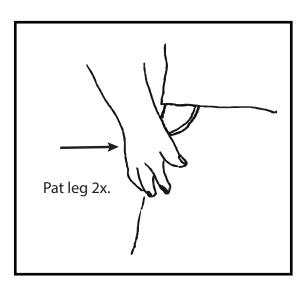



Lets learn sizes! Color the picture. Match the dog to the bowl of its size.

Craft: Make a bracelet with small, medium, and large beads.

Game: Play "Mother May I" with dog commands.

Idea: Set up stations with items of different sizes to reinforce learning small, medium, and large.





Other ASL products: (American Sign Language)

- ✓ Free "Word of the Week"
- ✓ Free Activity sheets
- ✓ Teacher ASL Lesson Plans
- ✓ Free online Dictionary
- ✓ Free Hospital resources
- ✓ Flash Cards-printable
- ✓ Dice Games-printable
- ✓ ASL Book Series
- ✓ Memberships

- ✓ Bookmarks: ABC, 1-10
- ✓ Embroidered Hand Towels
- ✓ Family Car Decals
- ✓ "I Love You" Iron-on Patches
- ✓ Printable: T-shirts, Crafts, Cards
- ✓ Everything is ASL!

Subscribe @

- www.YouTube.com/SignBabySign
- www.Twitter.com/SignBabySign2me
- www.Pinterest.com/SignBabySign
- www.Vimeo.com/SignBabySign
- www.FaceBook/SignBabySign
- iTunes Podcast: ASL Word of the Day



A note from the author:

I love sign language! I believe in the many benefits it has to offer. You must too since you bought this book. Let's get started one word at a time. This book series is designed with the tools you need for a successful learning experience that is both educational and fun.



Cynthia F Long, Founder

I'd love to hear from you. We want to highlight your child any chance we can. Send us feedback (on our contact page), ideas, and upload a photo or video of your child/class learning new signs @

http://www.signbabysign.org/contact-us.php