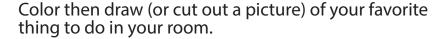
Level: Pre-K, K, 1, 2

Category: School Days Activity Book **Topics:** Personal Space, Health, Room

Materials: crayons, color tissue, wax paper




Craft: Make stain glass art for your windows. Use color tissue on wax paper.

Game: Scavenger hunt for items in the room.

Idea: Next time you clean your room, give some of your toys to those in need.

Example

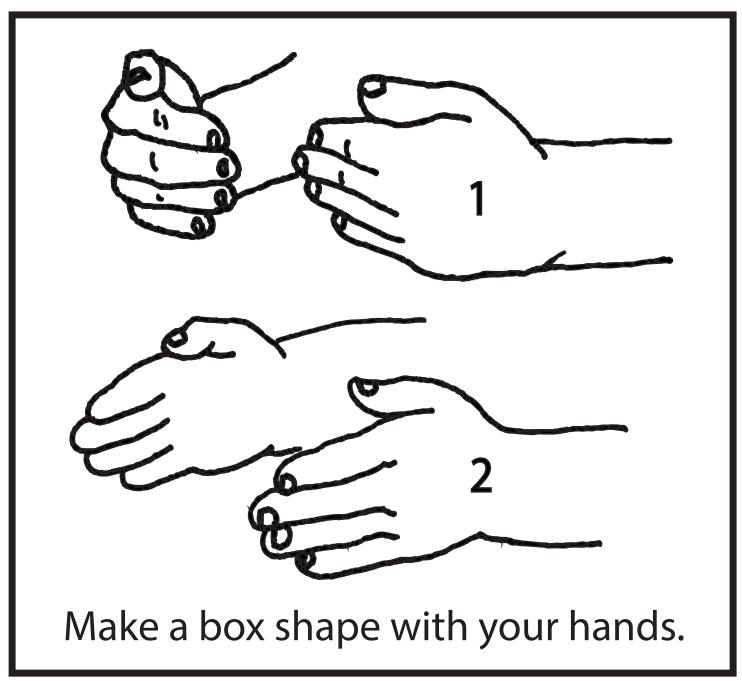


Make a box shape with your hands.

Click image for video.

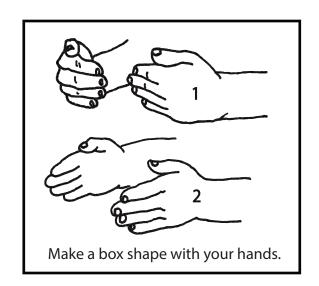



www.SignBabySign.org®



Name Date

Color then draw (or cut out a picture) of your favorite thing to do in your room.



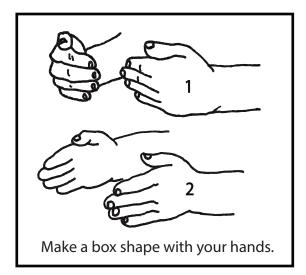



Color then draw (or cut out a picture) of your favorite thing to do in your room.

Craft: Make stain glass art for your windows. Use color tissue on wax paper.

Game: Scavenger hunt for items in the room.

Idea: Next time you clean your room, give some of your toys to those in need.





Other ASL products: (American Sign Language)

- ✓ Free "Word of the Week"
- ✓ Free Activity sheets
- ✓ Teacher ASL Lesson Plans
- ✓ Free online Dictionary
- ✓ Free Hospital resources
- ✓ Flash Cards-printable
- ✓ Dice Games-printable
- ✓ ASL Book Series
- ✓ Memberships

- ✓ Bookmarks: ABC, 1-10
- ✓ Embroidered Hand Towels
- ✓ Family Car Decals
- ✓ "I Love You" Iron-on Patches
- ✓ Printable: T-shirts, Crafts, Cards
- ✓ Everything is ASL!

Subscribe @

- www.YouTube.com/SignBabySign
- www.Twitter.com/SignBabySign2me
- www.Pinterest.com/SignBabySign
- www.Vimeo.com/SignBabySign
- www.FaceBook/SignBabySign
- iTunes Podcast: ASL Word of the Day



A note from the author:

I love sign language! I believe in the many benefits it has to offer. You must too since you bought this book. Let's get started one word at a time. This book series is designed with the tools you need for a successful learning experience that is both educational and fun.



Cynthia F Long, Founder

I'd love to hear from you. We want to highlight your child any chance we can. Send us feedback (on our contact page), ideas, and upload a photo or video of your child/class learning new signs @

http://www.signbabysign.org/contact-us.php