Level: Pre-K, K

Category: Food Activity Book

Topics: Food, Halloween, Emotions, Holiday

Materials: coloring utensils, paper bag, ball, hollow

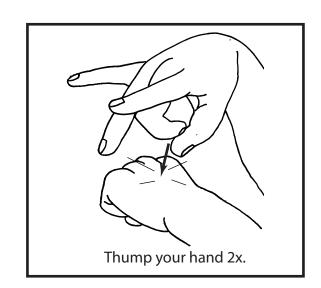
pumpkin

Color the pumpkin of how you feel. Trace the words.


Craft: Make a paper bag pumpkin.

Game: Drop or toss a ball in a pumpkin.

Idea: Discuss with the children about feelings.



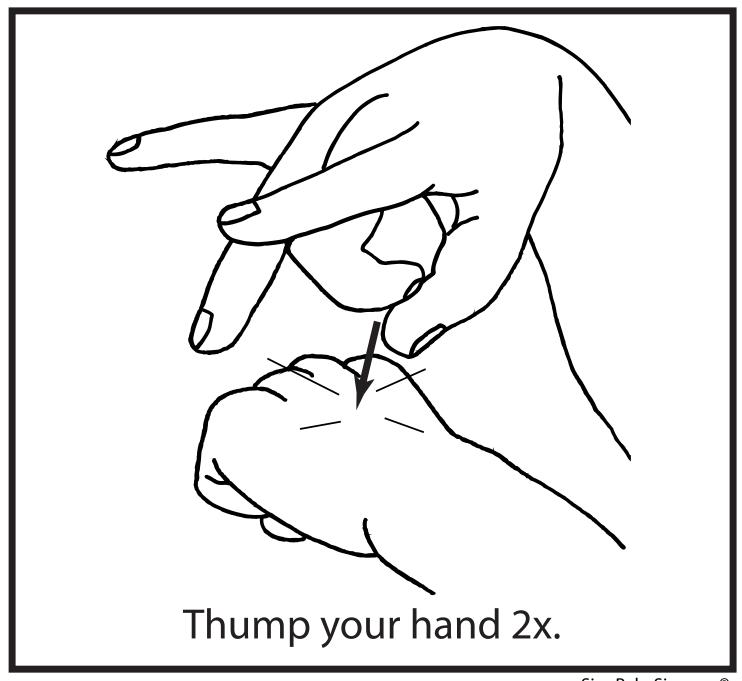
### Example



Click image for video.



www.SignBabySign.org®



Name Date

Color the pumpkin of how you feel. Trace the words.





Color the pumpkin of how you feel. Trace the words.

Craft: Make a paper bag pumpkin.

Game: Drop or toss a ball in a pumpkin.

Idea: Discuss with the children about feelings.





## Click on Images











You'll love these too!

bit.ly/MoreASL

## WHO IS THIS FOR?

Teachers

Speech Therapist

Professionals

Parents

Homeschool

Students

· YOU!



Q: Can I read more information about the class and see a sample?

A: Sure. Here's the link.
https://aslteachingresources.com/product/learn-asl-60-days-courses-1-5/

Q: What if I can't make it to all the classes?

A: No worries, it's all online.

Q: Can I use this for professional development?

A: On completion of the course, you'll get a 15-hour certificate to use for PD.

Q: Can I use a PO (purchase order)?

A: Yes. Fill the form out here.

https://aslteachingresources.com/purchase-orders/

Learn ASL Part 1



## **Topics You'll Learn**

- History
- Modes
- Handshapes
- ABCs
- New vocabulary each week
- Numbers 1-30
- Facial expressions
- Yes/No questions
- WH Questions
- Fingerspelling
- Non-manual/facial expressions
- Parameters
- Personification
- Pronouns
- Possessive
- Negation
- Syntax
- Suffix, prefix, adverbs
- Introduce yourself in sign
- Get a deaf person's attention
- Meet a deaf person
- And yes, there's more....

https://bit.ly/Learn-ASL



## Choose from hundreds of low-prep ASL resources.



## Let us make your worksheets! Pick a plan and start accessing ASL Resources

## **About the Author**

Cynthia Long is a Nationally Certified Interpreter and the founder of Sign Baby Sign LLC. She has extensive experience homeschooling and interpreting in the classroom for primary, secondary, and post-secondary levels and she is dedicated to providing ASL teaching resources to schools and families across the U.S. All of the ASL resources on <u>ASLTeachingResources.com</u> are developed from years of experience in educational systems as a Nationally Certified ASL Interpreter.



## By purchasing, you agree to the terms of use:



### You may

- For personal use
- Make copies for your classroom, children, or personal use
- Purchase multiple licenses or additional products to share
- Become a member to get more ASL resources

### You may not

- Post this item on a personal or district website (contact us for permission)
- Modify any part to offer to others for free or paid
- Copy or give to other teachers or colleagues

## **Feedback**

Remember to leave feedback on your purchases to help others know the quality of this product.

Membership saves you money.



https://bit.ly/aslinfo



### **Member Benefits:**

## For Individuals & Schools

- Core-Content Worksheets
- Lesson Plan Books
- Flash Cards & Label Cards
- Wall Charts
- Dice & Other Games
- ASL Word of the Day Podcast
- Sign Club Series

- Online Video Dictionary
- Online ASL Courses
- Professional Development
- DIY Projects
- ASL Gift Shop
- Sight Words
- And more...Everything is ASL!

More Sign Language!

bit.ly/MoreASL



## CLICK - PRINT - Teach

See our Amazon books!

https://amzn.to/3Gv2wqq



A note from the founder: Our ASL Resources promote a successful learning



experience that is both educational and fun. Whether you're using it for differentiation, extension activities or just for fun, become a member today and start saving hours of prep time. We have everything you need!

Happy Signing! Cynthia F. Long, Founder SignBabySign, LLC ASLTeachingResources.com