Flag

Level: Pre-K, K, 1, 2 Category: Holiday I Activity Book Topics: Nationality, Holidays, Culture, July 4th, Flag Day Materials: coloring utensils, star stickers, large cloth, paint

Color and add fifty stars by drawing them or use stickers.

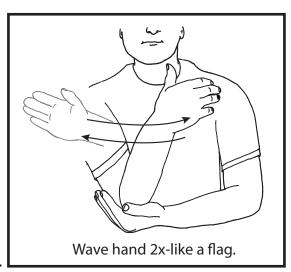
Craft: Make a giant flag with all the children's handprints for the stars. On the lines, let them write their name.


Game: Have a parade with children waving their flag. Play patriotic music.

Idea: Teach children about the flag and its history. Eat red, white, and blue food.

Example

Flag		
Name Color and add fifty stars by d	Date waving them or use stickers.	
	www.SignBabySign.org®	

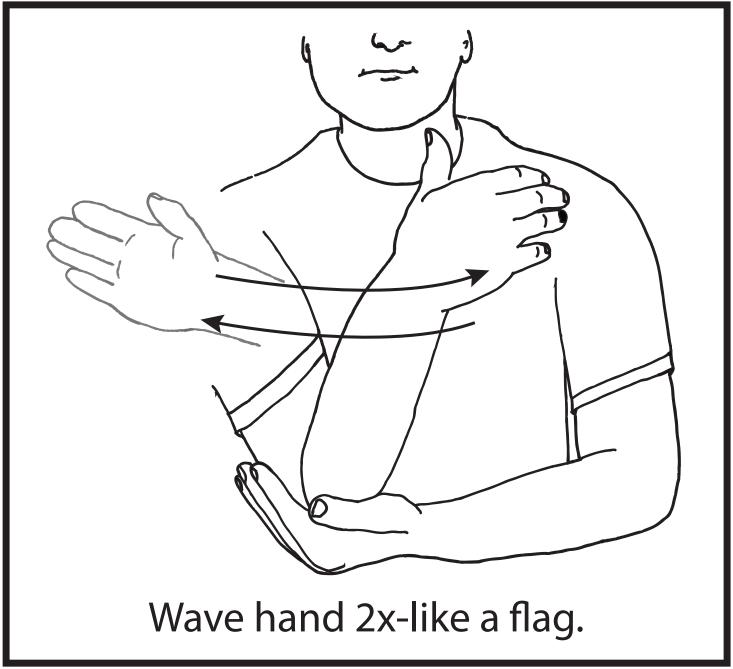




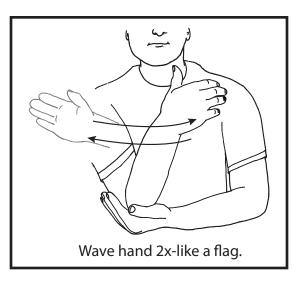


www.SignBabySign.org®


Flag



Flag Name Date



Color and add fifty stars by drawing them or use stickers.



www.SignBabySign.org®


Flag

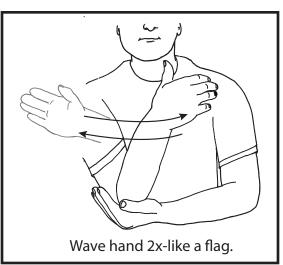
Color and add fifty stars by drawing them or use stickers.

Craft: Make a giant flag with all the children's handprints for the stars. On the lines, let them write their name.

Game: Have a parade with children waving their flag. Play patriotic music.

Idea: Teach children about the flag and its history. Eat red, white, and blue food.





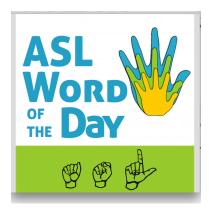
Other ASL products: (American Sign Language)

- ✓ Free "Word of the Week"
- ✓ Free Activity sheets
- ✓ Teacher ASL Lesson Plans
- \checkmark Free online Dictionary
- ✓ Free Hospital resources
- ✓ Flash Cards-printable
- ✓ Dice Games-printable
- ✓ ASL Book Series
- ✓ Memberships

Subscribe @

- www.YouTube.com/SignBabySign
- www.Twitter.com/SignBabySign2me
- www.Pinterest.com/SignBabySign
- www.Vimeo.com/SignBabySign
- www.FaceBook/SignBabySign
- iTunes Podcast: ASL Word of the Day

- ✓ Bookmarks: ABC, 1-10
- \checkmark Embroidered Hand Towels
- ✓ Family Car Decals
- ✓ "I Love You" Iron-on Patches
- ✓ Printable: T-shirts, Crafts, Cards
- ✓ Everything is ASL!



A note from the author:

I love sign language! I believe in the many benefits it has to offer. You must too since you bought this book. Let's get started one word at a time. This book series is designed with the tools you need for a successful learning experience that is both educational and fun.



I'd love to hear from you. We want to highlight your child any chance we can. Send us feedback (on our contact page), ideas, and upload a photo or video of your child/class learning new signs @ http://www.signbabysign.org/contact-us.php

Cynthia F Long, Founder