Level: Pre-K, K

**Category:** Clothes Activity Book

**Topics:** Seasons, Clothing

Materials: coloring utensils, coat hanger, glue,

construction paper, magazines


Color the picture and match the coats to the person.

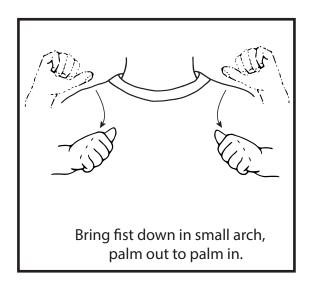
Craft: Decorate a coat hanger.

Game: Cut out photos of coats and people for the children to match up. Then turn over pictures to play mix-and-match memory game.

Idea: Have the children wear their favorite coat for show-n-tell.

#### Example

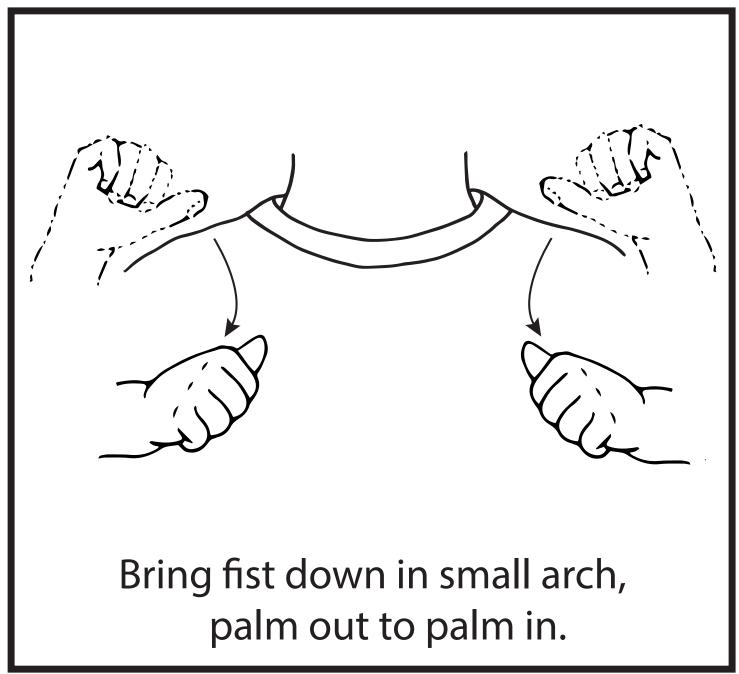




Click image for video.





www.SignBabySign.org®



Name Date

Color the picture and match the coats to the person.



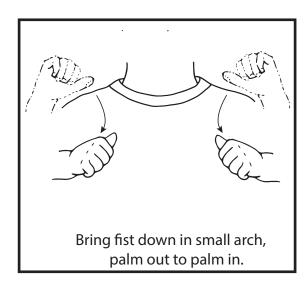


Color the picture and match the coats to the person.

Craft: Decorate a coat hanger.

Game: Cut out photos of coats and people for the children to match up. Then turn over pictures to play mix-and-match memory game.

Idea: Have the children wear their favorite coat for show-n-tell.





### Other ASL products: (American Sign Language)

- ✓ Free "Word of the Week"
- ✓ Free Activity sheets
- ✓ Teacher ASL Lesson Plans
- ✓ Free online Dictionary
- ✓ Free Hospital resources
- ✓ Flash Cards-printable
- ✓ Dice Games-printable
- ✓ ASL Book Series
- ✓ Memberships

- ✓ Bookmarks: ABC, 1-10
- ✓ Embroidered Hand Towels
- ✓ Family Car Decals
- ✓ "I Love You" Iron-on Patches
- ✓ Printable: T-shirts, Crafts, Cards
- ✓ Everything is ASL!

#### Subscribe @

- www.YouTube.com/SignBabySign
- www.Twitter.com/SignBabySign2me
- www.Pinterest.com/SignBabySign
- www.Vimeo.com/SignBabySign
- www.FaceBook/SignBabySign
- iTunes Podcast: ASL Word of the Day



#### A note from the author:

I love sign language! I believe in the many benefits it has to offer. You must too since you bought this book. Let's get started one word at a time. This book series is designed with the tools you need for a successful learning experience that is both educational and fun.



Cynthia F Long, Founder

I'd love to hear from you. We want to highlight your child any chance we can. Send us feedback (on our contact page), ideas, and upload a photo or video of your child/class learning new signs @

http://www.signbabysign.org/contact-us.php