
Level: Pre-K, K Category: Infant Activity Book Topics: Bottle, Size Comparison Materials: coloring utensils, baby bottle, paint, construction paper, glue, pipe cleaner

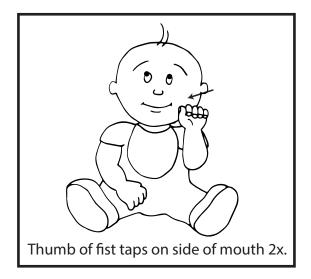
Which bottle is short and which is tall? Color and trace the letters: T=tall S=short

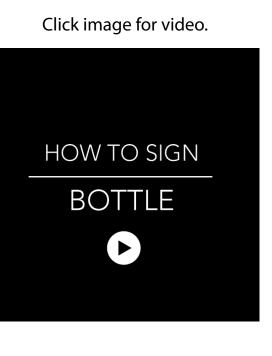
Craft: Lady bug water bottle. Paint or wrap a bottle in red. Precut wings and a head then glue on the bottle. Add black dots. Use a pipe cleaner for legs and antennae.

Game: Have children line up these items from short to tall: people, toys, crayons, books, cups, etc.

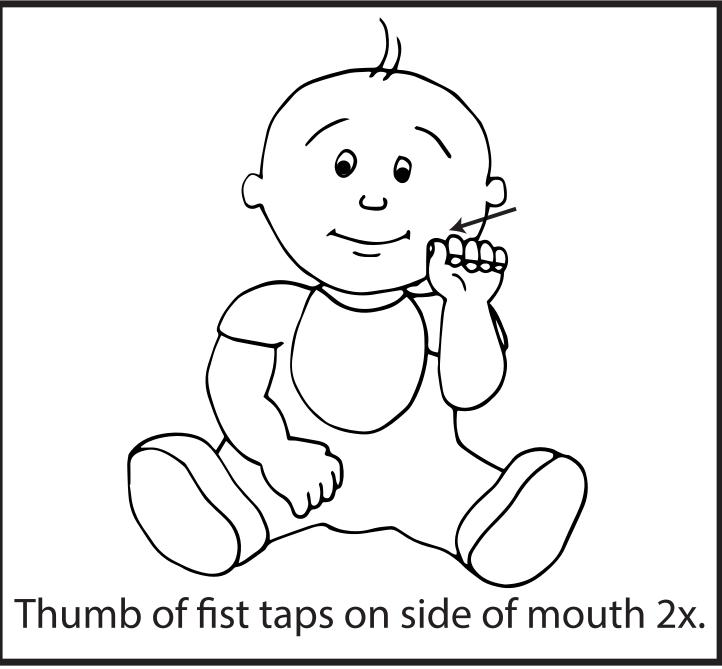
Idea: Use baby bottles to collect money for needy children.








www.SignBabySign.org®

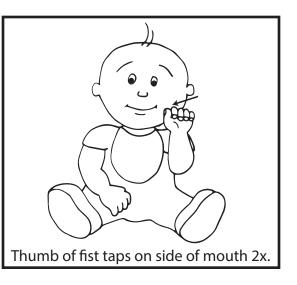



Name

Date

Color and trace the letters: T=tall S=short





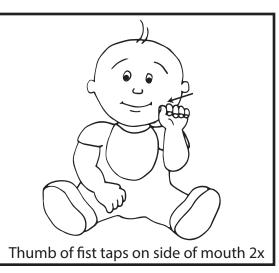


www.SignBabySign.org®

Craft: Lady bug water bottle. Paint or wrap a bottle in red. Precut wings and a head then glue on the bottle. Add black dots. Use a pipe cleaner for legs and antennae.

Game: Have children line up these items from short to tall: people, toys, crayons, books, cups, etc.

Idea: Use baby bottles to collect money for needy children.



Which bottle is short and which is tall? Color and trace the letters: T=tall S=short



www.signbabysign.org®

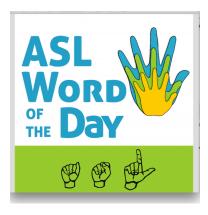
#### Other ASL products: (American Sign Language)

- ✓ Free "Word of the Week"
- ✓ Free Activity sheets
- ✓ Teacher ASL Lesson Plans
- $\checkmark$  Free online Dictionary
- ✓ Free Hospital resources
- ✓ Flash Cards-printable
- ✓ Dice Games-printable
- ✓ ASL Book Series
- ✓ Memberships

#### Subscribe @

- www.YouTube.com/SignBabySign
- www.Twitter.com/SignBabySign2me
- www.Pinterest.com/SignBabySign
- www.Vimeo.com/SignBabySign
- www.FaceBook/SignBabySign
- iTunes Podcast: ASL Word of the Day

- ✓ Bookmarks: ABC, 1-10
- $\checkmark$  Embroidered Hand Towels
- ✓ Family Car Decals
- ✓ "I Love You" Iron-on Patches
- ✓ Printable: T-shirts, Crafts, Cards
- ✓ Everything is ASL!



A note from the author:

I love sign language! I believe in the many benefits it has to offer. You must too since you bought this book. Let's get started one word at a time. This book series is designed with the tools you need for a successful learning experience that is both educational and fun.



I'd love to hear from you. We want to highlight your child any chance we can. Send us feedback (on our contact page), ideas, and upload a photo or video of your child/class learning new signs @ http://www.signbabysign.org/contact-us.php

Cynthia F Long, Founder