Birthday


Level: Pre-K, K Category: Holiday 2 Activity Book Topics: Celebration, Traditions Materials: Coloring utensils, glue, string, balloons

Decorate the birthday balloons and cakes. Trace the lines then glue on string. Circle the 2 matching balloons.

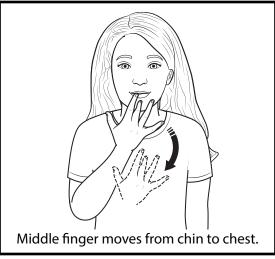
Craft: Use "snake" balloons to make pet snakes. Decorate.

Game: Keep It Up! Have balloons for them to try and keep off of the ground until the music stops, then start again.

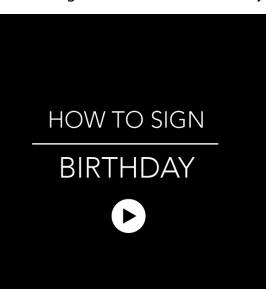
Idea: Watch how balloons are made on YouTube.



Example



ASLTeachingResources.com/Dictionary



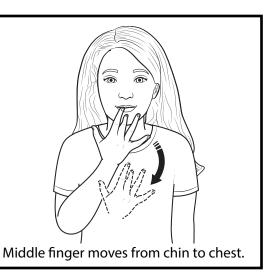
Birthday

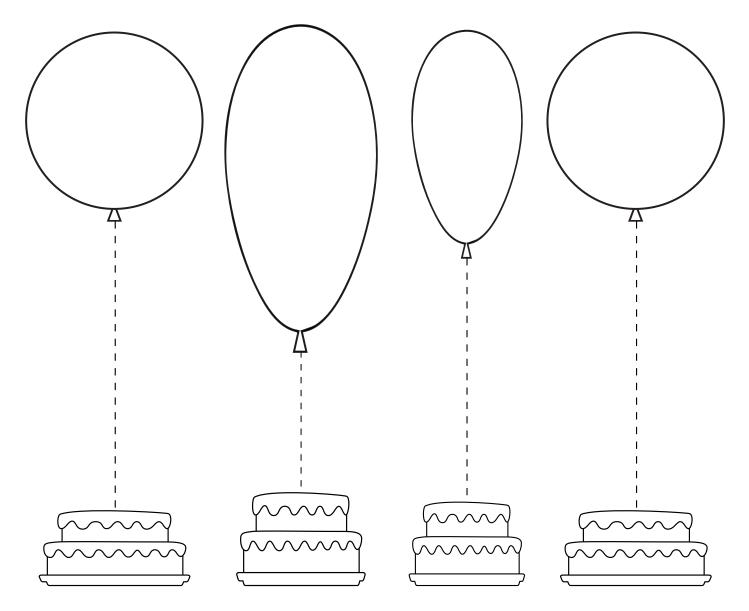
Decorate the birthday balloons and cakes. Trace the lines then glue on string. Circle the 2 matching balloons.

Craft: Use "snake" balloons to make pet snakes. Decorate.

Game: Have balloons for them to keep in the air until the music stops, then start again.

Idea: Watch how balloons are made on YouTube.





Child's Name

Date word was signed

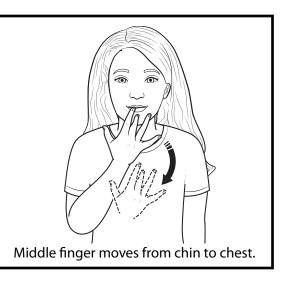
 $\ensuremath{\mathbb{C}}$ SignBabySign®LLC All rights reserved. ASLTeachingResources.com

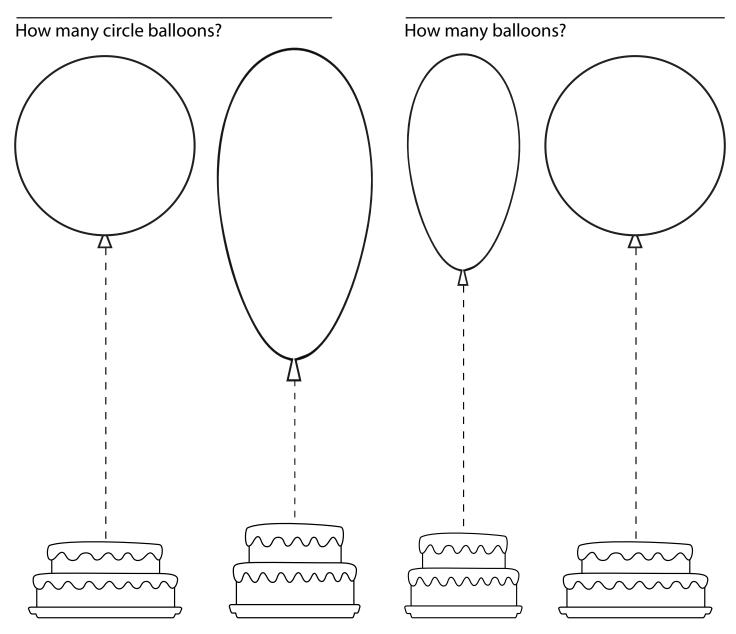
Birthday cumpleaños

Date

Directions: Color and trace the lines.

Name





© SignBabySign®LLC All rights reserved. ASLTeachingResources.com

Name

Date

lam

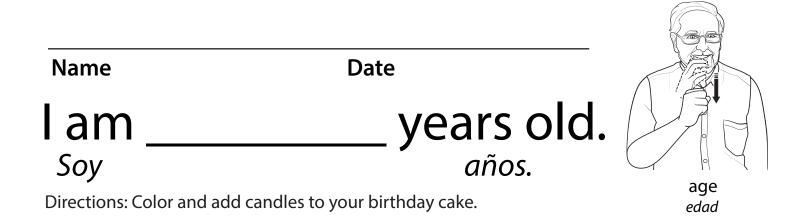
years old.

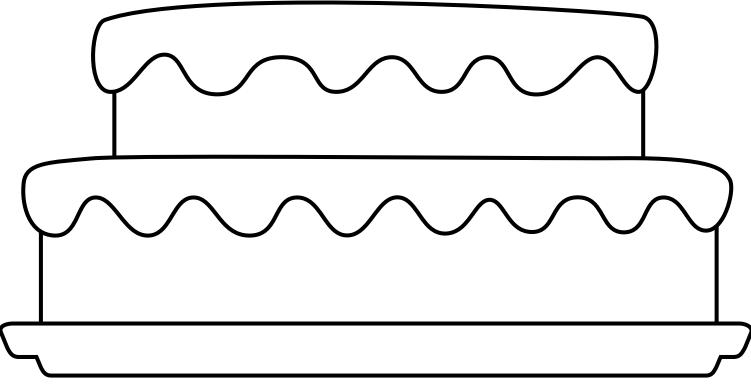


edad

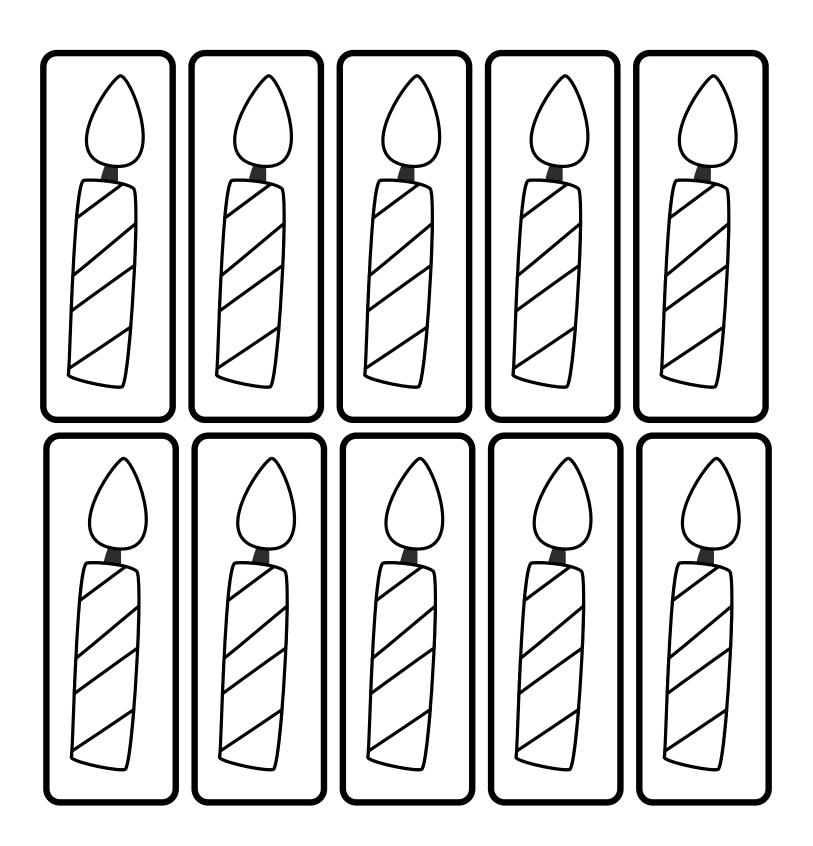
Directions: Color and add candles to your birthday cake.


© SignBabySign®LLC All rights reserved. ASLTeachingResources.com





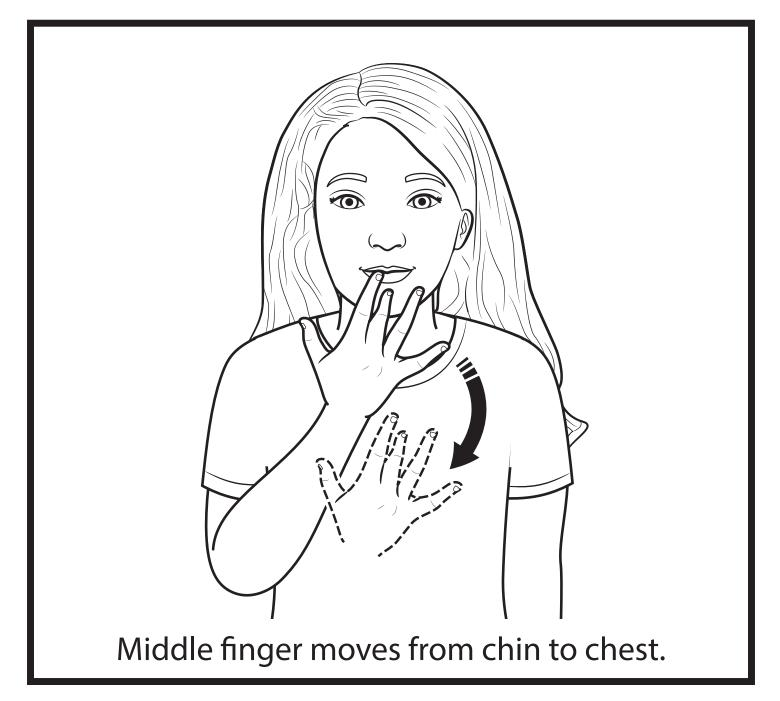
Directions: Have the children add the candles, the number, and the sign on the cake worksheet.





© SignBabySign®LLC All rights reserved. ASLTeachingResources.com

birthday cumpleaños





SPECIAL EDUCATION CLASSROOM





JOIN the ASLTR Community

• Stay up to date with ASL support

Get FREE resources and coupons

CLICK HERE

https://bit.ly/asl-update

Let us make your worksheets! Pick a plan and start accessing ASL Resources

About the Author

Cynthia Long is a Nationally Certified Interpreter and the founder of Sign Baby Sign LLC. She has extensive experience homeschooling and interpreting in the classroom for primary, secondary, and post-secondary levels and she is dedicated to providing ASL teaching resources to schools and families across the U.S. All of the ASL resources on <u>ASLTeachingResources.com</u> are developed from years of experience in educational systems as a Nationally Certified ASL Interpreter.



By purchasing, you agree to the terms of use:

You may

- For personal use
- Make copies for your classroom, children, or personal use
- Purchase multiple licenses or additional products to share
- Become a member to get more ASL resources

You may not

- Post this item on a personal or district website (contact us for permission)
- Modify any part to offer to others for free or paid
- Copy or give to other teachers or colleagues

Feedback

Remember to leave feedback on your purchases to help others know the quality of this product.

Membership saves you money.



https://bit.ly/aslinfo



Member Benefits:

For Individuals & Schools

- Core-Content Worksheets
- Lesson Plan Books
- Flash Cards & Label Cards
- Wall Charts
- Dice & Other Games
- ASL Word of the Day Podcast
- Sign Club Series

- Online Video Dictionary
- Online ASL Courses
- Professional Development
- DIY Projects
- ASL Gift Shop
- Sight Words
- And more...Everything is ASL!



More Sign Language! bit.ly/MoreASL

CLICK - PRINT - Teach

See our Amazon books!

https://amzn.to/3Gv2wgg

amazon

A note from the founder: Our ASL Resources promote a successful learning



experience that is both educational and fun. Whether you're using it for differentiation, extension activities or just for fun, become a member today and start saving hours of prep time. We have everything you need!

Happy Signing! Cynthia F. Long, Founder SignBabySign, LLC ASLTeachingResources.com

