Level: Pre-K, K

Category: Food Activity Book **Topics** Food, Apple, Ordinal

Materials: Paper plates, red pom-poms, book


Color your favorite apple's color and draw a line to the right numerical order.

Craft: Make an apple tree with a paper plate.

Game: Draw a big tree on the ground. Give children red pom-poms to toss on the tree. Add numbers to earn points.

Idea: Read Johnny Apple Seed.

Example

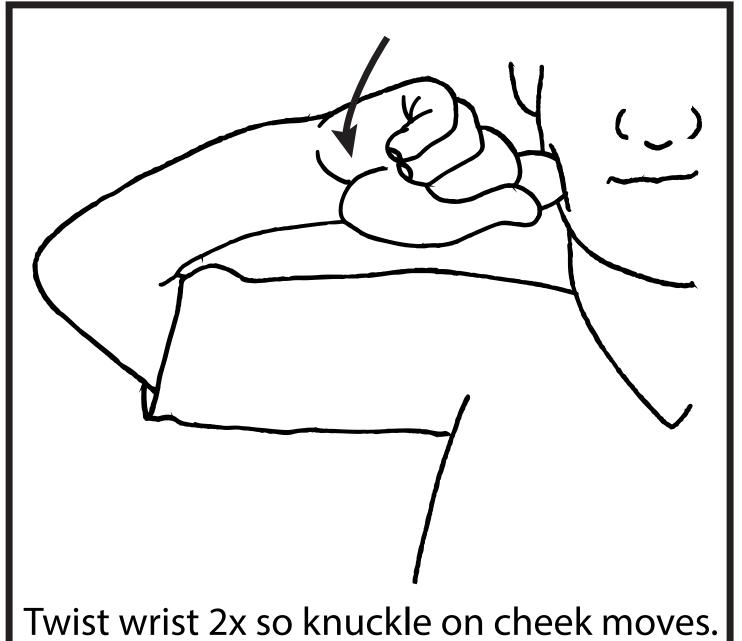


Click image for video.

Twist wrist 2x so knuckle on cheek moves.

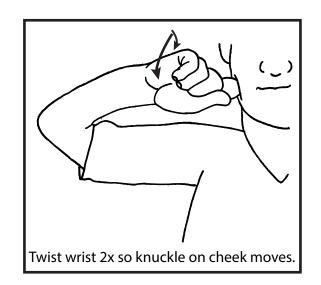


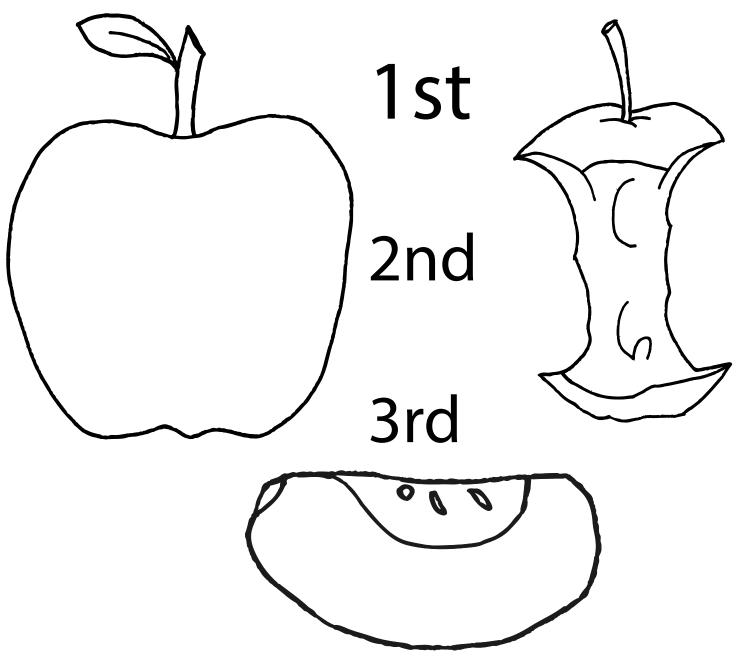
www.SignBabySign.org®



Name Date

Color your favorite apple's color and draw a line to the right numerical order.



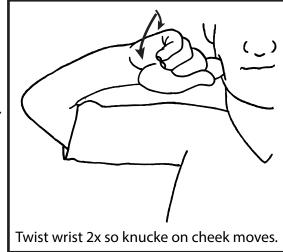


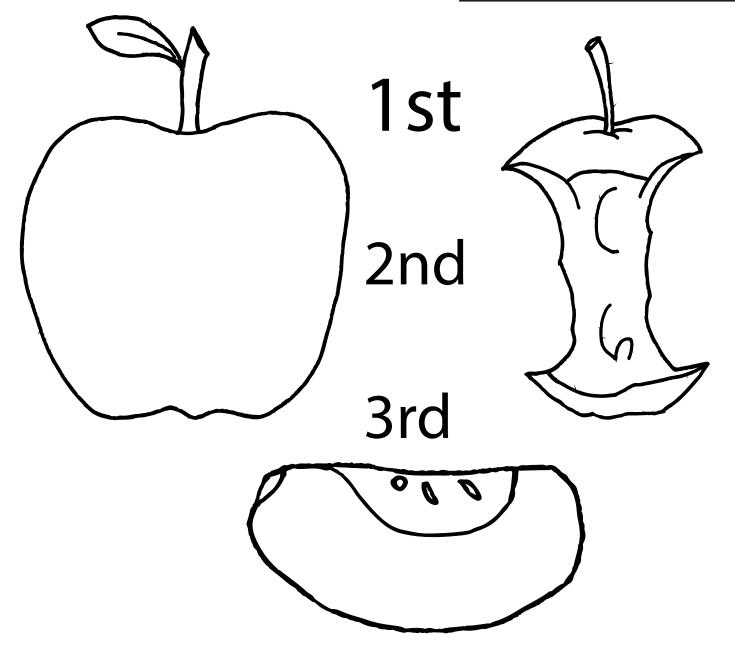
Color your favorite apple's color and draw a line to the right order.

Craft: Make an apple tree with a paper plate.

Game: Draw a big tree on the ground. Give children red pompoms to toss on the tree. Add numbers to earn points.

Idea: Read Johnny Apple Seed.





Other ASL products: (American Sign Language)

- ✓ Free "Word of the Week"
- ✓ Free Activity sheets
- ✓ Teacher ASL Lesson Plans
- ✓ Free online Dictionary
- ✓ Free Hospital resources
- ✓ Flash Cards-printable
- ✓ Dice Games-printable
- ✓ ASL Book Series
- ✓ Memberships

- ✓ Bookmarks: ABC, 1-10
- ✓ Embroidered Hand Towels
- ✓ Family Car Decals
- ✓ "I Love You" Iron-on Patches
- ✓ Printable: T-shirts, Crafts, Cards
- ✓ Everything is ASL!

Subscribe @

- www.YouTube.com/SignBabySign
- www.Twitter.com/SignBabySign2me
- www.Pinterest.com/SignBabySign
- www.Vimeo.com/SignBabySign
- www.FaceBook/SignBabySign
- iTunes Podcast: ASL Word of the Day



A note from the author:

I love sign language! I believe in the many benefits it has to offer. You must too since you bought this book. Let's get started one word at a time. This book series is designed with the tools you need for a successful learning experience that is both educational and fun.



Cynthia F Long, Founder

I'd love to hear from you. We want to highlight your child any chance we can. Send us feedback (on our contact page), ideas, and upload a photo or video of your child/class learning new signs @

http://www.signbabysign.org/contact-us.php