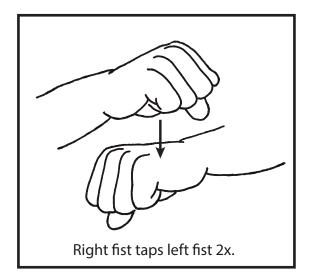
Level: K, 1, 2

Category: Outdoors Activity Book

Topics: English, Outdoors

Materials: Rocks




Color the different meanings of rock. Then draw your favorite in the blank square. Say or write sentences for each meaning.

Craft: Make a rock paper weight.

Game: Stack rocks as high as you can until they fall.

Idea: Hunt for rocks. Group by shapes, colors, or sizes.

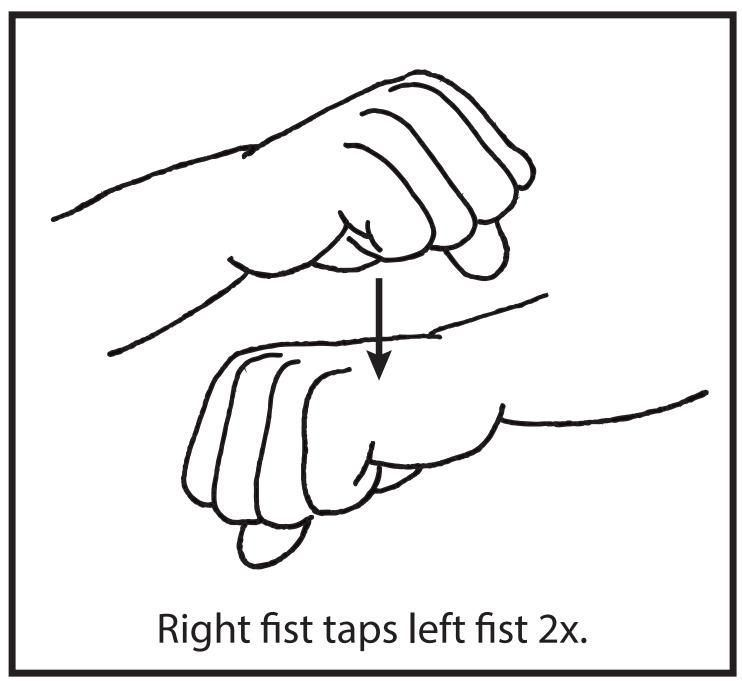
Example



Click image for video.

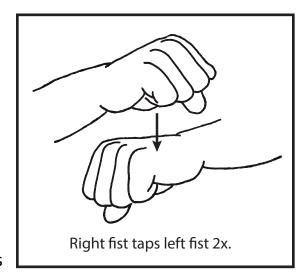


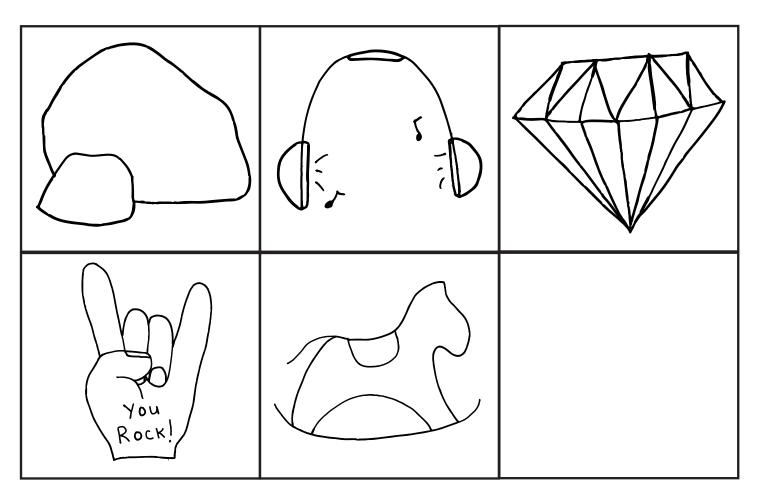
www.SignBabySign.org®



Name Date

Color the different meanings of rock. Then draw your favorite in the blank square. Say or write sentences for each meaning.





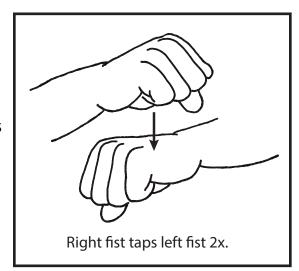
My favorite kind of rock.

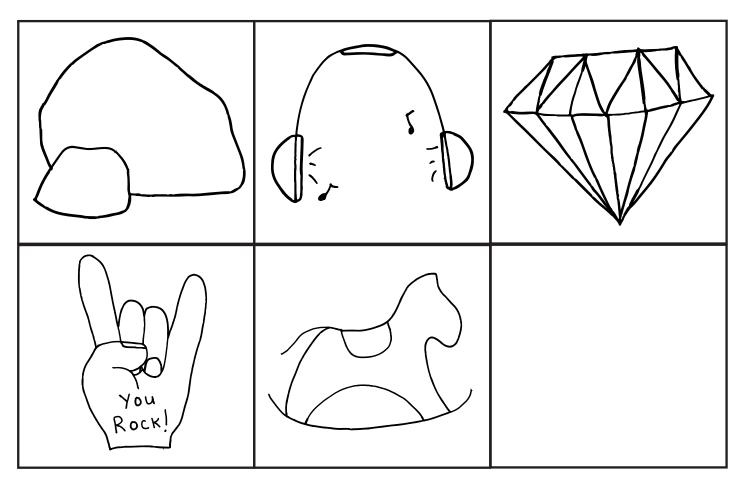
Color the different meanings of rock. Then draw your favorite in the blank square. Say or write sentences for each meaning.

Craft: Make a rock paper weight.

Game: Stack rocks as high as you can until they fall.

Idea: Hunt for rocks. Group by shapes, colors, or sizes.





My favorite kind of rock.

Other ASL products: (American Sign Language)

- ✓ Free "Word of the Week"
- ✓ Free Activity sheets
- ✓ Teacher ASL Lesson Plans
- ✓ Free online Dictionary
- ✓ Free Hospital resources
- ✓ Flash Cards-printable
- ✓ Dice Games-printable
- ✓ ASL Book Series
- ✓ Memberships

- ✓ Bookmarks: ABC, 1-10
- ✓ Embroidered Hand Towels
- ✓ Family Car Decals
- ✓ "I Love You" Iron-on Patches
- ✓ Printable: T-shirts, Crafts, Cards
- ✓ Everything is ASL!

Subscribe @

- www.YouTube.com/SignBabySign
- www.Twitter.com/SignBabySign2me
- www.Pinterest.com/SignBabySign
- www.Vimeo.com/SignBabySign
- www.FaceBook/SignBabySign
- iTunes Podcast: ASL Word of the Day



A note from the author:

I love sign language! I believe in the many benefits it has to offer. You must too since you bought this book. Let's get started one word at a time. This book series is designed with the tools you need for a successful learning experience that is both educational and fun.



Cynthia F Long, Founder

I'd love to hear from you. We want to highlight your child any chance we can. Send us feedback (on our contact page), ideas, and upload a photo or video of your child/class learning new signs @

http://www.signbabysign.org/contact-us.php