Level: Pre-K, K

Category: Bathroom Activity Book

Topics: Hygiene, Health

Materials: coloring utensils, paper clip, felt, scissors,

jelly beans

Color. Practice flushing (insert a paper clip in handle), and closing the lid (cut out and tape on the extra lid).

Craft: Make felt poop and potty-chair (use in training).

Game: Toss jelly beans into a pretend toilet to reinforce that poop goes in the toilet.

Idea: Read stories about potty training or use craft for potty training each time your child poops in the toilet, move the felt poop into the toilet.

Pull thumb out of left fist.

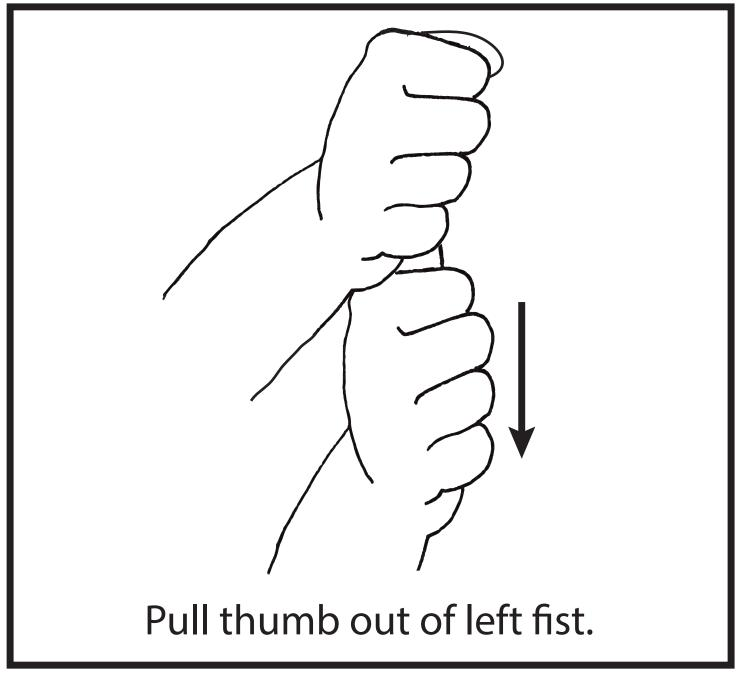
Example



Click image for video.

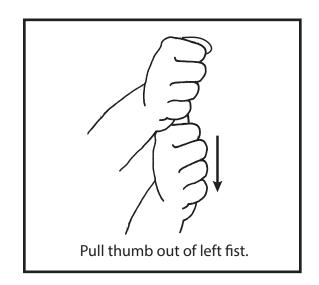



www.SignBabySign.org®



Name Date

Color. Practice flushing (insert a paper clip in handle), and closing the lid (cut out and tape on the extra lid).



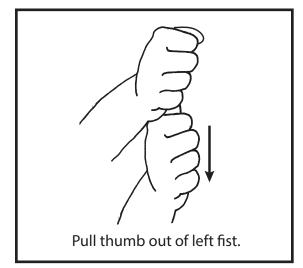


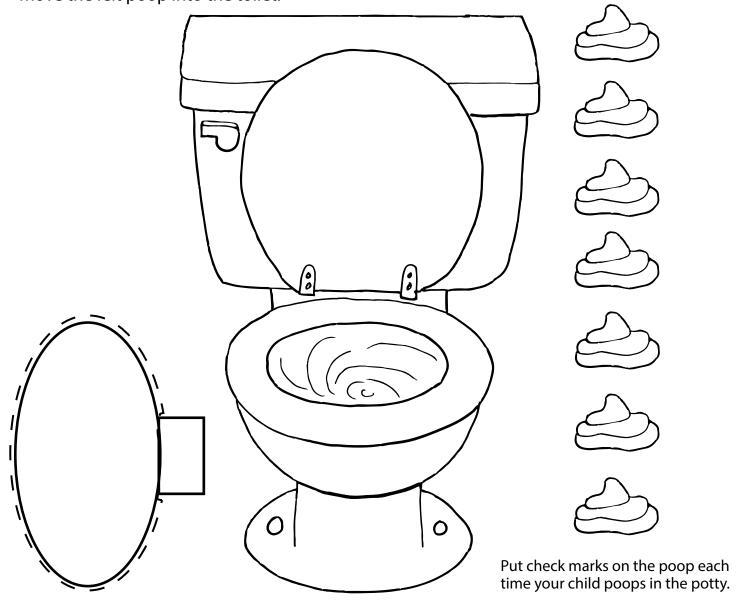
Color. Practice flushing (insert a paper clip in handle), and closing the lid (cut out and tape on the extra lid).

Craft: Make felt poop and potty-chair (use in training).

Game: Toss jelly beans into a pretend toilet to reinforce that poop goes in the toilet.

Idea: Read stories about potty training or use craft for potty training each time your child poops in the toilet, move the felt poop into the toilet.





Other ASL products: (American Sign Language)

- ✓ Free "Word of the Week"
- ✓ Free Activity sheets
- ✓ Teacher ASL Lesson Plans
- ✓ Free online Dictionary
- ✓ Free Hospital resources
- ✓ Flash Cards-printable
- ✓ Dice Games-printable
- ✓ ASL Book Series
- ✓ Memberships

- ✓ Bookmarks: ABC, 1-10
- ✓ Embroidered Hand Towels
- ✓ Family Car Decals
- ✓ "I Love You" Iron-on Patches
- ✓ Printable: T-shirts, Crafts, Cards
- ✓ Everything is ASL!

Subscribe @

- www.YouTube.com/SignBabySign
- www.Twitter.com/SignBabySign2me
- www.Pinterest.com/SignBabySign
- www.Vimeo.com/SignBabySign
- www.FaceBook/SignBabySign
- iTunes Podcast: ASL Word of the Day



A note from the author:

I love sign language! I believe in the many benefits it has to offer. You must too since you bought this book. Let's get started one word at a time. This book series is designed with the tools you need for a successful learning experience that is both educational and fun.



Cynthia F Long, Founder

I'd love to hear from you. We want to highlight your child any chance we can. Send us feedback (on our contact page), ideas, and upload a photo or video of your child/class learning new signs @

http://www.signbabysign.org/contact-us.php