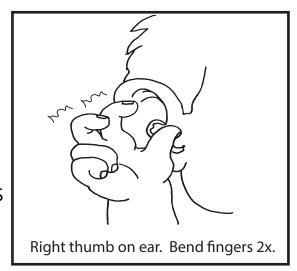
Level: Pre-K, K

Category: Manners Activity Book

Topics: Hearing, Manners

Materials: coloring utensils, construction paper, stringS



Color the picture.


Craft: Create ears to wear out of construction paper and string.

Game: Listen to the directions to finish the picture. (You can have kids draw or cut out shapes to glue on.)

- 1) Draw ears (or use pom-poms) "on" the aliens.
- 2) Add circles (or google eyes) "inside" their eyes.
- 3) Draw a spaceship or a sun "above" an alien's head.
- 4) Glue on or draw dirt "under" their feet.

Idea: Teach about ears and their purpose (cat, rabbit, etc.).

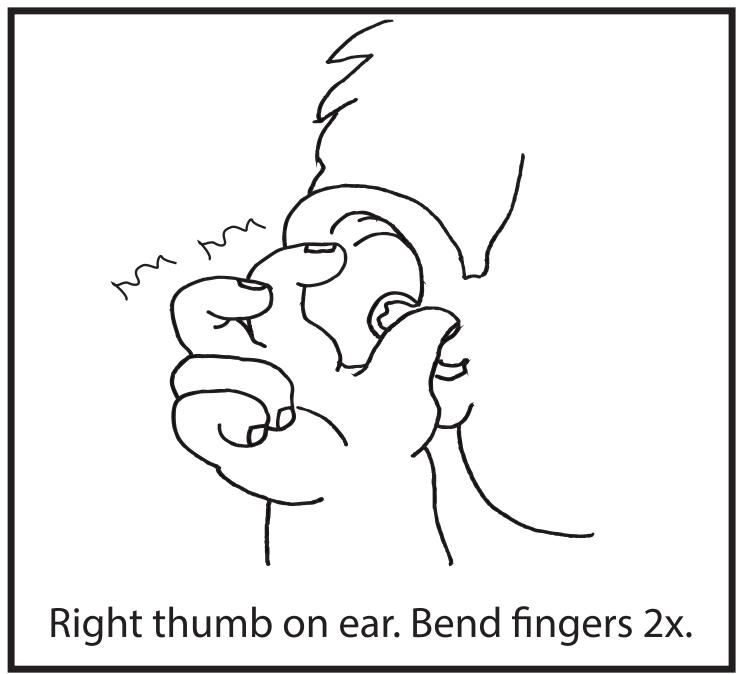
Example



Click image for video.

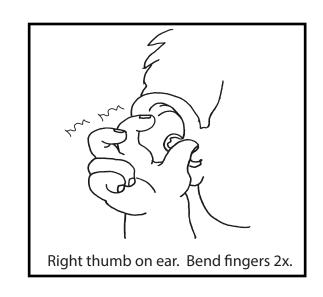



www.SignBabySign.org®




Name Date

Color the picture.





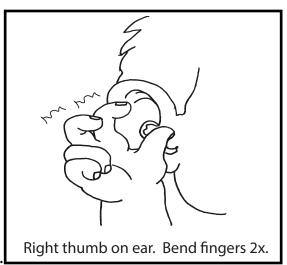



Craft: Create ears to wear.


Game: Listen to the directions to finish the picture. (You can have kids draw or cut out shapes to glue on.)

- 1) Draw ears (or use pom-poms) "on" the aliens.
- 2) Add circles (or google eyes) "inside" their eyes.
- 3) Draw a spaceship or a sun "above" an alien's head.
- 4) Glue on or draw dirt "under" their feet.

Idea: Teach about ears and their purpose (cat, rabbit, etc.).







Other ASL products: (American Sign Language)

- ✓ Free "Word of the Week"
- ✓ Free Activity sheets
- ✓ Teacher ASL Lesson Plans
- ✓ Free online Dictionary
- ✓ Free Hospital resources
- ✓ Flash Cards-printable
- ✓ Dice Games-printable
- ✓ ASL Book Series
- ✓ Memberships

- ✓ Bookmarks: ABC, 1-10
- ✓ Embroidered Hand Towels
- ✓ Family Car Decals
- ✓ "I Love You" Iron-on Patches
- ✓ Printable: T-shirts, Crafts, Cards
- ✓ Everything is ASL!

Subscribe @

- www.YouTube.com/SignBabySign
- www.Twitter.com/SignBabySign2me
- www.Pinterest.com/SignBabySign
- www.Vimeo.com/SignBabySign
- www.FaceBook/SignBabySign
- iTunes Podcast: ASL Word of the Day



A note from the author:

I love sign language! I believe in the many benefits it has to offer. You must too since you bought this book. Let's get started one word at a time. This book series is designed with the tools you need for a successful learning experience that is both educational and fun.



Cynthia F Long, Founder

I'd love to hear from you. We want to highlight your child any chance we can. Send us feedback (on our contact page), ideas, and upload a photo or video of your child/class learning new signs @

http://www.signbabysign.org/contact-us.php